

Pre-Merger Shareholding Pattern

Shareholding Pattern under Regulation 31 of SEBI (Listing Obligations and Disclosure Requirements) Regulations, 2015

1	Name of Listed Entity: Future Consumer Limited	
2	Scrip Code/Name of Scrip/Class of Security: BSE - 533400, NSE - FCONSUMER, Class of Security : Equity Shares	
3	Share Holding Pattern Filed under: Reg. 31(1)(a) /Reg.31(1)(b)/ Reg. 31(1)(c) .	
	a.	If under 31(1)(b) then indicate the report for Quarter ending : 29.08.2020
	b.	If under 31(1)(c) then indicate date of allotment/extinguishment : NA
4	Declaration: The Listed entity is required to submit the following declaration to the extent of submission of information:-	

	Particulars	Yes*	No*
1	Whether the Listed Entity has issued any partly paid up shares?		No
2	Whether the Listed Entity has issued any Convertible Securities or Warrants?	Yes	
3	Whether the Listed Entity has any shares against which depository receipts are issued?		No
4	Whether the Listed Entity has any shares in locked-in?	Yes	
5	Whether any shares held by promoters are pledge or otherwise encumbered?	Yes	
6	Whether the Listed Entity has any significant beneficial owner?	Yes	

NOTE: Post merger shareholding pattern is not applicable as the company will be merged with Future Enterprises Limited

* If the Listed Entity selects the option 'No' for the questions above, the columns for the partly paid up shares, Outstanding Convertible Securities/Warrants, depository receipts, locked-in shares, No of shares pledged or otherwise encumbered by promoters, as applicable, shall not be displayed at the time of dissemination on the Stock Exchange website. Also wherever there is 'No' declared by Listed Entity in above table the values will be considered as 'Zero' by default on submission of the format of holding of specified securities.

Note - The shareholding pattern is based on the BENPOS of the company as on August 28, 2020. The same is subject to change on account of invocation of pledges by the lenders between August 28, 2020 and the Record Date.

For Future Consumer Limited

Manoj Gagvani
Company Secretary & Head- Legal



Table I - Summary Statement holding of specified securities

Category	Category of shareholder	Number of shareholders	No. of fully paid up equity shares held	No. of Partly paid-up equity shares held	No. of shares underlying Depository Receipts	Total nos. shares held	Shareholding as a % of total no. of shares (calculated as per SCRR, 1957)	Number of Voting Rights held in each class of securities			No. of Shares Outstanding convertible securities (including Warrants)	Shareholding as a % assuming full conversion of convertible securities (as a percentage of diluted share capital)	Number of Locked in shares		Number of Shares pledged or otherwise encumbered		Number of equity shares held in dematerialised form	
								No of Voting Rights					Total as a % of (A+B+C)	No. (a)	As a % of total Shares held(b)	No. (a)		As a % of total Shares held(b)
								Class eg: X	Class eg: y	Total								
(I)	(II)	(III)	(IV)	(V)	(VI)	(VII) = (IV)+(V)+ (VI)	(VIII)As a % of (A+B+C2)	(IX)			(X)	(XI)= (VII)+(X) As a % of (A+B+C2)	(XII)	(XIII)	(XIV)			
(A)	Promoter & Promoter Group	14	763841964	0	0	763841964	39.76	763841964	0	763841964	39.76	15548645*	38.99	29476462	3.86	698851215	91.49	763841964
(B)	Public	283345	1143814923	0	0	1143814923	59.54	1143814923	0	1143814923	59.54	62110173**	60.33	0	0.00	0	0.00	1143664603
(C)	Non Promoter - Non Public	1	13452793	0	0	13452793	0.70	13452793	0	13452793	0.70	0	0.67	0	0.00	0	0.00	13452793
(C1)	Shares Underlying DRs	0	0	0	0	0	0.00	0	0	0	0.00	0	0.00	0	0.00	0	0.00	0
(C2)	Shares Held By Employee Trust	1	13452793	0	0	13452793	0.70	13452793	0	13452793	0.70	0	0.67	0	0.00	0	0.00	13452793
	Total	283360	1921109680	0	0	1921109680	100	1921109680	0	1921109680	100.00	77658818	100.00	29476462	1.53	698851215	36.38	1920959360

* 7000 Warrants of face value of Rs. 1,00,000/- each were allotted by the Company to Illusie Produkt Private Limited, a promoter group entity, which are convertible into 1,55,48,645 Equity Shares of Rs. 6/- each

** 6962 Compulsorily Convertible Debentures ("CCDs") of face value of Rs. 1,00,000/- each were allotted by the Company to Verlinvest SA., which are convertible into 1,54,64,238 Equity Shares of Rs. 6/- each with an option to convert the un-paid coupons, if any, on the CCDs, into equity shares of the Company.

21000 Compulsorily Convertible Debentures ("CCDs") of face value of Rs. 1,00,000/- each were allotted by the Company to International Finance Corporation., which are convertible into 4,66,45,935 Equity Shares of Rs. 6/- each with an option to convert the un-paid coupons, if any, on the CCDs, into equity shares of the Company.



Table II (I)(a)- Statement showing shareholding pattern of the Promoter and Promoter Group

Category	Category & Name of shareholders	Nos. of shareholders #	No. of fully paid up equity shares held	No. of Partly paid-up equity shares held	No. of shares underlying Depository Receipts	Total nos. shares held	Shareholding as a % of total no. of shares (calculated as per SCRR, 1957)	Number of Voting Rights held in each class of securities			No. of Shares Underlying Outstanding convertible securities (including Warrants)	Shareholding, as a % assuming full conversion of convertible securities (as a % of (VII)+(X))	Number of Locked in shares		Number of Shares pledged or otherwise encumbered		Number of equity shares held in dematerialised form	
								No of Voting Rights					Total as a % of (A+B+C)	No. (a)	As a % of total Shares held(b)	No. (a)		As a % of total Shares held(b)
								Class eg: X	Class eg: y	Total								
	(I)	(III)	(IV)	(V)	(VI)	(VII) = (IV)+(V)+(VI)	(VIII) As a % of (A+B+C2)	(IX)			(X)	(XI) = (VII)+(X) As a % of (A+B+C2)	(XII)	(XIII)		(XIV)		
1	Indian																	
(a)	Individuals / Hindu Undivided Family	3	166788	0	0	166788	0.01	166788	0	166788	0.01	0	0.01	0	0.00	0	0.00	166788
	Avni Kishorkumar Biyani (Relatives of Promoter)		99619	0	0	99619	0.01	99619	0	99619	0.01	0	0.00	0	0.00	0	0.00	99619
	Ashni Kishore Biyani (Relatives of Promoter)		67169	0	0	67169	0.00	67169	0	67169	0.00	0	0.00	0	0.00	0	0.00	67169
	Kishore Biyani (Promoter) \$		0	0	0	0	0.00	0	0	0	0.00	0	0.00	0	0.00	0	0.00	0
(b)	Central Government / State Government(s)	0	0	0	0	0	0.00	0	0	0	0.00	0	0.00	0	0.00	0	0.00	0
(c)	Financial Institutions / Banks	0	0	0	0	0	0.00	0	0	0	0.00	0	0.00	0	0.00	0	0.00	0
(d)	Any Other (Specify)	11	763675176	0	0	763675176	39.75	763675176	0	763675176	39.75	15548645	38.99	29476462	3.86	698851215	91.51	763675176
	Bodies Corporate		763675176	0	0	763675176	39.75	763675176	0	763675176	39.75	15548645	38.99	29476462	3.86	698851215	91.51	763675176
	Future Enterprises Limited (formerly Future Retail Limited)		100	0	0	100	0.00	100	0	100	0.00	0	0.00	0	0.00	0	0.00	100
	Future Capital Investment Private Limited		719871112	0	0	719871112	37.47	719871112	0	719871112	37.47	0	36.02	0	0.00	694409313	96.46	719871112
	Central Departmental Stores Pvt Ltd		100	0	0	100	0.00	100	0	100	0.00	0	0.00	0	0.00	0	0.00	100
	Ryka Commercial Ventures Private Limited		100	0	0	100	0.00	100	0	100	0.00	0	0.00	0	0.00	0	0.00	100
	Srishti Mall Management Company Private Limited		29476462	0	0	29476462	1.53	29476462	0	29476462	1.53	0	1.47	29476462	100.00	0	0.00	29476462
	Future Corporate Resources Private Limited (formerly Suhani Trading and Investment Consultants Private Limited)		14327302	0	0	14327302	0.75	14327302	0	14327302	0.75	0	0.72	0	0.00	4441902	31.00	14327302
	Illusie Produkt Private Limited \$		0	0	0	0	0.00	0	0	0	0.00	15548645	0.78	0	0.00	0	0.00	0
	Trusts		0	0	0	0	0.00	0	0	0	0.00	0	0.00	0	0.00	0	0.00	0
	Consumer Goods Trust \$		0	0	0	0	0.00	0	0	0	0.00	0	0.00	0	0.00	0	0.00	0
	Retail Trust \$		0	0	0	0	0.00	0	0	0	0.00	0	0.00	0	0.00	0	0.00	0
	Infra Trust \$		0	0	0	0	0.00	0	0	0	0.00	0	0.00	0	0.00	0	0.00	0
	Lifestyle Trust \$		0	0	0	0	0.00	0	0	0	0.00	0	0.00	0	0.00	0	0.00	0
	Sub Total (A)(1)	14	763841964	0	0	763841964	39.76	763841964	0	763841964	39.76	15548645	38.99	29476462	3.86	698851215	91.49	763841964
2	Foreign																	
(a)	Individuals (Non-Resident Individuals / Foreign Individuals)	0	0	0	0	0	0.00	0	0	0	0.00	0	0.00	0	0.00	0	0.00	0
(b)	Government	0	0	0	0	0	0.00	0	0	0	0.00	0	0.00	0	0.00	0	0.00	0
(c)	Institutions	0	0	0	0	0	0.00	0	0	0	0.00	0	0.00	0	0.00	0	0.00	0
(d)	Foreign Portfolio Investor	0	0	0	0	0	0.00	0	0	0	0.00	0	0.00	0	0.00	0	0.00	0
(e)	Any Other (Specify)	0	0	0	0	0	0.00	0	0	0	0.00	0	0.00	0	0.00	0	0.00	0
	Sub Total (A)(2)	0	0	0	0	0	0.00	0	0	0	0.00	0	0.00	0	0.00	0	0.00	0
	Total Shareholding Of Promoter And Promoter Group (A)= (A)(1)+(A)(2)	14	763841964	0	0	763841964	39.76	763841964	0	763841964	39.76	15548645	38.99	29476462	3.86	698851215	91.49	763841964

Details of Shares which remain unclaimed may be given here along with details such as number of shareholders, outstanding shares held in demat/unclaimed suspense account, voting rights which are frozen etc. : NOT APPLICABLE

Note:

(1) PAN would not be displayed on website of Stock Exchange(s)

(2) The term 'Encumbrance' has the same meaning as assigned under regulation 28(3) of SEBI (Substantial Acquisition of Shares and Takeovers) Regulations, 2011.

\$ As per disclosures under the SEBI (Substantial Acquisition of Shares and Takeovers) Regulations, 2011, furnished by the Promoters / PACs.

Note 1 - The number of shareholders under the category 'Promoter / Promoter Group' as mentioned herein i.e. 14 shareholders, is different from the number of shareholders reflected under the said category in the beneficiary position received from the R & T Agent i.e. 19 shareholders, since

(1) the shareholders under 'Promoter and Promoter Group' having multiple folios have been clubbed in this Report (11 folios have been reduced on account of clubbing).

(2) Illusie Produkt Private Limited, Consumer Goods Trust, Retail Trust, Infra Trust, Lifestyle Trust and Mr. Kishore Biyani, not holding any equity shares, have been included.



Table III - Statement showing shareholding pattern of the Public shareholder																		
Category	Category & Name of shareholders	Nos. of shareholders	No. of fully paid up equity shares held	No. of Partly paid-up equity shares held	No. of shares underlying Depository Receipts	Total nos. shares held	Shareholding as a % of total no. of shares (calculated as per SCRR, 1957)	Number of Voting Rights held in each class of securities			No. of Shares Underlying Outstanding convertible securities (including Warrants)	Shareholding, as a % assuming full conversion of convertible securities (as a percentage of diluted share capital)	Number of Locked in shares		Number of Shares pledged or otherwise encumbered		Number of equity shares held in dematerialised form	
								No of Voting Rights					Total as a % of (A+B+C)	No. (a)	As a % of total Shares held(b)	No. (a)		As a % of total Shares held(b)
								Class eg: X	Class eg: y	Total								
	(I)	(III)	(IV)	(V)	(VI)	(VII) = (IV)+(V)+ (VI)	(VIII) As a % of (A+B+C2)	(IX)			(X)	(XI)= (VII)+(X) As a % of (A+B+C2)	(XII)	(XIII)		(XIV)		
1	Institutions																	
(a)	Mutual Fund	4	5017747	0	0	5017747	0.26	5017747	0	5017747	0.26	0	0.25	0	0.00	NA	NA	5017747
(b)	Venture Capital Funds	0	0	0	0	0	0.00	0	0	0	0.00	0	0.00	0	0.00	NA	NA	0
(c)	Alternate Investment Funds	1	400000	0	0	400000	0.02	400000	0	400000	0.02	0	0.02	0	0.00	NA	NA	400000
(d)	Foreign Venture Capital Investor	0	0	0	0	0	0.00	0	0	0	0.00	0	0.00	0	0.00	NA	NA	0
(e)	Foreign Portfolio Investor	23	186560918	0	0	186560918	9.71	186560918	0	186560918	9.71	15464238	10.11	0	0.00	NA	NA	186560918
	Verlinvest SA		140513969	0	0	140513969	7.31	140513969	0	140513969	7.31	15464238	7.80	0	0.00	NA	NA	140513969
(f)	Financial Institutions / Banks	2	450	0	0	450	0.00	450	0	450	0.00	0	0.00	0	0.00	NA	NA	450
(g)	Insurance Companies	8	510000	0	0	510000	0.03	510000	0	510000	0.03	0	0.03	0	0.00	NA	NA	510000
(h)	Provident Funds/ Pension Funds	0	0	0	0	0	0.00	0	0	0	0.00	0	0.00	0	0.00	NA	NA	0
(i)	Any Other (Specify)	0	0	0	0	0	0.00	0	0	0	0.00	0	0.00	0	0.00	NA	NA	0
	Sub Total (B)(1)	38	192489115	0	0	192489115	10.02	192489115	0	192489115	10.02	15464238	10.40	0	0.00	NA	NA	192489115
2	Central Government/ State Government(s)/ President of India																	
	India	0	0	0	0	0	0.00	0	0	0	0.00	0	0.00	0	0.00	NA	NA	0
	Sub Total (B)(2)	0	0	0	0	0	0.00	0	0	0	0.00	0	0.00	0	0.00	NA	NA	0
3	Non-Institutions																	
(a)	Individuals																	
	i. Individual shareholders holding nominal share capital up to Rs. 2 lakhs.	274278	306124634	0	0	306124634	15.93	306124634	0	306124634	15.93	0	15.32	0	0.00	NA	NA	306109314
	ii. Individual shareholders holding nominal share capital in excess of Rs. 2 lakhs.	1342	172106536	0	0	172106536	8.96	172106536	0	172106536	8.96	0	8.61	0	0.00	NA	NA	172006536
(b)	NBFCs registered with RBI	7	15639955	0	0	15639955	0.81	15639955	0	15639955	0.81	0	0.78	0	0.00	NA	NA	15639955
(c)	Employee Trusts	0	0	0	0	0	0.00	0	0	0	0.00	0	0.00	0	0.00	NA	NA	0



Table III - Statement showing shareholding pattern of the Public shareholder

Category	Category & Name of shareholders	Nos. of shareholders	No. of fully paid up equity shares held	No. of Partly paid-up equity shares held	No. of shares underlying Depository Receipts	Total nos. shares held	Shareholding as a % of total no. of shares (calculated as per SCRR, 1957)	Number of Voting Rights held in each class of securities			No. of Shares Underlying Outstanding convertible securities (including Warrants)	Shareholding, as a % assuming full conversion of convertible securities (as a percentage of diluted share capital)	Number of Locked in shares		Number of Shares pledged or otherwise encumbered		Number of equity shares held in dematerialised form	
								No of Voting Rights					Total as a % of (A+B+C)	No. (a)	As a % of total Shares held(b)	No. (a)		As a % of total Shares held(b)
								Class eg: X	Class eg: y	Total								
	(I)	(III)	(IV)	(V)	(VI)	(VII) = (IV)+(V)+ (VI)	(VIII) As a % of (A+B+C2)	(IX)			(X)	(XI)= (VII)+(X) As a % of (A+B+C2)	(XII)		(XIII)		(XIV)	
(d)	Overseas Depositories(holding DRs) (balancing figure)	0	0	0	0	0	0.00	0	0	0	0.00	0	0.00	0	0.00	NA	NA	0
(e)	Any Other (Specify)	7680	457454683	0	0	457454683	23.81	457454683	0	457454683	23.81	46645935	25.22	0	0.00	NA	NA	457419683
	Hindu Undivided Family	3215	12705335	0	0	12705335	0.66	12705335	0	12705335	0.66	0	0.64	0	0.00	NA	NA	12670335
	Non Resident Indians (Non Repatriable)	842	7144359	0	0	7144359	0.37	7144359	0	7144359	0.37	0	0.36	0	0.00	NA	NA	7144359
	Non Resident Indians (Repatriable)	2216	13426894	0	0	13426894	0.70	13426894	0	13426894	0.70	0	0.67	0	0.00	NA	NA	13426894
	Directors	10	2060672	0	0	2060672	0.11	2060672	0	2060672	0.11	0	0.10	0	0.00	NA	NA	2060672
	Clearing Member	439	34166825	0	0	34166825	1.78	34166825	0	34166825	1.78	0	1.71	0	0.00	NA	NA	34166825
	Trusts	4	7967	0	0	7967	0.00	7967	0	7967	0.00	0	0.00	0	0.00	NA	NA	7967
	Office Bearers	58	4403831	0	0	4403831	0.23	4403831	0	4403831	0.23	0	0.22	0	0.00	NA	NA	4403831
	Foreign Company	2	204587517	0	0	204587517	10.65	204587517	0	204587517	10.65	46645935	12.57	0	0.00	NA	NA	204587517
	Black River Food 2 Pte. Ltd		146283195	0	0	146283195	7.61	146283195	0	146283195	7.61	0	7.32	0	0.00	NA	NA	146283195
	International Finance Corporation		58304322	0	0	58304322	3.03	58304322	0	58304322	3.03	46645935	5.25	0	0.00	NA	NA	58304322
	Bodies Corporate	894	178951283	0	0	178951283	9.31	178951283	0	178951283	9.31	0	8.95	0	0.00	NA	NA	178951283
	Bennett, Coleman And Company Limited		91579293	0	0	91579293	4.77	91579293	0	91579293	4.77	0	4.58	0	0.00	NA	NA	91579293
	Sub Total (B)(3)	283307	951325808	0	0	951325808	49.52	951325808	0	951325808	49.52	46645935	49.93	0	0.00	NA	NA	951175488
	Total Public Shareholding (B)= (B)(1)+(B)(2)+(B)(3)	283345	1143814923	0	0	1143814923	59.54	1143814923	0	1143814923	59.54	62110173	60.33	0	0.00	NA	NA	1143664603

Details of the shareholders acting as persons in Concert including their Shareholding (No. and %):

Details of Shares which remain unclaimed may be given here along with details such as number of shareholders, outstanding shares held in demat/unclaimed suspense account, voting rights which are frozen etc.

Details of un-claimed shares are as under:

No. of shareholders No. of Shares
1 600

Note:

- (1) PAN would not be displayed on website of Stock Exchange(s).
- (2) The above format needs to be disclosed along with the name of following persons: Institutions/Non Institutions holding more than 1% of total number of shares
- (3) W.r.t. the information pertaining to Depository Receipts, the same may be disclosed in the respective columns to the extent information available and the balance to be disclosed as held by custodian.



Table IV - Statement showing shareholding pattern of the Non Promoter- Non Public shareholder

Category	Category & Name of shareholders	Nos. of shareholders	No. of fully paid up equity shares held	No. of Partly paid-up equity shares held	No. of shares underlying Depository Receipts	Total nos. shares held	Shareholding as a % of total no. of shares (calculated as per SCRR, 1957)	Number of Voting Rights held in each class of securities				No. of Shares Underlying Outstanding convertible securities (including Warrants)	Shareholding, as a % assuming full conversion of convertible securities (as a percentage of diluted share capital)	Number of Locked in shares		Number of Shares pledged or otherwise encumbered		Number of equity shares held in dematerialised form
								No of Voting Rights			Total as a % of (A+B+C)			No. (a)	As a % of total Shares held(b)	No. (a)	As a % of total Shares held(b)	
								Class eg: X	Class eg: y	Total								
	(I)	(III)	(IV)	(V)	(VI)	(VII) = (IV)+(V)+ (VI)	(VIII) As a % of (A+B+C2)	(IX)				(X)	(XI)= (VII)+(X) As a % of (A+B+C2)	(XII)		(XIII)		(XIV)
1	Custodian/DR Holder	0	0	0	0	0	0.00	0	0	0	0.00	0	0.00	0	0.00	0	0.00	0
2	Employee Benefit Trust (under SEBI (Share based Employee Benefit) Regulations, 2014)	1	13452793	0	0	13452793	0.70	13452793	0	13452793	0.70	0	0.67	0	0.00	0	0.00	13452793
	Total Non-Promoter- Non Public Shareholding (C)= (C)(1)+(C)(2)	1	13452793	0	0	13452793	0.70	13452793	0	13452793	0.70	0	0.67	0	0.00	0	0.00	13452793

- Note:
- (1) PAN would not be displayed on website of Stock Exchange(s).
 - (2) The above format needs to disclose name of all holders holding more than 1% of total number of shares
 - (3) W.r.t. the information pertaining to Depository Receipts, the same may be disclosed in the respective columns to the extent information available



Table V - Significant Beneficial Owner

Sr. No.	Details of the SBO				Details of the registered owner				Details of holding/exercise of right of the SBO in the reporting company, whether direct or indirect*:					Date of creation/acquisition of significant beneficial interest
	Name	Passport No. in case of a foreign national	Nationality	Nationality (Applicable in case of Any other is selected)	Name	Passport No. in case of a foreign national	Nationality	Nationality (Applicable in case of Any other is selected)	Whether by virtue of:					
									shares	Voting right	Rights on distributable dividend or any other distribution	Exercise of control	Exercise of significant influence	
1	Kishore Biyani	NA	India	NA	Future Capital Investment Private Limited	NA	India	NA	0	0	0	No	Yes	31/03/2017



Pre-Merger Shareholding Pattern

Shareholding Pattern under Regulation 31 of SEBI (Listing Obligations and Disclosure Requirements) Regulations, 2015

1	Name of Listed Entity: Future Consumer Limited	
2	Scrip Code/Name of Scrip/Class of Security: BSE - 533400, NSE - FCONSUMER, Class of Security : Equity Shares	
3	Share Holding Pattern Filed under: Reg. 31(1)(a) /Reg.31(1)(b)/ Reg. 31(1)(c) .	
	a.	If under 31(1)(b) then indicate the report for Quarter ending : 29.08.2020
	b.	If under 31(1)(c) then indicate date of allotment/extinguishment : NA
4	Declaration: The Listed entity is required to submit the following declaration to the extent of submission of information:-	

	Particulars	Yes*	No*
1	Whether the Listed Entity has issued any partly paid up shares?		No
2	Whether the Listed Entity has issued any Convertible Securities or Warrants?	Yes	
3	Whether the Listed Entity has any shares against which depository receipts are issued?		No
4	Whether the Listed Entity has any shares in locked-in?	Yes	
5	Whether any shares held by promoters are pledge or otherwise encumbered?	Yes	
6	Whether the Listed Entity has any significant beneficial owner?	Yes	

NOTE: Post merger shareholding pattern is not applicable as the company will be merged with Future Enterprises Limited

* If the Listed Entity selects the option 'No' for the questions above, the columns for the partly paid up shares, Outstanding Convertible Securities/Warrants, depository receipts, locked-in shares, No of shares pledged or otherwise encumbered by promoters, as applicable, shall not be displayed at the time of dissemination on the Stock Exchange website. Also wherever there is 'No' declared by Listed Entity in above table the values will be considered as 'Zero' by default on submission of the format of holding of specified securities.

Note - The shareholding pattern is based on the BENPOS of the company as on August 28, 2020. The same is subject to change on account of invocation of pledges by the lenders between August 28, 2020 and the Record Date.

For Future Consumer Limited

Manoj Gagvani
Company Secretary & Head- Legal



Table I - Summary Statement holding of specified securities

Category	Category of shareholder	Number of shareholders	No. of fully paid up equity shares held	No. of Partly paid-up equity shares held	No. of shares underlying Depository Receipts	Total nos. shares held	Shareholding as a % of total no. of shares (calculated as per SCRR, 1957)	Number of Voting Rights held in each class of securities			No. of Shares Underlying Outstanding convertible securities (including Warrants)	Shareholding as a % assuming full conversion of convertible securities (as a percentage of diluted share capital)	Number of Locked in shares		Number of Shares pledged or otherwise encumbered		Number of equity shares held in dematerialised form	
								No of Voting Rights					Total as a % of (A+B+C)	No. (a)	As a % of total Shares held(b)	No. (a)		As a % of total Shares held(b)
								Class eg: X	Class eg: y	Total								
(I)	(II)	(III)	(IV)	(V)	(VI)	(VII) = (IV)+(V)+ (VI)	(VIII)As a % of (A+B+C2)	(IX)			(X)	(XI)= (VII)+(X) As a % of (A+B+C2)	(XII)	(XIII)	(XIV)			
(A)	Promoter & Promoter Group	14	763841964	0	0	763841964	39.76	763841964	0	763841964	39.76	15548645*	38.99	29476462	3.86	698851215	91.49	763841964
(B)	Public	283345	1143814923	0	0	1143814923	59.54	1143814923	0	1143814923	59.54	62110173**	60.33	0	0.00	0	0.00	1143664603
(C)	Non Promoter - Non Public	1	13452793	0	0	13452793	0.70	13452793	0	13452793	0.70	0	0.67	0	0.00	0	0.00	13452793
(C1)	Shares Underlying DRs	0	0	0	0	0	0.00	0	0	0	0.00	0	0.00	0	0.00	0	0.00	0
(C2)	Shares Held By Employee Trust	1	13452793	0	0	13452793	0.70	13452793	0	13452793	0.70	0	0.67	0	0.00	0	0.00	13452793
	Total	283360	1921109680	0	0	1921109680	100	1921109680	0	1921109680	100.00	77658818	100.00	29476462	1.53	698851215	36.38	1920959360

* 7000 Warrants of face value of Rs. 1,00,000/- each were allotted by the Company to Illusie Produkt Private Limited, a promoter group entity, which are convertible into 1,55,48,645 Equity Shares of Rs. 6/- each

** 6962 Compulsorily Convertible Debentures ("CCDs") of face value of Rs. 1,00,000/- each were allotted by the Company to Verlinvest SA., which are convertible into 1,54,64,238 Equity Shares of Rs. 6/- each with an option to convert the un-paid coupons, if any, on the CCDs, into equity shares of the Company.

21000 Compulsorily Convertible Debentures ("CCDs") of face value of Rs. 1,00,000/- each were allotted by the Company to International Finance Corporation., which are convertible into 4,66,45,935 Equity Shares of Rs. 6/- each with an option to convert the un-paid coupons, if any, on the CCDs, into equity shares of the Company.



Table II (I)(a)- Statement showing shareholding pattern of the Promoter and Promoter Group

Category	Category & Name of shareholders	Nos. of shareholders #	No. of fully paid up equity shares held	No. of Partly paid-up equity shares held	No. of shares underlying Depository Receipts	Total nos. shares held	Shareholding as a % of total no. of shares (calculated as per SCRR, 1957)	Number of Voting Rights held in each class of securities			No. of Shares Underlying Outstanding convertible securities (including Warrants)	Shareholding, as a % assuming full conversion of convertible securities (as a % of (VII)+(X))	Number of Locked in shares		Number of Shares pledged or otherwise encumbered		Number of equity shares held in dematerialised form	
								No of Voting Rights		Total as a % of (A+B+C)			No. (a)	As a % of total Shares held(b)	No. (a)	As a % of total Shares held(b)		
								Class eg: X	Class eg: y									Total
	(I)	(III)	(IV)	(V)	(VI)	(VII) = (IV)+(V)+(VI)	(VIII) As a % of (A+B+C2)	(IX)			(X)	(XI) = (VII)+(X) As a % of (A+B+C2)	(XII)	(XIII)		(XIV)		
1	Indian																	
(a)	Individuals / Hindu Undivided Family	3	166788	0	0	166788	0.01	166788	0	166788	0.01	0	0.01	0	0.00	0	0.00	166788
	Avni Kishorkumar Biyani (Relatives of Promoter)		99619	0	0	99619	0.01	99619	0	99619	0.01	0	0.00	0	0.00	0	0.00	99619
	Ashni Kishore Biyani (Relatives of Promoter)		67169	0	0	67169	0.00	67169	0	67169	0.00	0	0.00	0	0.00	0	0.00	67169
	Kishore Biyani (Promoter) \$		0	0	0	0	0.00	0	0	0	0.00	0	0.00	0	0.00	0	0.00	0
(b)	Central Government / State Government(s)	0	0	0	0	0	0.00	0	0	0	0.00	0	0.00	0	0.00	0	0.00	0
(c)	Financial Institutions / Banks	0	0	0	0	0	0.00	0	0	0	0.00	0	0.00	0	0.00	0	0.00	0
(d)	Any Other (Specify)	11	763675176	0	0	763675176	39.75	763675176	0	763675176	39.75	15548645	38.99	29476462	3.86	698851215	91.51	763675176
	Bodies Corporate		763675176	0	0	763675176	39.75	763675176	0	763675176	39.75	15548645	38.99	29476462	3.86	698851215	91.51	763675176
	Future Enterprises Limited (formerly Future Retail Limited)		100	0	0	100	0.00	100	0	100	0.00	0	0.00	0	0.00	0	0.00	100
	Future Capital Investment Private Limited		719871112	0	0	719871112	37.47	719871112	0	719871112	37.47	0	36.02	0	0.00	694409313	96.46	719871112
	Central Departmental Stores Pvt Ltd		100	0	0	100	0.00	100	0	100	0.00	0	0.00	0	0.00	0	0.00	100
	Ryka Commercial Ventures Private Limited		100	0	0	100	0.00	100	0	100	0.00	0	0.00	0	0.00	0	0.00	100
	Srishti Mall Management Company Private Limited		29476462	0	0	29476462	1.53	29476462	0	29476462	1.53	0	1.47	29476462	100.00	0	0.00	29476462
	Future Corporate Resources Private Limited (formerly Suhani Trading and Investment Consultants Private Limited)		14327302	0	0	14327302	0.75	14327302	0	14327302	0.75	0	0.72	0	0.00	4441902	31.00	14327302
	Illusie Produkt Private Limited \$		0	0	0	0	0.00	0	0	0	0.00	15548645	0.78	0	0.00	0	0.00	0
	Trusts		0	0	0	0	0.00	0	0	0	0.00	0	0.00	0	0.00	0	0.00	0
	Consumer Goods Trust \$		0	0	0	0	0.00	0	0	0	0.00	0	0.00	0	0.00	0	0.00	0
	Retail Trust \$		0	0	0	0	0.00	0	0	0	0.00	0	0.00	0	0.00	0	0.00	0
	Infra Trust \$		0	0	0	0	0.00	0	0	0	0.00	0	0.00	0	0.00	0	0.00	0
	Lifestyle Trust \$		0	0	0	0	0.00	0	0	0	0.00	0	0.00	0	0.00	0	0.00	0
	Sub Total (A)(1)	14	763841964	0	0	763841964	39.76	763841964	0	763841964	39.76	15548645	38.99	29476462	3.86	698851215	91.49	763841964
2	Foreign																	
(a)	Individuals (Non-Resident Individuals / Foreign Individuals)	0	0	0	0	0	0.00	0	0	0	0.00	0	0.00	0	0.00	0	0.00	0
(b)	Government	0	0	0	0	0	0.00	0	0	0	0.00	0	0.00	0	0.00	0	0.00	0
(c)	Institutions	0	0	0	0	0	0.00	0	0	0	0.00	0	0.00	0	0.00	0	0.00	0
(d)	Foreign Portfolio Investor	0	0	0	0	0	0.00	0	0	0	0.00	0	0.00	0	0.00	0	0.00	0
(e)	Any Other (Specify)	0	0	0	0	0	0.00	0	0	0	0.00	0	0.00	0	0.00	0	0.00	0
	Sub Total (A)(2)	0	0	0	0	0	0.00	0	0	0	0.00	0	0.00	0	0.00	0	0.00	0
	Total Shareholding Of Promoter And Promoter Group (A)= (A)(1)+(A)(2)	14	763841964	0	0	763841964	39.76	763841964	0	763841964	39.76	15548645	38.99	29476462	3.86	698851215	91.49	763841964

Details of Shares which remain unclaimed may be given here along with details such as number of shareholders, outstanding shares held in demat/unclaimed suspense account, voting rights which are frozen etc. : NOT APPLICABLE

Note:

(1) PAN would not be displayed on website of Stock Exchange(s)

(2) The term 'Encumbrance' has the same meaning as assigned under regulation 28(3) of SEBI (Substantial Acquisition of Shares and Takeovers) Regulations, 2011.

\$ As per disclosures under the SEBI (Substantial Acquisition of Shares and Takeovers) Regulations, 2011, furnished by the Promoters / PACs.

Note 1 - The number of shareholders under the category 'Promoter / Promoter Group' as mentioned herein i.e. 14 shareholders, is different from the number of shareholders reflected under the said category in the beneficiary position received from the R & T Agent i.e. 19 shareholders, since

(1) the shareholders under 'Promoter and Promoter Group' having multiple folios have been clubbed in this Report (11 folios have been reduced on account of clubbing).

(2) Illusie Produkt Private Limited, Consumer Goods Trust, Retail Trust, Infra Trust, Lifestyle Trust and Mr. Kishore Biyani, not holding any equity shares, have been included.



Table III - Statement showing shareholding pattern of the Public shareholder																		
Category	Category & Name of shareholders	Nos. of shareholders	No. of fully paid up equity shares held	No. of Partly paid-up equity shares held	No. of shares underlying Depository Receipts	Total nos. shares held	Shareholding as a % of total no. of shares (calculated as per SCRR, 1957)	Number of Voting Rights held in each class of securities			No. of Shares Underlying Outstanding convertible securities (including Warrants)	Shareholding, as a % assuming full conversion of convertible securities (as a percentage of diluted share capital)	Number of Locked in shares		Number of Shares pledged or otherwise encumbered		Number of equity shares held in dematerialised form	
								No of Voting Rights					Total as a % of (A+B+C)	No. (a)	As a % of total Shares held(b)	No. (a)		As a % of total Shares held(b)
								Class eg: X	Class eg: y	Total								
	(I)	(III)	(IV)	(V)	(VI)	(VII) = (IV)+(V)+ (VI)	(VIII) As a % of (A+B+C2)	(IX)			(X)	(XI)= (VII)+(X) As a % of (A+B+C2)	(XII)	(XIII)		(XIV)		
1	Institutions																	
(a)	Mutual Fund	4	5017747	0	0	5017747	0.26	5017747	0	5017747	0.26	0	0.25	0	0.00	NA	NA	5017747
(b)	Venture Capital Funds	0	0	0	0	0	0.00	0	0	0	0.00	0	0.00	0	0.00	NA	NA	0
(c)	Alternate Investment Funds	1	400000	0	0	400000	0.02	400000	0	400000	0.02	0	0.02	0	0.00	NA	NA	400000
(d)	Foreign Venture Capital Investor	0	0	0	0	0	0.00	0	0	0	0.00	0	0.00	0	0.00	NA	NA	0
(e)	Foreign Portfolio Investor	23	186560918	0	0	186560918	9.71	186560918	0	186560918	9.71	15464238	10.11	0	0.00	NA	NA	186560918
	Verlinvest SA		140513969	0	0	140513969	7.31	140513969	0	140513969	7.31	15464238	7.80	0	0.00	NA	NA	140513969
(f)	Financial Institutions / Banks	2	450	0	0	450	0.00	450	0	450	0.00	0	0.00	0	0.00	NA	NA	450
(g)	Insurance Companies	8	510000	0	0	510000	0.03	510000	0	510000	0.03	0	0.03	0	0.00	NA	NA	510000
(h)	Provident Funds/ Pension Funds	0	0	0	0	0	0.00	0	0	0	0.00	0	0.00	0	0.00	NA	NA	0
(i)	Any Other (Specify)	0	0	0	0	0	0.00	0	0	0	0.00	0	0.00	0	0.00	NA	NA	0
	Sub Total (B)(1)	38	192489115	0	0	192489115	10.02	192489115	0	192489115	10.02	15464238	10.40	0	0.00	NA	NA	192489115
2	Central Government/ State Government(s)/ President of India																	
	India	0	0	0	0	0	0.00	0	0	0	0.00	0	0.00	0	0.00	NA	NA	0
	Sub Total (B)(2)	0	0	0	0	0	0.00	0	0	0	0.00	0	0.00	0	0.00	NA	NA	0
3	Non-Institutions																	
(a)	Individuals																	
	i. Individual shareholders holding nominal share capital up to Rs. 2 lakhs.	274278	306124634	0	0	306124634	15.93	306124634	0	306124634	15.93	0	15.32	0	0.00	NA	NA	306109314
	ii. Individual shareholders holding nominal share capital in excess of Rs. 2 lakhs.	1342	172106536	0	0	172106536	8.96	172106536	0	172106536	8.96	0	8.61	0	0.00	NA	NA	172006536
(b)	NBFCs registered with RBI	7	15639955	0	0	15639955	0.81	15639955	0	15639955	0.81	0	0.78	0	0.00	NA	NA	15639955
(c)	Employee Trusts	0	0	0	0	0	0.00	0	0	0	0.00	0	0.00	0	0.00	NA	NA	0



Table III - Statement showing shareholding pattern of the Public shareholder

Category	Category & Name of shareholders	Nos. of shareholders	No. of fully paid up equity shares held	No. of Partly paid-up equity shares held	No. of shares underlying Depository Receipts	Total nos. shares held	Shareholding as a % of total no. of shares (calculated as per SCRR, 1957)	Number of Voting Rights held in each class of securities			No. of Shares Underlying Outstanding convertible securities (including Warrants)	Shareholding, as a % assuming full conversion of convertible securities (as a percentage of diluted share capital)	Number of Locked in shares		Number of Shares pledged or otherwise encumbered		Number of equity shares held in dematerialised form	
								No of Voting Rights					Total as a % of (A+B+C)	No. (a)	As a % of total Shares held(b)	No. (a)		As a % of total Shares held(b)
								Class eg: X	Class eg: y	Total								
	(I)	(III)	(IV)	(V)	(VI)	(VII) = (IV)+(V)+ (VI)	(VIII) As a % of (A+B+C2)	(IX)			(X)	(XI)= (VII)+(X) As a % of (A+B+C2)	(XII)		(XIII)		(XIV)	
(d)	Overseas Depositories(holding DRs) (balancing figure)	0	0	0	0	0	0.00	0	0	0	0.00	0	0.00	0	0.00	NA	NA	0
(e)	Any Other (Specify)	7680	457454683	0	0	457454683	23.81	457454683	0	457454683	23.81	46645935	25.22	0	0.00	NA	NA	457419683
	Hindu Undivided Family	3215	12705335	0	0	12705335	0.66	12705335	0	12705335	0.66	0	0.64	0	0.00	NA	NA	12670335
	Non Resident Indians (Non Repatriable)	842	7144359	0	0	7144359	0.37	7144359	0	7144359	0.37	0	0.36	0	0.00	NA	NA	7144359
	Non Resident Indians (Repatriable)	2216	13426894	0	0	13426894	0.70	13426894	0	13426894	0.70	0	0.67	0	0.00	NA	NA	13426894
	Directors	10	2060672	0	0	2060672	0.11	2060672	0	2060672	0.11	0	0.10	0	0.00	NA	NA	2060672
	Clearing Member	439	34166825	0	0	34166825	1.78	34166825	0	34166825	1.78	0	1.71	0	0.00	NA	NA	34166825
	Trusts	4	7967	0	0	7967	0.00	7967	0	7967	0.00	0	0.00	0	0.00	NA	NA	7967
	Office Bearers	58	4403831	0	0	4403831	0.23	4403831	0	4403831	0.23	0	0.22	0	0.00	NA	NA	4403831
	Foreign Company	2	204587517	0	0	204587517	10.65	204587517	0	204587517	10.65	46645935	12.57	0	0.00	NA	NA	204587517
	Black River Food 2 Pte. Ltd		146283195	0	0	146283195	7.61	146283195	0	146283195	7.61	0	7.32	0	0.00	NA	NA	146283195
	International Finance Corporation		58304322	0	0	58304322	3.03	58304322	0	58304322	3.03	46645935	5.25	0	0.00	NA	NA	58304322
	Bodies Corporate	894	178951283	0	0	178951283	9.31	178951283	0	178951283	9.31	0	8.95	0	0.00	NA	NA	178951283
	Bennett, Coleman And Company Limited		91579293	0	0	91579293	4.77	91579293	0	91579293	4.77	0	4.58	0	0.00	NA	NA	91579293
	Sub Total (B)(3)	283307	951325808	0	0	951325808	49.52	951325808	0	951325808	49.52	46645935	49.93	0	0.00	NA	NA	951175488
	Total Public Shareholding (B)= (B)(1)+(B)(2)+(B)(3)	283345	1143814923	0	0	1143814923	59.54	1143814923	0	1143814923	59.54	62110173	60.33	0	0.00	NA	NA	1143664603

Details of the shareholders acting as persons in Concert including their Shareholding (No. and %):

Details of Shares which remain unclaimed may be given here along with details such as number of shareholders, outstanding shares held in demat/unclaimed suspense account, voting rights which are frozen etc.

Details of un-claimed shares are as under:

No. of shareholders No. of Shares
1 600

Note:

- (1) PAN would not be displayed on website of Stock Exchange(s).
- (2) The above format needs to be disclosed along with the name of following persons:Institutions/Non Institutions holding more than 1% of total number of shares
- (3) W.r.t. the information pertaining to Depository Receipts, the same may be disclosed in the respective columns to the extent information available and the balance to be disclosed as held by custodian.



Table IV - Statement showing shareholding pattern of the Non Promoter- Non Public shareholder

Category	Category & Name of shareholders	Nos. of shareholders	No. of fully paid up equity shares held	No. of Partly paid-up equity shares held	No. of shares underlying Depository Receipts	Total nos. shares held	Shareholding as a % of total no. of shares (calculated as per SCRR, 1957)	Number of Voting Rights held in each class of securities				No. of Shares Underlying Outstanding convertible securities (including Warrants)	Shareholding, as a % assuming full conversion of convertible securities (as a percentage of diluted share capital)	Number of Locked in shares		Number of Shares pledged or otherwise encumbered		Number of equity shares held in dematerialised form
								No of Voting Rights			Total as a % of (A+B+C)			No. (a)	As a % of total Shares held(b)	No. (a)	As a % of total Shares held(b)	
								Class eg: X	Class eg: y	Total								
	(I)	(III)	(IV)	(V)	(VI)	(VII) = (IV)+(V)+ (VI)	(VIII) As a % of (A+B+C2)	(IX)				(X)	(XI)= (VII)+(X) As a % of (A+B+C2)	(XII)		(XIII)		(XIV)
1	Custodian/DR Holder	0	0	0	0	0	0.00	0	0	0	0.00	0	0.00	0	0.00	0	0.00	0
2	Employee Benefit Trust (under SEBI (Share based Employee Benefit) Regulations, 2014)	1	13452793	0	0	13452793	0.70	13452793	0	13452793	0.70	0	0.67	0	0.00	0	0.00	13452793
	Total Non-Promoter- Non Public Shareholding (C)= (C)(1)+(C)(2)	1	13452793	0	0	13452793	0.70	13452793	0	13452793	0.70	0	0.67	0	0.00	0	0.00	13452793

- Note:
- (1) PAN would not be displayed on website of Stock Exchange(s).
 - (2) The above format needs to disclose name of all holders holding more than 1% of total number of shares
 - (3) W.r.t. the information pertaining to Depository Receipts, the same may be disclosed in the respective columns to the extent information available



Table V - Significant Beneficial Owner

Sr. No.	Details of the SBO				Details of the registered owner				Details of holding/exercise of right of the SBO in the reporting company, whether direct or indirect*:					Date of creation/acquisition of significant beneficial interest
	Name	Passport No. in case of a foreign national	Nationality	Nationality (Applicable in case of Any other is selected)	Name	Passport No. in case of a foreign national	Nationality	Nationality (Applicable in case of Any other is selected)	Whether by virtue of:					
									shares	Voting right	Rights on distributable dividend or any other distribution	Exercise of control	Exercise of significant influence	
1	Kishore Biyani	NA	India	NA	Future Capital Investment Private Limited	NA	India	NA	0	0	0	No	Yes	31/03/2017



Pre-Merger Shareholding Pattern



Shareholding Pattern under Regulation 31 of SEBI (Listing Obligations and Disclosure Requirements) Regulations, 2015		
1	Name of Listed Entity: Future Lifestyle Fashions Limited	
2	Scrip Code/Name of Scrip/Class of Security: 536507	
3	Share Holding Pattern Filed under: Reg. 31(1)(a)/Reg. 31(1)(b)/Reg.31(1)(c)	31(1)(b)
a.	If under 31(1)(b) then indicate the report for Quarter ending	29-Aug-20
b.	If under 31(1)(c) then indicate date of allotment/extinguishment	N.A.
4	Declaration: The Listed entity is required to submit the following declaration to the extent of submission of information:-	

Sl. No.	Particulars	Yes*	No*
1	Whether the Listed Entity has issued any partly paid up shares?	-	No
2	Whether the Listed Entity has issued any Convertible Securities or Warrants?	-	No
3	Whether the Listed Entity has any shares against which depository receipts are issued?	-	No
4	Whether the Listed Entity has any shares in locked-in?	Yes	-
5	Whether any shares held by promoters are pledge or otherwise encumbered?	Yes	-
6	Whether Company has equity shares with differential voting rights?	-	No
7	Whether Listed Entity has any significant beneficial owner?	Yes	-

NOTE: Post merger shareholding pattern is not applicable as the company will be merged with Future Enterprises Limited

* If the Listed Entity selects the option 'No' for the questions above, the columns for the partly paid up shares, Outstanding Convertible Securities/Warrants, depository receipts, locked-in shares, No of shares pledged or otherwise encumbered by promoters, as applicable, shall not be displayed at the time of dissemination on the Stock Exchange website. Also wherever there is 'No' declared by Listed Entity in above table the values will be considered as 'Zero' by default on submission of the format of holding of specified securities.

Note - The shareholding pattern is based on the BENPOS of the company as on August 28, 2020. The same is subject to change on account of invocation of pledges by the lenders between August 28, 2020 and the Record Date.

For Future Lifestyle Fashions Limited

**Sanjay Kumar Mutha
Chief Legal & Company Secretary**



Future Lifestyle Fashions Limited
Table I - Summary Statement holding of specified securities

Category	Category of shareholder	Number of shareholders	No. of fully paid up equity shares held	No. of Partly paid-up equity shares held	No. of shares underlying Depository Receipts	Total nos. shares held	Shareholding as a % of total no. of shares (calculated as per SCRR, 1957)	Number of Voting Rights held in each class of securities			No. of Shares Underlying Outstanding convertible securities (including Warrants)	Shareholding, as a % assuming full conversion of convertible securities (as a percentage of diluted share capital)	Number of Locked in shares		Number of Shares pledged or otherwise encumbered		Number of equity shares held in dematerialised form	
								No of Voting Rights					Total as a % of (A+B+C)	No. (a)	As a % of total Shares held(b)	No. (a)		As a % of total Shares held(b)
								Class eg: X	Class eg: y	Total								
(I)	(II)	(III)	(IV)	(V)	(VI)	(VII) = (IV)+(V)+ (VI)	(VIII)As a % of (A+B+C2)	(IX)			(X)	(XI)= (VII)+(X) As a % of (A+B+C2)	(XII)		(XIII)		(XIV)	
(A)	Promoter & Promoter Group	18	92363455	0	0	92363455	45.7755	92363455	0	92363455	45.7755	0	45.7755	0	0.0000	92162863	99.7828	92363455
(B)	Public	54268	109047555	0	0	109047555	54.0442	109047555	0	109047555	54.0442	0	54.0442	6479481	5.9419	0	0.0000	108724223
(C)	Non Promoter - Non Public	0	0	0	0	0	0.0000	0	0	0	0.0000	0	0.0000	0	0.0000	0	0	0
(C1)	Shares Underlying DRs	0	0	0	0	0	0.0000	0	0	0	0.0000	0	0.0000	0	0.0000	0	0.00	0
(C2)	Shares Held By Employee Trust	1	363864	0	0	363864	0.1803	363864	0	363864	0.1803	0	0.1803	0	0.0000	0	0.00	363864
	Total	54287	201774874	0	0	201774874	100.0000	201774874	0	201774874	100.00	0	100.0000	6479481	3.2112	92162863	45.6761	201451542

FOR FUTURE LIFESTYLE FASHIONS LIMITED



SANJAY KUMAR MUTHA
 CHIEF LEGAL & COMPANY SECRETARY

Future Lifestyle Fashions Limited
Table II - Statement showing shareholding pattern of the Promoter and Promoter Group

	Category & Name of the shareholders	Nos. of shareholders	No. of fully paid up equity shares held	Partly paid-up equity shares held	No. of shares underlying Depository Receipts	Total nos. shares held	Shareholding % calculated as per SCRR, 1957 As a % of (A+B+C2)	Number of Voting Rights held in each class of securities				No. of Shares Outstanding convertible securities (including Warrants)	Shareholding , as a % assuming full conversion of convertible securities (as a percentage of diluted share capital)	Number of Locked in shares		Number of Shares pledged or otherwise encumbered **		Number of equity shares held in dematerialised form
								No of Voting Rights			Total as a % of (A+B+C)			No. (a)	As a % of total Shares held(b)	No. (a)	As a % of total Shares held (b)	
								Class eg: X	Class eg: y	Total								
	(i)	(iii)	(iv)	(v)	(vi)	(vii) = (iv)+(v)+ (vi)	(viii) As a % of (A+B+C2)	(ix)				(x)	(xi)= (vii)+(x) As a % of (A+B+C2)	(xii)		(xiii)		(xiv)
1	Indian																	
(a)	Individuals / Hindu Undivided Family	10	38933	0	0	38933	0.0193	38933	0	38933	0.0193	0	0.0193	0	0.0000	0	0.0000	38933
	Avni Kishorkumar Biyani	1	19499	0	0	19499	0.0097	19499	0	19499	0.0097	0	0.0097	0	0.0000	0	0.0000	19499
	Ashni Kishore Biyani	1	16770	0	0	16770	0.0083	16770	0	16770	0.0083	0	0.0083	0	0.0000	0	0.0000	16770
	Anil Biyani	1	333	0	0	333	0.0002	333	0	333	0.0002	0	0.0002	0	0.0000	0	0.0000	333
	Gopikishan Biyani	1	333	0	0	333	0.0002	333	0	333	0.0002	0	0.0002	0	0.0000	0	0.0000	333
	Kishore Biyani	1	333	0	0	333	0.0002	333	0	333	0.0002	0	0.0002	0	0.0000	0	0.0000	333
	Laxminarayan Biyani	1	333	0	0	333	0.0002	333	0	333	0.0002	0	0.0002	0	0.0000	0	0.0000	333
	Rakesh Biyani	1	333	0	0	333	0.0002	333	0	333	0.0002	0	0.0002	0	0.0000	0	0.0000	333
	Sunil Biyani	1	333	0	0	333	0.0002	333	0	333	0.0002	0	0.0002	0	0.0000	0	0.0000	333
	Vijay Biyani	1	333	0	0	333	0.0002	333	0	333	0.0002	0	0.0002	0	0.0000	0	0.0000	333
	Vivek Biyani	1	333	0	0	333	0.0002	333	0	333	0.0002	0	0.0002	0	0.0000	0	0.0000	333
(b)	Central Government / State Government(s)	0	0	0	0	0	0.0000	0	0	0	0.0000	0	0.0000	0	0.0000	0	0.0000	0
(c)	Financial Institutions / Banks	0	0	0	0	0	0.0000	0	0	0	0.0000	0	0.0000	0	0.0000	0	0.0000	0
(d)	Any Other (Specify)																	
	Bodies Corporate	8	92324522	0	0	92324522	45.7562	92324522	0	92324522	45.7562	0.0000	45.7562	0	0.0000	92162863	99.8249	92324522
	Future Enterprises Limited	0	0	0	0	0	0.0000	0	0	0	0.0000	0	0.0000	0	0.0000	0	0.0000	0
	Ryka Commercial Ventures Private Limited **	1	75441490	0	0	75441490	37.3889	75441490	0	75441490	37.3889	0	37.3889	0	0.0000	75441490	100.0000	75441490
	RSCL Trading Private Limited	1	14538559	0	0	14538559	7.2053	14538559	0	14538559	7.2053	0	7.2053	0	0.0000	14538559	100.0000	14538559
	Future Ideas Company Limited	1	1713576	0	0	1713576	0.8493	1713576	0	1713576	0.8493	0	0.8493	0	0.0000	1713576	100.0000	1713576
	Central Departmental Stores Private Limited	1	100	0	0	100	0.0000	100	0	100	0.0000	0	0.0000	0	0.0000	0	0.0000	100
	Future Capital Investment Private Limited	1	2197	0	0	2197	0.0011	2197	0	2197	0.0011	0	0.0011	0	0.0000	0	0.0000	2197
	Akar Estate And Finance Private Limited	1	333	0	0	333	0.0002	333	0	333	0.0002	0	0.0002	0	0.0000	0	0.0000	333
	Surplus Finvest Private Limited	1	158827	0	0	158827	0.0787	158827	0	158827	0.0787	0	0.0787	0	0.0000	0	0.0000	158827
	Future Corporate Resources Private Limited (#)	1	469440	0	0	469440	0.2327	469440	0	469440	0.2327	0	0.2327	0	0.0000	469238	99.9570	469440
	Trust																	
	Lifestyle Trust	0	0	0	0	0	0.0000	0	0	0	0.0000	0	0.0000	0	0.0000	0	0.0000	0
	Retail Trust (\$)	0	0	0	0	0	0.0000	0	0	0	0.0000	0	0.0000	0	0.0000	0	0.0000	0
	Consumer Goods Trust (\$)	0	0	0	0	0	0.0000	0	0	0	0.0000	0	0.0000	0	0.0000	0	0.0000	0
	Infra Trust (\$)	0	0	0	0	0	0.0000	0	0	0	0.0000	0	0.0000	0	0.0000	0	0.0000	0
	Sub Total (A)(1)	18	92363455	0	0	92363455	45.7755	92363455	0	92363455	45.7755	0	45.7755	0	0.0000	92162863	99.7828	92363455
2	Foreign																	
(a)	Individuals (Non-Resident Individuals / Foreign Individuals)	0	0	0	0	0	0.0000	0	0	0	0.0000	0	0.0000	0	0.0000	0	0.0000	0
(b)	Government	0	0	0	0	0	0.0000	0	0	0	0.0000	0	0.0000	0	0.0000	0	0.0000	0
(c)	Institutions	0	0	0	0	0	0.0000	0	0	0	0.0000	0	0.0000	0	0.0000	0	0.0000	0
(d)	Foreign Portfolio Investor	0	0	0	0	0	0.0000	0	0	0	0.0000	0	0.0000	0	0.0000	0	0.0000	0
(e)	Any Other (Specify)	0	0	0	0	0	0.0000	0	0	0	0.0000	0	0.0000	0	0.0000	0	0.0000	0
	Sub Total (A)(2)	0	0	0	0	0	0.0000	0	0	0	0.0000	0	0.0000	0	0.0000	0	0.0000	0
	Total Shareholding Of Promoter And Promoter Group (A)= (A)(1)+(A)(2)	18	92363455	0	0	92363455	45.7755	92363455	0	92363455	45.7755	0	45.7755	0	0.0000	92162863	99.7828	92363455

Details of Shares which remain unclaimed may be given here along with details such as number of shareholders, outstanding shares held in demat/unclaimed suspense account, voting rights which are frozen etc.

Note:

(1) (#) formerly known as Suhani Trading and Investment Consultants Private Limited.

(2) (\$) As per disclosures under the SEBI (Substantial Acquisition of Shares and Takeovers) Regulations, 2011, furnished by the Promoters / PACs.

(3) ***In connection with the Debentures, there is also an encumbrance over 9,999,900 (99.99%) equity shares of Ryka held by the Lifestyle Trust and 31,56,000 optionally convertible preference shares and 1,43,44,000 redeemable preference shares of Ryka held by Future Hospitality Management Limited. Ryka holds 7,54,41,490 (37.46%) of the equity shares of FLFL, hence encumbrance over 7,54,41,490 shares is also disclosed as indirect encumbrance on Future Lifestyle Fashions Limited.

(4) PAN would not be displayed on website of Stock Exchange(s).

(5) The term 'Encumbrance' has the same meaning as assigned under regulation 28(3) of SEBI (Substantial Acquisition of Shares and Takeovers) Regulations, 2011.



Future Lifestyle Fashions Limited
Table III - Statement showing shareholding pattern of the Public shareholder

Sl.No.	Category & Name of the shareholders	Nos. of shareholders	No. of fully paid up equity shares held	Partly paid-up equity shares held	No. of shares underlying Depository Receipts	Total nos. shares held	Shareholding % calculated as per SCRR, 1957 As a % of (A+B+C2)	Number of Voting Rights held in each class of securities			No. of Shares Underlying Outstanding convertible securities (including Warrants)	Shareholding, as a % assuming full conversion of convertible securities (as a percentage of diluted share capital)	Number of Locked in shares		Number of Shares pledged or otherwise encumbered		Number of equity shares held in dematerialised form	
								No of Voting Rights					Total as a % of (A+B+C)	No. (a)	As a % of total Shares held (b)	No. (a)		As a % of total Shares held(b)
								Class eg: X	Class eg: y	Total								
	(I)	(III)	(IV)	(V)	(VI)	(VII) = (IV)+(V)+ (VI)	(VIII) As a % of (A+B+C2)	(IX)			(X)	(XI)= (VII)+(X) As a % of (A+B+C2)	(XII)		(XIII)		(XIV)	
1	Institutions																	
(a)	Mutual Fund	3	7579529	0	0	7579529	3.756	7579529	0	7579529	3.756	0	0.000	NA	NA			7579529
	L&T Mutual Fund Trustee Limited-L&T Emerging Businesses Fund		4675709	0	0	4675709	2.317	4675709	0	4675709	2.317	0	0.000	NA	NA			4675709
	IDFC Sterling Value Fund		2903637	0	0	2903637	1.439	2903637	0	2903637	1.439	0	0.000	NA	NA			2903637
(b)	Venture Capital Funds	1	6200000	0	0	6200000	3.073	6200000	0	6200000	3.073	0	0.000	NA	NA			6200000
	PI Opportunities Fund I		6200000	0	0	6200000	3.073	6200000	0	6200000	3.073	0	0.000	NA	NA			6200000
(c)	Alternate Investment Funds	1	7737079	0	0	7737079	3.835	7737079	0	7737079	3.835	0	0.000	NA	NA			7737079
	Pioneer Investment Fund		7737079	0	0	7737079	3.835	7737079	0	7737079	3.835	0	0.000	NA	NA			7737079
(d)	Foreign Venture Capital Investors	0	0	0	0	0	0.000	0	0	0	0.000	0	0.000	NA	NA			0
(e)	Foreign Portfolio Investor	53	45513815	0	0	45513815	22.557	45513815	0	45513815	22.557	0	0.000	NA	NA			45513815
	Spectacular Investments Pte Ltd		19404207	0	0	19404207	9.617	19404207	0	19404207	9.617	0	0.000	NA	NA			19404207
	BTO FPI III Pte.Ltd.		11684716	0	0	11684716	5.791	11684716	0	11684716	5.791	0	0.000	NA	NA			11684716
	Apollo India Private Equity IV (Mauritius) Limited		6479481	0	0	6479481	3.211	6479481	0	6479481	3.211	6479481	100.000	NA	NA			6479481
	Timf Holdings		2208052	0	0	2208052	1.094	2208052	0	2208052	1.094	0	0.000	NA	NA			2208052
(f)	Financial Institutions / Banks	3	997	0	0	997	0.000	997	0	997	0.000	0	0.000	NA	NA			997
(g)	Insurance Companies	2	14266949	0	0	14266949	7.071	14266949	0	14266949	7.071	0	0.000	NA	NA			14266949
	Life Insurance Corporation of India		14266816	0	0	14266816	7.071	14266816	0	14266816	7.071	0	0.000	NA	NA			14266816
(h)	Provident Funds/ Pension Funds	0	0	0	0	0	0.000	0	0	0	0.000	0	0.000	NA	NA			0
(i)	Any Other (Specify)	0	0	0	0	0	0.000	0	0	0	0.000	0	0.000	NA	NA			0
	Sub Total (B)(1)	63	81298369	0	0	81298369	40.292	81298369	0	81298369	40.292	0	0.000	NA	NA			81298369
	Central Government/ State Government(s)/ President of India	0	0	0	0	0	0.000	0	0	0	0.000	0	0.000	NA	NA			0
	Sub Total (B)(2)	0	0	0	0	0	0.000	0	0	0	0.000	0	0.000	NA	NA			0
3	Non-Institutions	0	0	0	0	0	0.000	0	0	0	0.000	0	0.000	NA	NA			0
(a)	Individuals	52358	14717480	0	0	14717480	7.294	14717480	0	14717480	7.294	0	0.000	NA	NA			14404413
	i. Individual shareholders holding nominal share capital up to Rs. 2 lakhs.	52350	8494447	0	0	8494447	4.210	8494447	0	8494447	4.210	0	0.000	NA	NA			8181380
	ii. Individual shareholders holding nominal share capital in excess of Rs. 2 lakhs.	8	6223033	0	0	6223033	3.084	6223033	0	6223033	3.084	0	0.000	NA	NA			6223033
	Lata Bhanshali		3363410	0	0	3363410	1.667	3363410	0	3363410	1.667	0	0.000	NA	NA			3363410
(b)	NBFCs registered with RBI	0	0	0	0	0	0.000	0	0	0	0.000	0	0.000	NA	NA			0
(c)	Employee Trusts	0	0	0	0	0	0.000	0	0	0	0.000	0	0.000	NA	NA			0
(d)	Overseas Depositories(holding DRs) (balancing figure)	0	0	0	0	0	0.000	0	0	0	0.000	0	0.000	NA	NA			0
(e)	Any Other (Specify)	1847	13031706	0	0	13031706	6.459	13031706	0	13031706	6.459	0	0.000	NA	NA			13021441
	Trusts	2	34	0	0	34	0.000	34	0	34	0.000	0	0.000	NA	NA			34
	Hindu Undivided Family	638	238980	0	0	238980	0.118	238980	0	238980	0.118	0	0.000	NA	NA			238658
	Non Resident Indians (Non Repat)	331	77758	0	0	77758	0.039	77758	0	77758	0.039	0	0.000	NA	NA			77758
	Non Resident Indians (Repat)	395	123248	0	0	123248	0.061	123248	0	123248	0.061	0	0.000	NA	NA			122515
	Clearing Member	162	531263	0	0	531263	0.263	531263	0	531263	0.263	0	0.000	NA	NA			531263
	Bodies Corporate	317	11973808	0	0	11973808	5.934	11973808	0	11973808	5.934	0	0.000	NA	NA			11964598
	Bennett, Coleman And Company Limited		7681538	0	0	7681538	3.807	7681538	0	7681538	3.807	0	0.000	NA	NA			7681538
	Directors and Directors' Relatives	2	86615	0	0	86615	0.043	86615	0	86615	0.043	0	0.000	NA	NA			86615
	Sub Total (B)(3)	54205	27749186	0	0	27749186	13.753	27749186	0	27749186	13.753	0	0.000	NA	NA			27425854
	Total Public Shareholding (B)= (B)(1)+(B)(2)+(B)(3)	54268	109047555	0	0	109047555	54.044	109047555	0	109047555	54.044	0	0.000	NA	NA			108724223

Details of the shareholders acting as persons in Concert including their Shareholding (No. and %):

Name of Public Shareholder	% holding
-	-

Details of Shares which remain unclaimed may be given here along with details such as number of shareholders, outstanding shares held in demat/unclaimed suspense account, voting rights which are frozen etc.

No. of shareholders
186

Notes:

- PAN would not be displayed on website of Stock Exchange(s).
- The above format needs to be disclosed along with the name of following persons:Institutions/Non Institutions holding more than 1% of total number of shares
- W.r.t. the information pertaining to Depository Receipts, the same may be disclosed in the respective columns to the extent information available and the balance to be disclosed as held by custodian.



Future Lifestyle Fashions Limited
Table IV - Statement showing shareholding pattern of the Non Promoter- Non Public shareholder

	Category & Name of the shareholders	Nos. of shareholders	No. of fully paid up equity shares held	Partly paid-up equity shares held	No. of shares underlying Depository Receipts	Total nos. shares held	Shareholding % calculated as per SCRR, 1957 As a % of (A+B+C2)	Number of Voting Rights held in each class of securities			No. of Shares Underlying Outstanding convertible securities (including Warrants)	Shareholding , as a % assuming full conversion of convertible securities (as a percentage of diluted share capital)	Number of Locked in shares		Number of Shares pledged or otherwise encumbered		Number of equity shares held in dematerialised form	
								No of Voting Rights					Total as a % of (A+B+C)	No. (a)	As a % of total Shares held(b)	No. (a)		As a % of total Shares held(b)
								Class eg: X	Class eg: Y	Total								
	(I)	(III)	(IV)	(V)	(VI)	(VII) = (IV)+(V)+(VI)	(VIII) As a % of (A+B+C2)	(IX)			(X)	(XI)= (VII)+(X) As a % of (A+B+C2)	(XII)		(XIII)	(XIV)		
1	Custodian/DR Holder	0	0	0	0	0	0	0	0	0	0	0	0	0	0	0	0	
2	Employee Benefit Trust (under SEBI (Share based Employee Benefit) Regulations, 2014)	1	363864	0	0	363864	0.1803	363864	0	363864	0.1803	0	363864	0	0	0	0	363864
	Total Non-Promoter- Non Public Shareholding (C)= (C)(1)+(C)(2)	1	363864	0	0	363864	0.1803	363864	0	363864	0.1803	0	363864	0	0	0	0	363864

Note :

- (1) PAN would not be displayed on website of Stock Exchange(s).
- (2) The above format needs to disclose name of all holders holding more than 1% of total number of shares
- (3) W.r.t. the information pertaining to Depository Receipts, the same may be disclosed in the respective columns to the extent information available and the balance to be disclosed as held by custodian.



Sr. No.	Details of the SBO				Details of the registered owner				Details of holding/ exercise of right of the SBO in the reporting company, whether direct or indirect*:					Date of creation / acquisition of significant beneficial interest
	Name	Passport No. in case of a foreign national	Nationality	Nationality (Applicable in case of Any other is selected)	Name	Passport No. in case of a foreign national	Nationality	Nationality (Applicable in case of Any other is selected)	Whether by virtue of:					
									Shares	Voting rights	Rights on distributable dividend or any other distribution	Exercise of control	Exercise of significant influence	
1	Kishore Biyani		Indian		Ryka Commercial Ventures Pvt. Ltd.		Indian		0			No	Yes	30/03/2017



Pre-Merger Shareholding Pattern

Shareholding Pattern under Regulation 31 of SEBI (Listing Obligations and Disclosure Requirements) Regulations, 2015

1.	Name of Listed Entity: Future Market Networks Limited	
2.	Scrip Code/Name of Scrip/Class of Security: 533296	
3.	Share Holding Pattern Filed under: Reg. 31(1)(a)/Reg. 31(1)(b)/Reg.31(1)(c)	
	a.	If under 31(1)(b) then indicate the report for 29.08.2020
	b.	If under 31(1)(c) then indicate date of allotment/extinguishment
4.	Declaration: The Listed entity is required to submit the following declaration to the extent of submission of information:-	

	Particulars	Yes*	No*
1	Whether the Listed Entity has issued any partly paid up shares?		No
2	Whether the Listed Entity has issued any Convertible Securities or Warrants?		No
3	Whether the Listed Entity has any shares against which depository receipts are issued?		No
4	Whether the Listed Entity has any shares in locked-in?		No
5	Whether any shares held by promoters are pledge or otherwise encumbered?	Yes	

NOTE: Post merger shareholding pattern is not applicable as the company will be merged with Future Enterprises Limited

* If the Listed Entity selects the option 'No' for the questions above, the columns for the partly paid up shares, Outstanding Convertible Securities/Warrants, depository receipts, locked-in shares, No of shares pledged or otherwise encumbered by promoters, as applicable, shall not be displayed at the time of dissemination on the Stock Exchange website. Also wherever there is 'No' declared by Listed Entity in above table the values will be considered as 'Zero' by default on submission of the format of holding of specified securities.

Note - The shareholding pattern is based on the BENPOS of the company as on August 28, 2020. The same is subject to change on account of invocation of pledges by the lenders between August 28, 2020 and the Record Date.



Future Market Networks Limited
Table I - Summary Statement holding of specified securities

Category	Category of shareholder	Nos. of shareholders	No. of fully paid up equity shares held	No. of Partly paid-up equity shares held	No. of shares underlying Depository Receipts	Total nos. shares held	Shareholding as a % of total no. of shares (calculated as per SCRR, 1957)	Number of Voting Rights held in each class of securities			No. of Shares Underlying Outstanding convertible securities (including Warrants)	Shareholding, as a % assuming full conversion of convertible securities (as a percentage of diluted share capital)	Number of Locked in shares		Number of Shares pledged or otherwise encumbered		Number of equity shares held in dematerialised form	
								No of Voting Rights					Total as a % of (A+B+C)	No. (a)	As a % of total Shares held(b)	No. (a)		As a % of total Shares held(b)
								Class eg: X	Class eg: y	Total								
(I)	(II)	(III)	(IV)	(V)	(VI)	(VII) = (IV)+(V)+(VI)	(VIII) As a % of (A+B+C2)	(IX)			(X)	(XI)= (VII)+(X) As a % of (A+B+C2)	(XII)		(XIII)		(XIV)	
(A)	Promoter & Promoter Group	11	41183410	0	0.00	41183410	71.57	41183410	0	41183410	71.57	0	71.57	0	0	40350000	97.98	41183410
(B)	Public	16751	16360971	0	0.00	16360971	28.43	16360971	0	16360971	28.43	0	28.43	0	0	NA	NA	16320138
(C)	Non Promoter - Non Public																	
(C1)	Shares Underlying DRs	0	0	0	0.00	0	0.00	0	0	0	0.00	0	0.00	0	0	NA	NA	0
(C2)	Shares Held By Employee Trust	0	0	0	0.00	0	0.00	0	0	0	0.00	0	0.00	0	0	NA	NA	0
	Total	16762	57544381	0	0.00	57544381	100.00	57544381	0	57544381	100.00	0	100.00	0	0	40350000	70.12	57503548

Future Market Networks Limited
Table II - Statement showing shareholding pattern of the Promoter and Promoter Group

	Category & Name of the shareholders	Nos. of shareholders	No. of fully paid up equity shares held	Partly paid-up equity shares held	No. of shares underlying Depository Receipts	Total nos. shares held	Shareholding % calculated as per SCRR, 1957 As a % of (A+B+C2)	Number of Voting Rights held in each class of securities			No. of Shares Underlying Outstanding convertible securities (including Warrants)	Shareholding, as a % assuming full conversion of convertible securities (as a percentage of diluted share capital)	Number of Locked in shares		Number of Shares pledged or otherwise encumbered		Number of equity shares held in dematerialised form	
								No of Voting Rights					Total as a % of (A+B+C)	No. (a)	As a % of total Shares held(b)	No. (a)		As a % of total Shares held(b)
								Class eg: X	Class eg: y	Total								
	(I)	(III)	(IV)	(V)	(VI)	(VII) = (IV)+(V)+(VI)	(VIII) As a % of (A+B+C2)	(IX)			(X)	(XI) = (VII)+(X) As a % of (A+B+C2)	(XII)		(XIII)		(XIV)	
1	Indian																	
(a)	Individuals / Hindu Undivided Family	9	541	0	0	541	0.00	541	0	541	0.00	0	0.00	0	0	0	0	541
	Ashni Kishore Biyani	1	141	0	0	141	0.00	141	0	141	0.00	0	0.00	0	0	0	0.00	141
	Anil Biyani	1	50	0	0	50	0.00	50	0	50	0.00	0	0.00	0	0	0	0.00	50
	Gopikishan Biyani	1	50	0	0	50	0.00	50	0	50	0.00	0	0.00	0	0	0	0.00	50
	Kishore Biyani	1	50	0	0	50	0.00	50	0	50	0.00	0	0.00	0	0	0	0.00	50
	Laxminarayan Bansilal Biyani	1	50	0	0	50	0.00	50	0	50	0.00	0	0.00	0	0	0	0.00	50
	Rakesh Biyani	1	50	0	0	50	0.00	50	0	50	0.00	0	0.00	0	0	0	0.00	50
	Sunil Biyani	1	50	0	0	50	0.00	50	0	50	0.00	0	0.00	0	0	0	0.00	50
	Vijay Biyani	1	50	0	0	50	0.00	50	0	50	0.00	0	0.00	0	0	0	0.00	50
	Vivek Biyani	1	50	0	0	50	0.00	50	0	50	0.00	0	0.00	0	0	0	0.00	50
(b)	Central Government / State Government(s)	0	0	0	0	0	0.00	0	0	0	0.00	0	0.00	0	0	0	0.00	0
(c)	Financial Institutions / Banks	0	0	0	0	0	0.00	0	0	0	0.00	0	0.00	0	0	0	0.00	0
(d)	Any Other (Specify)	2	41182869	0	0	41182869	71.57	41182869	0	41182869	71.57	0	71.57	0	0	40350000	97.98	41182869
	Bodies Corporate	2	41182869	0	0	41182869	71.57	41182869	0	41182869	71.57	0	71.57	0	0	40350000	97.98	41182869
	Future Corporate Resources Private Limited	1	41129343	0	0	41129343	71.47	41129343	0	41129343	71.47	0	71.47	0	0	40350000	98.11	40555335
	Surplus Finvest Private Limited	1	53526	0	0	53526	0.10	53526	0	53526	0.10	0	0.10	0	0	0	0.00	53526
	Sub Total (A)(1)	11	41183410	0	0	41183410	71.57	41183410	0	41183410	71.57	0	71.57	0	0	40350000	97.98	41183410
2	Foreign																	
(a)	Individuals (Non-Resident Individuals / Foreign Individuals)	0	0	0	0	0	0.00	0	0	0	0.00	0	0.00	0	0	0	0.00	0
(b)	Government	0	0	0	0	0	0.00	0	0	0	0.00	0	0.00	0	0	0	0.00	0
(c)	Institutions	0	0	0	0	0	0.00	0	0	0	0.00	0	0.00	0	0	0	0.00	0
(d)	Foreign Portfolio Investor	0	0	0	0	0	0.00	0	0	0	0.00	0	0.00	0	0	0	0.00	0
(e)	Any Other (Specify)	0	0	0	0	0	0.00	0	0	0	0.00	0	0.00	0	0	0	0.00	0
	Sub Total (A)(2)	0	0	0	0	0	0.00	0	0	0	0.00	0	0.00	0	0	0	0.00	0
	Total Shareholding Of Promoter And Promoter Group (A)= (A)(1)+(A)(2)	11	41183410	0	0	41183410	71.57	41183410	0	41183410	71.57	0	71.57	0	0	40350000	97.98	41183410

Details of Shares which remain unclaimed may be given hear along with details such as number of shareholders, outstanding shares held in demat/unclaimed suspense account, voting rights which are frozen etc.

Note :

(1) PAN would not be displayed on website of Stock Exchange(s)

(2) The term 'Encumbrance' has the same meaning as assigned under regulation 28(3) of SEBI (Substantial Acquisition of Shares and Takeovers) Regulations, 2011.



Future Market Networks Limited
Table III - Statement showing shareholding pattern of the Public shareholder

	Category & Name of the shareholders	Nos. of shareholders	No. of fully paid up equity shares held	Partly paid-up equity shares held	No. of shares underlying Depository Receipts	Total nos. shares held	Shareholding % calculated as per SCRR, 1957 As a % of (A+B+C2)	Number of Voting Rights held in each class of securities			No. of Shares Underlying Outstanding convertible securities (including Warrants)	Shareholding, as a % assuming full conversion of convertible securities (as a percentage of diluted share capital)	Number of Locked in shares		Number of Shares pledged or otherwise encumbered		Number of equity shares held in dematerialised form	
								No of Voting Rights					Total as a % of (A+B+C)	No. (a)	As a % of total Shares held(b)	No. (a)		As a % of total Shares held(b)
								Class eg: X	Class eg: y	Total								
	(I)	(III)	(IV)	(V)	(VI)	(VII) = (IV)+(V)+(VI)	(VIII) As a % of (A+B+C2)	(IX)			(X)	(XI) = (VII)+(X) As a % of (A+B+C2)	(XII)		(XIII)		(XIV)	
1	Institutions																	
(a)	Mutual Fund	1	27	0	0	27	0.00	27	0	27	0.00	0	0.00	0	0	NA	NA	27
(b)	Venture Capital Funds	0	0	0	0	0	0.00	0	0	0	0.00	0	0.00	0	0	NA	NA	0
(c)	Alternate Investment Funds	0	0	0	0	0	0.00	0	0	0	0.00	0	0.00	0	0	NA	NA	0
(d)	Foreign Venture Capital Investors	0	0	0	0	0	0.00	0	0	0	0.00	0	0.00	0	0	NA	NA	0
(e)	Foreign Portfolio Investor	1	50000	0	0	50000	0.09	50000	0	50000	0.09	0	0.09	0	0	NA	NA	50000
(f)	Financial Institutions / Banks	2	164	0	0	164	0.00	164	0	164	0.00	0	0.00	0	0	NA	NA	164
(g)	Insurance Companies	2	187996	0	0	187996	0.33	187996	0	187996	0.33	0	0.33	0	0	NA	NA	187996
(h)	Provident Funds/ Pension Funds	0	0	0	0	0	0.00	0	0	0	0.00	0	0.00	0	0	NA	NA	0
(i)	Any Other (Specify)	0	0	0	0	0	0.00	0	0	0	0.00	0	0.00	0	0	NA	NA	0
	Sub Total (B)(1)	6	238187	0	0	238187	0.41	238187	0	238187	0.41	0	0.41	0	0	NA	NA	238187
2	Central Government/ State Government(s)/ President of India																	
	Sub Total (B)(2)	0	0	0	0	0	0.00	0	0	0	0.00	0	0.00	0	0	NA	NA	0
3	Non-Institutions																	
(a)	Individuals		0	0										0		NA	NA	
	i. Individual shareholders holding nominal share capital up to Rs. 2 lakhs.	15938	3838484	0	0	3838484	6.67	3838484	0	3838484	6.67	0	6.67	0	0	NA	NA	3797794
	ii. Individual shareholders holding nominal share capital in excess of Rs. 2 lakhs.	29	4957249	0	0	4957249	8.61	4957249	0	4957249	8.61	0	8.61	0	0	NA	NA	4957249
	Kapil N Gupta		1970000	0	0	1970000	3.42	1970000	0	1970000	3.42	0	3.42	0	0	NA	NA	1970000
	Shilpa Malik		626530	0	0	626530	1.09	626530	0	626530	1.09	0	1.09	0	0	NA	NA	626530
(b)	NBFCs registered with RBI	0	0	0	0	0	0.00	0	0	0	0.00	0	0.00	0	0	NA	NA	0
	Trust Employee	0	0	0	0	0	0.00	0	0	0	0.00	0	0.00	0	0	NA	NA	0
(d)	Overseas Depositories(holding DRs) (balancing figure)	0	0	0	0	0	0.00	0	0	0	0.00	0	0.00	0	0	NA	NA	0
(e)	Any Other (Specify)	778	7327051	0	0	7327051	12.73	7327051	0	7327051	12.73	0	12.73	0	0	NA	NA	7326908
	Hindu Undivided Family	293	167959	0	0	167959	0.29	167959	0	167959	0.29	0	0.29	0	0	NA	NA	167959
	Non Resident Indians (Non Repat)	95	21291	0	0	21291	0.04	21291	0	21291	0.04	0	0.04	0	0	NA	NA	21291
	Other Directors / Relatives	1	41025	0	0	41025	0.07	41025	0	41025	0.07	0	0.07	0	0	NA	NA	41025
	Non Resident Indians (Repat)	116	45977	0	0	45977	0.08	45977	0	45977	0.08	0	0.08	0	0	NA	NA	45977
	Clearing Member	70	163773	0	0	163773	0.28	163773	0	163773	0.28	0	0.28	0	0	NA	NA	163773
	Bodies Corporate	203	6887026	0	0	6887026	11.97	6887026	0	6887026	11.97	0	11.97	0	0	NA	NA	6886883
	Ishbhoomi Fabtraders Pvt Ltd	1	4096745	0	0	4096745	7.12	4096745	0	4096745	7.12	0	7.12	0	0	NA	NA	4096745
	Genil Comtrade Pvt Ltd	1	1097250	0	0	1097250	1.91	1097250	0	1097250	1.91	0	1.91	0	0	NA	NA	1097250
	Sub Total (B)(3)	16745	16122784	0	0	16122784	28.02	16122784	0	16122784	28.02	0	28.02	0	0	NA	NA	16081951
	Total Public Shareholding (B)= (B)(1)+(B)(2)+(B)(3)	16751	16360971	0	0	16360971	28.43	16360971	0	16360971	28.43	0	28.43	0	0	NA	NA	16320138

Details of the shareholders acting as persons in Concert including their Shareholding (No. and %):

No. of shareholders	1
---------------------	---

Details of Shares which remain unclaimed may be given hear along with details such as number of shareholders, outstanding shares held in demat/unclaimed suspense account, voting rights which are froz

Note :

(1) PAN would not be displayed on website of Stock Exchange(s).

(2) The above format needs to disclose name of all holders holding more than 1% of total number of shares

(3) W.r.t. the information pertaining to Depository Receipts, the same may be disclosed in the respective columns to the extent information available and the balance to be disclosed as held by custodian.



Future Market Networks Limited
Table IV - Statement showing shareholding pattern of the Non Promoter- Non Public shareholder

Category & Name of the shareholders	Nos. of shareholders	No. of fully paid up equity shares held	Partly paid-up equity shares held	No. of shares underlying Depository Receipts	Total nos. shares held	Shareholding % calculated as per SCRR, 1957 As a % of (A+B+C2)	Number of Voting Rights held in each class of securities				No. of Shares Underlying Outstanding convertible securities (including Warrants)	Shareholding, as a % assuming full conversion of convertible securities (as a percentage of diluted share capital)	Number of Locked in shares		Number of Shares pledged or otherwise encumbered		Number of equity shares held in dematerialised form
							No of Voting Rights			Total as a % of (A+B+C)			No. (a)	As a % of total Shares held(b)	No. (a)	As a % of total Shares held(b)	
							Class eg: X	Class eg: y	Total								
(I)	(III)	(IV)	(V)	(VI)	(VII) = (IV)+(V)+(VI)	(VIII) As a % of (A+B+C2)	(IX)				(X)	(XI)= (VII)+(X) As a % of (A+B+C2)	(XII)		(XIII)		(XIV)
1 Custodian/DR Holder	0	0	0	0	0	0.00	0	0	0	0	0	0.00	0	0.00	NA	NA	0
2 Employee Benefit Trust (under SEBI (Share based Employee Benefit) Regulations, 2014)	0	0	0	0	0	0.00	0	0	0	0	0	0.00	0	0.00	NA	NA	0
Total Non-Promoter- Non Public Shareholding (C)= (C)(1)+(C)(2)	0	0	0	0	0	0.00	0	0	0	0	0	0.00	0	0.00	NA	NA	0

Note :

(1) PAN would not be displayed on website of Stock Exchange(s).

(2) The above format needs to disclose name of all holders holding more than 1% of total number of shares

(3) W.r.t. the information pertaining to Depository Receipts, the same may be disclosed in the respective columns to the extent information available and the balance to be disclosed as held by custodian.



Table V - Significant Beneficial Owner

Sr. No.	Details of the SBO				Details of the registered owner				Details of holding/exercise of right of the SBO in the reporting company, whether direct or indirect*:					Date of creation/acquisition of significant beneficial interest
	Name	Passport No. in case of a foreign national	Nationality	Nationality (Applicable in case of Any other is selected)	Name	Passport No. in case of a foreign national	Nationality	Nationality (Applicable in case of Any other is selected)	Whether by virtue of:					
									shares	Voting rights	Rights on distributable dividend or any other distribution	Exercise of control	Exercise of significant influence	
1	Kishore Biyani	NA	India	NA	Future Corporate Resources Private Limited	NA	India	NA	0	0	0	No	Yes	31/03/2017

The image shows a handwritten signature in blue ink over a circular blue stamp. The stamp contains the text "Future Networks Limited" around the top edge and "Mumbai" in the center.

Pre-Merger Shareholding Pattern

Shareholding Pattern under Regulation 31 of SEBI (Listing Obligations and Disclosure Requirements)		
1	Name of Listed Entity: Future Retail Limited	
2	Scrip Code/Name of Scrip/Class of Security: 540064 / FRETAIL / Equity Shares	
3	Share Holding Pattern Filed under: Reg. 31(1)(a)/Reg. 31(1)(b)/Reg.31(1)(c)	31(1)(b)
a.	If under 31(1)(b) then indicate the report for	NA
b.	If under 31(1)(c) then indicate date of allotment/extinguishment	29-Aug-20
4	Declaration: The Listed entity is required to submit the following declaration to the extent of submission of information:-	

Sl. No.	Particulars	Yes*	No*
1	Whether the Listed Entity has issued any partly paid up shares?	-	No
2	Whether the Listed Entity has issued any Convertible Securities or Warrants?	-	No
3	Whether the Listed Entity has any shares against which depository receipts are issued?	-	No
4	Whether the Listed Entity has any shares in locked-in?	Yes	-
5	Whether any shares held by promoters are pledge or otherwise encumbered?	Yes	-

NOTE: Post merger shareholding pattern is not applicable as the company will be merged with Future Enterprises Limited

*** If the Listed Entity selects the option 'No' for the questions above, the columns for the partly paid up shares, Outstanding Convertible Securities/Warrants, depository receipts, locked-in shares, No of shares pledged or otherwise encumbered by promoters, as applicable, shall not be displayed at the time of dissemination on the Stock Exchange website. Also wherever there is 'No' declared by Listed Entity in above table the values will be considered as 'Zero' by default on submission of the format of holding of specified securities.**

Note - The shareholding pattern is based on the BENPOS of the company as on August 28, 2020. The same is subject to change on account of invocation of pledges by the lenders between August 28, 2020 and the Record Date.

FOR FUTURE RETAIL LIMITED

Virendra Samani

VIRENDRA SAMANI
COMPANY SECRETARY



Future Retail Limited
Table I - Summary Statement holding of specified securities

Category	Category of shareholder	Number of shareholders	No. of fully paid up equity shares held	No. of Partly paid-up equity shares held	No. of shares underlying Depository Receipts	Total nos. shares held	Shareholding as a % of total no. of shares (calculated as per SCRR, 1957)	Number of Voting Rights held in each class of securities			No. of Shares Underlying Outstanding convertible securities (including Warrants)	Shareholding, as a % assuming full conversion of convertible securities (as a percentage of diluted share capital)	Number of Locked in shares		Number of Shares pledged or otherwise encumbered		Number of equity shares held in dematerialised form	
								No of Voting Rights					Total as a % of (A+B+C)	No. (a)	As a % of total Shares held(b)	No. (a)		As a % of total Shares held(b)
								Class eg: X	Class eg: y	Total								
(I)	(II)	(III)	(IV)	(V)	(VI)	(VII) = (IV)+(V)+ (VI)	(VIII) As a % of (A+B+C2)	(IX)			(X)	(XI) = (VII)+(X) As a % of (A+B+C2)	(XII)		(XIII)		(XIV)	
(A)	Promoter & Promoter Group	12	214093716	0	0	214093716	39.49	214093716	0	214093716	39.49	0	39.49	53270247	24.88	157303061	73.47	214093716
(B)	Public	229981	328108683	0	0	328108683	60.51	328108683	0	328108683	60.51	0	60.51	0	0.00	NA	NA	327136141
(C)	Non Promoter - Non Public																	
(C1)	Shares Underlying DRs	0	0	0	0	0	0.00	0	0	0	0.00	0	0.00	0	0.00	NA	NA	0
(C2)	Shares Held By Employee Trust	0	0	0	0	0	0.00	0	0	0	0.00	0	0.00	0	0.00	NA	NA	0
Total		229993	542202399	0	0	542202399	100.00	542202399	0	542202399	100.00	0	100.00	53270247	9.82	157303061	29.01	541229857

FOR FUTURE RETAIL LIMITED


VIRENDRA SAMANI
 COMPANY SECRETARY


Future Retail Limited

Table II - Statement showing shareholding pattern of the Promoter and Promoter Group

	Category & Name of the shareholders	Nos. of shareholders	No. of fully paid up equity shares held	Partly paid-up equity shares held	No. of shares underlying Depository Receipts	Total nos. shares held	Shareholding % calculated as per SCRR, 1957 As a % of (A+B+C2)	Number of Voting Rights held in each class of securities			No. of Shares Outstanding convertible securities (including Warrants) (@)	Shareholding , as a % assuming full conversion of convertible securities (as a percentage of diluted share capital)	Number of Locked in shares		Number of Shares pledged or otherwise encumbered#		Number of equity shares held in dematerialised form	
								No of Voting Rights					Total as a % of (A+B+C)	No. (a)	As a % of total Shares held(b)	No. (a)		As a % of total Shares held(b)
								Class eg: X	Class eg: y	Total								
(I)	(III)	(IV)	(V)	(VI)	(VII) = (IV)+(V)+ (VI)	(VIII) As a % of (A+B+C2)	(IX)			(X)	(XI)= (VII)+(X) As a % of (A+B+C2)	(XII)		(XIII)		(XIV)		
1	Indian																	
(a)	Individuals / Hindu Undivided Family	9	88115	0	0	88115	0.02	88115	0	88115	0.02	0	0.02	0	0.00	0	0.00	88115
	Ashni Kishore Biyani	1	71147	0	0	71147	0.01	71147	0	71147	0.01	0	0.01	0	0.00	0	0.00	71147
	Anil Biyani	1	2121	0	0	2121	0.00	2121	0	2121	0.00	0	0.00	0	0.00	0	0.00	2121
	Gopikishan Biyani	1	2121	0	0	2121	0.00	2121	0	2121	0.00	0	0.00	0	0.00	0	0.00	2121
	Kishore Biyani	1	2121	0	0	2121	0.00	2121	0	2121	0.00	0	0.00	0	0.00	0	0.00	2121
	Laxminarayan Biyani	1	2121	0	0	2121	0.00	2121	0	2121	0.00	0	0.00	0	0.00	0	0.00	2121
	Rakesh Biyani	1	2121	0	0	2121	0.00	2121	0	2121	0.00	0	0.00	0	0.00	0	0.00	2121
	Sunil Biyani	1	2121	0	0	2121	0.00	2121	0	2121	0.00	0	0.00	0	0.00	0	0.00	2121
	Vijay Biyani	1	2121	0	0	2121	0.00	2121	0	2121	0.00	0	0.00	0	0.00	0	0.00	2121
	Vivek Biyani	1	2121	0	0	2121	0.00	2121	0	2121	0.00	0	0.00	0	0.00	0	0.00	2121
(b)	Central Government / State Government(s)	0	0	0	0	0	0.00	0	0	0	0.00	0	0.00	0	0.00	0	0.00	0
(c)	Financial Institutions / Banks	0	0	0	0	0	0.00	0	0	0	0.00	0	0.00	0	0.00	0	0.00	0
(d)	Any Other (Specify)																	
	Bodies Corporate	3	214005601	0	0	214005601	39.47	214005601	0.00	214005601	39.47	0	39.47	53270247	100.00	157303061	97.87	214005601
	Future Corporate Resources Private Limited	1	160734354	0	0	160734354	29.64	160734354	0	160734354	29.64	0	29.64	0	0.00	157303061	97.87	160734354
	Future Coupons Private Limited (f/k/a Future Coupons Limited)	1	53270247	0	0	53270247	9.82	53270247	0	53270247	9.82	0	9.82	53270247	100.00	0	0.00	53270247
	Ryka Commercial Ventures Private Limited		0	0	0	0	0.00	0	0	0	0.00	0	0.00	0	0.00	0	0.00	0
	Future Capital Investment Private Limited		0	0	0	0	0.00	0	0	0	0.00	0	0.00	0	0.00	0	0.00	0
	Akar Estate And Finance Private Limited	1	1000	0	0	1000	0.00	1000	0	1000	0.00	0	0.00	0	0.00	0	0.00	1000
	Trust	0	0	0	0	0	0.00	0	0	0	0.00	0	0.00	0	0.00	0	0.00	0
	Retail Trust (^)		0	0	0	0	0.00	0	0	0	0.00	0	0.00	0	0.00	0	0.00	0
	Lifestyle Trust (^)		0	0	0	0	0.00	0	0	0	0.00	0	0.00	0	0.00	0	0.00	0
	Consumer Goods Trust (^)		0	0	0	0	0.00	0	0	0	0.00	0	0.00	0	0.00	0	0.00	0
	Sub Total (A)(1)	12	214093716	0	0	214093716	39.49	214093716	0	214093716	39.49	0	39.49	53270247	24.88	157303061	73.47	214093716
2	Foreign																	
(a)	Individuals (Non-Resident Individuals / Foreign Individuals)	0	0	0	0	0	0.00	0	0	0	0.00	0	0.00	0	0.00	0	0.00	0
(b)	Government	0	0	0	0	0	0.00	0	0	0	0.00	0	0.00	0	0.00	0	0.00	0
(c)	Institutions	0	0	0	0	0	0.00	0	0	0	0.00	0	0.00	0	0.00	0	0.00	0
(d)	Foreign Portfolio Investor	0	0	0	0	0	0.00	0	0	0	0.00	0	0.00	0	0.00	0	0.00	0
(e)	Any Other (Specify)	0	0	0	0	0	0.00	0	0	0	0.00	0	0.00	0	0.00	0	0.00	0
	Sub Total (A)(2)	0	0	0	0	0	0.00	0	0	0	0.00	0	0.00	0	0.00	0	0.00	0
	Total Shareholding Of Promoter And Promoter Group (A)= (A)(1)+(A)(2)	12	214093716	0	0	214093716	39.49	214093716	0	214093716	39.49	0	39.49	53270247	24.88	157303061	73.47	214093716

(#)The details of encumbrances is shown as per disclosure made by Future Corporate Resources Private Limited pursuant to the SEBI (Substantial Acquisition of Shares and Takeovers) Regulations, 2011 in terms of revised definition of "Encumbrance".

(^*) As per disclosures under the SEBI (Substantial Acquisition of Shares and Takeovers) Regulations, 2011, furnished by the Promoters / PACs.

Note:

(1) PAN would not be displayed on website of Stock Exchange(s)

(2) The term 'Encumbrance' has the same meaning as assigned under regulation 28(3) of SEBI (Substantial Acquisition of Shares and Takeovers) Regulations, 2011.



Future Retail Limited

Table III - Statement showing shareholding pattern of the Public shareholder

Sl.No.	Category & Name of the shareholders	Nos. of shareholders	No. of fully paid up equity shares held	Partly paid-up equity shares held	No. of shares underlying Depository Receipts	Total nos. shares held	Shareholding % calculated as per SCRR, 1957 As a % of (A+B+C2)	Number of Voting Rights held in each class of securities			No. of Shares Underlying Outstanding convertible securities (including Warrants)	Shareholding, as a % assuming full conversion of convertible securities (as a percentage of diluted share capital)	Number of Locked in shares		Number of Shares pledged or otherwise encumbered		Number of equity shares held in dematerialised form	
								No of Voting Rights					Total as a % of (A+B+C)	No. (a)	As a % of total Shares held(b)	No. (a)		As a % of total Shares held(b)
								Class eg: X	Class eg: y	Total								
	(I)	(III)	(IV)	(V)	(VI)	(VII) = (IV)+(V)+(VI)	(VIII) As a % of (A+B+C2)	(IX)			(X)	(XI) = (VII)+(X) As a % of (A+B+C2)	(XII)		(XIII)		(XIV)	
1	Institutions																	
(a)	Mutual Fund	14	11391561	0	0	11391561	2.10	11391561	0	11391561	2.10	0	2.10	0	0.00	NA	NA	11391561
	IDFC Sterling Equity Fund		8025961	0	0	8025961	1.48	8025961	0	8025961	1.48	0	1.48	0	0.00	NA	NA	8025961
(b)	Venture Capital Funds	1	23157143	0	0	23157143	4.27	23157143	0	23157143	4.27	0	4.27	0	0.00	NA	NA	23157143
	PI Opportunities Fund I		23157143	0	0	23157143	4.27	23157143	0	23157143	4.27	0	4.27	0	0.00	NA	NA	23157143
(c)	Alternate Investment Funds	5	11417729	0	0	11417729	2.11	11417729	0	11417729	2.11	0	2.11	0	0.00	NA	NA	11417729
	Pioneer Investment Fund		7142857	0	0	7142857	1.32	7142857	0	7142857	1.32	0	1.32	0	0.00	NA	NA	7142857
(d)	Foreign Venture Capital Investors	0	0	0	0	0	0.00	0	0	0	0.00	0	0.00	0	0.00	NA	NA	0
(e)	Foreign Portfolio Investor	102	51228346	0	0	51228346	9.45	51228346	0	51228346	9.45	0	9.45	0	0.00	NA	NA	51228346
	Government Pension Fund Global		11857675	0	0	11857675	2.19	11857675	0	11857675	2.19	0	2.19	0	0.00	NA	NA	11857675
	WGI Emerging Markets Smaller Companies Fund, LLC		6825932	0	0	6825932	1.26	6825932	0	6825932	1.26	0	1.26	0	0.00	NA	NA	6825932
(f)	Financial Institutions / Banks	6	2565449	0	0	2565449	0.47	2565449	0	2565449	0.47	0	0.47	0	0.00	NA	NA	2565449
(g)	Insurance Companies	15	208014	0	0	208014	0.04	208014	0	208014	0.04	0	0.04	0	0.00	NA	NA	208014
(h)	Provident Funds/ Pension Funds	0	0	0	0	0	0.00	0	0	0	0.00	0	0.00	0	0.00	NA	NA	0
(i)	Any Other (Specify)	0	0	0	0	0	0.00	0	0	0	0.00	0	0.00	0	0.00	NA	NA	0
	Sub Total (B)(1)	143	99968242	0	0	99968242	18.44	99968242	0	99968242	18.44	0	18.44	0	0.00	NA	NA	99968242
2	Central Government/ State Government(s)/ President of India						0.00				0.00		0.00					0
	Sub Total (B)(2)	0	0	0	0	0	0.00	0	0	0	0.00	0	0.00	0	0.00	NA	NA	0
3	Non-Institutions	0	0	0	0	0	0.00	0	0	0	0.00	0	0.00	0	0.00	NA	NA	0
(a)	Individuals	224018	75079834	0	0	75079834	13.85	75079834	0	75079834	13.85	0	13.85	0	0.00	NA	NA	74111902
	i. Individual shareholders holding nominal share capital up to Rs. 2 lakhs.	223995	70812347	0	0	70812347	13.06	70812347	0	70812347	13.06	0	13.06	0	0.00	NA	NA	69844415
	ii. Individual shareholders holding nominal share capital in excess of Rs. 2 lakhs.	23	4267487	0	0	4267487	0.79	4267487	0	4267487	0.79	0	0.79	0	0.00	NA	NA	4267487
(b)	NBFCs registered with RBI	3	33301	0	0	33301	0.01	33301	0	33301	0.01	0	0.01	0	0.00	NA	NA	33301
(c)	Employee Trusts	0	0	0	0	0	0.00	0	0	0	0.00	0	0.00	0	0.00	NA	NA	0
(d)	Overseas Depositories(holding DRs) (balancing figure)	0	0	0	0	0	0.00	0	0	0	0.00	0	0.00	0	0.00	NA	NA	0
(e)	Any Other (Specify)	5817	153027306	0	0	153027306	28.22	153027306	0	153027306	28.22	0	28.22	0	0.00	NA	NA	153022696
	Trusts	4	949	0	0	949	0.00	949	0	949	0.00	0	0.00	0	0.00	NA	NA	949
	Foreign Nationals	1	100	0	0	100	0.00	100	0	100	0.00	0	0.00	0	0.00	NA	NA	100
	Hindu Undivided Family	1715	1354945	0	0	1354945	0.25	1354945	0	1354945	0.25	0	0.25	0	0.00	NA	NA	1354935
	Non Resident Indians (Non Repat)	808	860163	0	0	860163	0.16	860163	0	860163	0.16	0	0.16	0	0.00	NA	NA	860163
	Non Resident Indians (Repat)	1723	1725334	0	0	1725334	0.32	1725334	0	1725334	0.32	0	0.32	0	0.00	NA	NA	1723134
	Foreign Portfolio Investor (Individual)	1	1600	0	0	1600	0.00	1600	0	1600	0.00	0	0.00	0	0.00	NA	NA	1600
	Clearing Member	720	15411254	0	0	15411254	2.84	15411254	0	15411254	2.84	0	2.84	0	0.00	NA	NA	15411254
	Directors & Relatives	1	25000	0	0	25000	0.00	25000	0	25000	0.00	0	0.00	0	0.00	NA	NA	25000
	Bodies Corporate	844	133647961	0	0	133647961	24.65	133647961	0	133647961	24.65	0	24.65	0	0.00	NA	NA	133645561
	IDBI Trusteeship Services Limited		40415644	0	0	40415644	7.45	40415644	0	40415644	7.45	0	7.45	0	0.00	NA	NA	40415644
	Bennett, Coleman And Company Limited		30503593	0	0	30503593	5.63	30503593	0	30503593	5.63	0	5.63	0	0.00	NA	NA	30503593
	Heritage Foods Limited		17847420	0	0	17847420	3.29	17847420	0	17847420	3.29	0	3.29	0	0.00	NA	NA	17847420
	Brand Equity Treaties Limited		13461538	0	0	13461538	2.48	13461538	0	13461538	2.48	0	2.48	0	0.00	NA	NA	13461538
	Bharti Enterprises (Holding) Private Limited		10337060	0	0	10337060	1.91	10337060	0	10337060	1.91	0	1.91	0	0.00	NA	NA	10337060
	Tata Capital Financial Services Limited		5583391	0	0	5583391	1.03	5583391	0	5583391	1.03	0	1.03	0	0.00	NA	NA	5583391
	Sub Total (B)(3)	229838	228140441	0	0	228140441	42.08	228140441	0	228140441	42.08	0	42.08	0	0.00	NA	NA	227167899
	Total Public Shareholding (B) = (B)(1)+(B)(2)+(B)(3)	229981	328108683	0	0	328108683	60.51	328108683	0	328108683	60.51	0	60.51	0	0.00	NA	NA	327136141

Details of the shareholders acting as persons in Concert including their Shareholding (No. and %):

Sl. No.	Name of Public Shareholder	% holding
1	Bennett, Coleman & Company Limited acting with the following PAC's: Brand Equity Treaties Limited Vardhaman Publishers Limited Dharmayug Investments Limited	#REF!
2	PI Opportunities Fund I acting with Pioneer Investment Fund (PAC)	#REF!

Details of Shares which remain unclaimed may be given here along with details such as number of shareholders, outstanding shares held in demat/unclaimed suspense account, voting rights which are frozen etc.

No. of shareholders
184

Note:

(1) PAN would not be displayed on website of Stock Exchange(s).

(2) The above format needs to be disclosed along with the name of following persons: Institutions/Non Institutions holding more than 1% of total number of shares

(3) W.r.t. the information pertaining to Depository Receipts, the same may be disclosed in the respective columns to the extent information available and the balance to be disclosed as held by custodian.



Future Retail Limited
Table IV - Statement showing shareholding pattern of the Non Promoter- Non Public shareholder

Category & Name of the shareholders	Nos. of shareholders	No. of fully paid up equity shares held	Partly paid-up equity shares held	No. of shares underlying Depository Receipts	Total nos. shares held	Shareholding % calculated as per SCRR, 1957 As a % of (A+B+C2)	Number of Voting Rights held in each class of securities			No. of Shares Underlying Outstanding convertible securities	Shareholding, as a % assuming full conversion of convertible securities (as a percentage of diluted share capital)	Number of Locked in shares		Number of Shares pledged or otherwise encumbered		Number of equity shares held in dematerialised form	
							No of Voting Rights					Total as a % of (A+B+C)	No. (a)	As a % of total Shares held(b)	No. (a)		As a % of total Shares held(b)
							Class eg: x	Class eg: y	Total								
(I)	(III)	(IV)	(V)	(VI)	(VII) = (IV)+(V)+(VI)	(VIII) As a % of (A+B+C2)	(IX)			(X)	(XI)= (VII)+(X) As a % of (A+B+C2)	(XII)	(XIII)		(XIV)		
1 Custodian/DR Holder	0	0	0	0	0	0	0	0	0	0	0	0	0	0	NA	NA	0
2 Employee Benefit Trust (under SEBI (Share based Employee Benefit) Regulations, 2014)	0	0	0	0	0	0	0	0	0	0	0	0	0	0	NA	NA	0
Total Non-Promoter- Non Public Shareholding (C)= (C)(1)+(C)(2)	0	0	0	0	0	0	0	0	0	0	0	0	0	0	NA	NA	0

Note :

(1) PAN would not be displayed on website of Stock Exchange(s).

(2) The above format needs to disclose name of all holders holding more than 1% of total number of shares

(3) W.r.t. the information pertaining to Depository Receipts, the same may be disclosed in the respective columns to the extent information available and the balance to be disclosed as held by custodian.



Future Retail Limited

Table V - Statement showing details of significant beneficial owners (SBOs)

Sr. No.	Details of the SBO				Details of the registered owner				Details of holding/ exercise of right of the SBO in the reporting company, whether direct or indirect:					Date of creation / acquisition of significant beneficial interest
	Name	Passport No. in case of a foreign national	Nationality	Nationality (Applicable in case of Any other is selected)	Name	Passport No. in case of a foreign national	Nationality	Nationality (Applicable in case of Any other is selected)	Whether by virtue of:					
									Shares	Voting rights	Rights on distributable dividend or any other distribution	Exercise of control	Exercise of significant influence	
Significant Beneficial Owner														
1	Kishore Biyani	N.A.	India		Future Corporate Resources Private Limited	N.A.	India		0	0		No	Yes	31-03-2017



Pre-Merger Shareholding Pattern

Shareholding Pattern under Regulation 31 of SEBI (Listing Obligations and Disclosure Requirements) Regulations, 2015

1.	Name of Listed Entity: Future Supply Chain Solutions Limited
2.	Scrip Code/Name of Scrip/Class of Security: BSE: 540798; NSE: FSC
3.	Share Holding Pattern Filed under: Reg.31(1)(b):
	a. If under 31(1)(b) then indicate the report date - 29 August 2020
	b. If under 31(1)(c) then indicate date of allotment/extinguishment
4.	Declaration: The Listed entity is required to submit the following declaration to the extent of submission of information:-

	Particulars	Yes*	No*
1	Whether the Listed Entity has issued any partly paid up shares?		No
2	Whether the Listed Entity has issued any Convertible Securities or Warrants?		No
3	Whether the Listed Entity has any shares against which depository receipts are issued?		No
4	Whether the Listed Entity has any shares in locked-in?	Yes	
5	Whether any shares held by promoters are pledge or otherwise encumbered?	Yes	
6	Whether Company has equity shares with differential voting rights?		No
7	Whether the listed entity has significant beneficial owner	Yes	

NOTE: Post merger shareholding pattern is not applicable as the company will be merged with Future Enterprises Limited

* If the Listed Entity selects the option 'No' for the questions above, the columns for the partly paid up shares, Outstanding Convertible Securities/Warrants, depository receipts, locked-in shares, No of shares pledged or otherwise encumbered by promoters, as applicable, shall not be displayed at the time of dissemination on the Stock Exchange website. Also wherever there is 'No' declared by Listed Entity in above table the values will be considered as 'Zero' by default on submission of the format of holding of specified securities.

Note: The pre-scheme shareholding pattern of the Company is based on the BENPOS of the Company as on August 28, 2020.

Kindly note that subsequent to August 28, 2020, there has been an invocation of pledge by the lenders with respect to some of the shares held by Ritvika Trading Pvt Ltd (a subsidiary of Future Enterprises Limited('FEL')) in the Company pursuant to which 1,07,50,000 shares in the Company were transferred to the lenders. Said shares were earlier considered as cross-holding and were considered to be cancelled and no shares were to be issued against the same by FEL. However the same would now be considered for issuing shares as consideration pursuant to the Scheme. Further, subject to fluctuations in the market price of the shares in future, the possibility of further invocation of pledges in the case of the Company cannot be ruled out and hence the number of shares considered as cross-holding may stand reduced and the number of shares to be issued as consideration pursuant to the Scheme could increase.

Further, the number of shares to be issued as consideration pursuant to the Scheme is the number based on the shareholding pattern of the Company as on August 28, 2020. The final consideration to be discharged by FEL by issue of equity shares may fluctuate in the circumstances mentioned above, and would be crystallised basis the shareholding pattern of the Company on the Record Date.



San. K. S.

Future Supply Chain Solutions Limited
Table I - Summary Statement holding of specified securities

Category	Category of shareholder	Nos. of shareholders	No. of fully paid up equity shares held	No. of Partly paid-up equity shares held	No. of shares underlying Depository Receipts	Total nos. shares held	Shareholding as a % of total no. of shares (calculated as per SCRR, 1957)	Number of Voting Rights held in each class of securities			No. of Shares Underlying Outstanding convertible securities (including Warrants)	Shareholding, as a % assuming full conversion of convertible securities (as a percentage of diluted share capital)	Number of Locked in shares		Number of Shares pledged or otherwise encumbered		Number of equity shares held in dematerialised form	
								No of Voting Rights					Total as a % of (A+B+C)	No. (a)	As a % of total Shares held(b)	No. (a)		As a % of total Shares held(b)
								Class eg: X	Class eg: y	Total								
(I)	(II)	(III)	(IV)	(V)	(VI)	(VII) = (IV)+(V)+	(VIII) As a %	(IX)			(X)	(XI)= (VII)+(X) As a %	(XII)		(XIII)		(XIV)	
(A)	Promoter & Promoter Group	6	21015917	0	0	21015917	47.89	21015917	0	21015917	47.89	0	8011248	38.12	20515817	97.62	21015917	
(B)	Public	38301	22867681	0	0	22867681	52.11	22867681	0	22867681	52.11	0	9652825	42.21	NA	NA	22867675	
(C)	Non Promoter - Non Public				0				0			0		0	NA	NA		
(C1)	Shares Underlying DRs	0	0	0	0	0	0.00	0	0	0	0	0	0	0	NA	NA	0	
(C2)	Shares Held By Employee Trust	0	0	0	0	0	0.00	0	0	0	0	0	0	0	NA	NA	0	
	Total	38307	43883598	0	0	43883598	100.00	43883598	0	43883598	100.00	0	17664073	40.25	20515817	46.75	43883592	



San. K. S.

Future Supply Chain Solutions Limited
Table II - Statement showing shareholding pattern of the Promoter and Promoter Group

	Category & Name of the shareholders	Nos. of shareholders	No. of fully paid up equity shares held	Partly paid-up equity shares held	No. of shares underlying Depository Receipts	Total nos. shares held	Shareholding % calculated as per SCRR, 1957 As a % of (A+B+C2)	Number of Voting Rights held in each class of securities			No. of Shares Underlying Outstanding convertible securities (including Warrants)	Shareholding , as a % assuming full conversion of convertible securities (as a percentage of diluted share capital)	Number of Locked in shares		Number of Shares pledged or otherwise encumbered		Number of equity shares held in dematerialised form	
								No of Voting Rights					Total as a % of (A+B+C)	No. (a)	As a % of total Shares held(b)	No. (a)		As a % of total Shares held(b)
								Class eg: X	Class eg: y	Total								
	(I)	(III)	(IV)	(V)	(VI)	(VII) = (IV)+(V)+	(VIII) As a % of	(IX)			(X)	(XI)= (VII)+(X) As a	(XII)		(XIII)		(XIV)	
1	Indian																	
(a)	Individuals / Hindu Undivided Family	2	200	0	0	200	0.00	200	0	200	0.00	0	0.00	0	0.00	0	0.00	200
	Kishore Biyani	1	100	0	0	100	0.00	100	0	100	0.00	0	0.00	0	0.00	0	0.00	100
	Santosh Biyani	1	100	0	0	100	0.00	100	0	100	0.00	0	0.00	0	0.00	0	0.00	100
(b)	Central Government / State Government(s)	0	0	0	0	0	0.00	0	0	0	0.00	0	0.00	0	0.00	0	0.00	0
(c)	Financial Institutions / Banks	0	0	0	0	0	0.00	0	0	0	0.00	0	0.00	0	0.00	0	0.00	0
(d)	Any Other (Specify)	4	21015717	0	0	21015717	47.89	21015717	0	21015717	47.89	0	47.89	8011248	38.12	20515817	97.62	21015717
	Bodies Corporate																	
	Future Enterprises Limited	1	100	0	0	100	0.00	100	0	100	0.00	0	0.0	0	0	0	0	100
	Persons Acting In Concert																	
	Future Corporate Resources Private Limited	1	499700	0	0	499700	1.14	499700	0	499700	1.14	0	1.14	0	0	0	0	499700
	Ritvika Trading Private Limited	1	20515817	0	0	20515817	46.75	20515817	46.75	20515817	46.75	0	46.75	8011248	39.05	20515817	100	20515817
	Future Retail Limited	1	100	0	0	100	0.00	100	0	100	0.00	0	0.00	0	0	0	0	100
	Infra Trust		0	0	0	0	0	0	0	0	0	0	0	0	0	0	0	0
	Retail Trust		0	0	0	0	0	0	0	0	0	0	0	0	0	0	0	0
	Sub Total (A)(1)	6	21015917	0	0	21015917	47.89	21015917	0	21015917	47.89	0	47.89	8011248	38.12	20515817	97.62	21015917
2	Foreign																	
(a)	Individuals (Non-Resident Individuals / Foreign Individuals)	0	0	0	0	0	0	0	0	0	0	0	0	0	0	0	0	0
(b)	Government	0	0	0	0	0	0	0	0	0	0	0	0	0	0	0	0	0
(c)	Institutions	0	0	0	0	0	0	0	0	0	0	0	0	0	0	0	0	0
(d)	Foreign Portfolio Investor	0	0	0	0	0	0	0	0	0	0	0	0	0	0	0	0	0
(e)	Any Other (Specify)	0	0	0	0	0	0	0	0	0	0	0	0	0	0	0	0	0
	Sub Total (A)(2)	0	0	0	0	0	0	0	0	0	0	0	0	0	0	0	0	0
	Total Shareholding Of Promoter And Promoter Group (A)= (A)(1)+(A)(2)	6	21015917	0	0	21015917	47.89	21015917	0	21015917	47.89	0	47.89	8011248	38.12	20515817	97.62	21015917

Details of Shares which remain unclaimed may be given hear along with details such as number of shareholders, outstanding shares held in demat/unclaimed suspense account, voting rights which are frozen etc.

None

Note :

(1) PAN would not be displayed on website of Stock Exchange(s)

(2) The term 'Encumbrance' has the same meaning as assigned under regulation 28(3) of SEBI (Substantial Acquisition of Shares and Takeovers) Regulations, 2011.



San. K. S.

Future Supply Chain Solutions Limited

Table III - Statement showing shareholding pattern of the Public shareholder

	Category & Name of the shareholders	Nos. of shareholders	No. of fully paid up equity shares held	Partly paid-up equity shares held	No. of shares underlying Depository Receipts	Total nos. shares held	Shareholding % calculated as per SCRR, 1957 As a % of (A+B+C2)	Number of Voting Rights held in each class of securities			No. of Shares Underlying Outstanding convertible securities (including Warrants)	Shareholding, as a % assuming full conversion of convertible securities (as a percentage of diluted share capital)	Number of Locked in shares		Number of Shares pledged or otherwise encumbered		Number of equity shares held in dematerialised form	
								No of Voting Rights					Total as a % of (A+B+C)	No. (a)	As a % of total Shares held(b)	No. (a)		As a % of total Shares held(b)
								Class eg: X	Class eg: Y	Total								
	(I)	(III)	(IV)	(V)	(VI)	(VII) = (IV)+(V)+ (VI)	(VIII) As a % of (A+B+C2)	(IX)			(X)	(XI)= (VII)+(X) As a % of (A+B+C2)	(XII)		(XIII)		(XIV)	
1	Institutions																	
(a)	Mutual Fund	2	2626536	0	0	2626536	5.99	2626536	0	2626536	5.99	0	5.99	0	0.00	NA	NA	2626536
	L&T Mutual Fund Trustee Limited&T Mutual Fund Trustee Limited-L&T Emerging Businesses Fund		2004978	0	0	2004978	4.57	2004978	0	2004978	4.57	0	4.57	0	0.00	NA	NA	2004978
	IDFC Sterling Value Fund		621558	0	0	621558	1.42	621558	0	621558	1.42	0	1.42	0	0.00	NA	NA	621558
(b)	Venture Capital Funds	0	0	0	0	0	0	0	0	0	0.00	0	0.00	0	0.00	NA	NA	0
(c)	Alternate Investment Funds	2	2258587	0	0	2258587	5.15	2258587	0	2258587	5.15	0	5.15	0	0.00	NA	NA	2258587
	Edelweiss Alternative Investment Opportunities Trust - Edelweiss Crossover Opportunities Fund		1865882	0	0	1865882	4.25	1865882	0	1865882	4.25	0	4.25	0	0.00	NA	NA	1865882
(d)	Foreign Venture Capital Investors	0	0	0	0	0	0	0	0	0	0.00	0	0.00	0	0.00	NA	NA	0
(e)	Foreign Portfolio Investor	2	180330	0	0	180330	0.41	180330	0	180330	0.41	0	0.41	0	0.00	NA	NA	180330
(f)	Financial Institutions / Banks	0	0	0	0	0	0.00	0	0	0	0.00	0	0.00	0	0.00	NA	NA	0
(g)	Insurance Companies	2	24331	0	0	24331	0.06	24331	0	24331	0.06	0	0.06	0	0.00	NA	NA	24331
(h)	Provident Funds/ Pension Funds	0	0	0	0	0	0	0	0	0	0.00	0	0.00	0	0.00	NA	NA	0
(i)	Any Other (Specify)	0	0	0	0	0	0	0	0	0	0.00	0	0.00	0	0.00	NA	NA	0
	Sub Total (B)(1)	8	5089784	0	0	5089784	11.60	5089784	0	5089784	11.60	0	11.60	0	0.00	NA	NA	5089784
2	Central Government/ State Government(s)/ President of India	0	0	0	0	0	0	0	0	0	0	0	0	0.00	NA	NA	0	
	Sub Total (B)(2)	0	0	0	0	0	0	0	0	0	0	0	0	0.00	NA	NA	0	
3	Non-Institutions																	
(a)	Individuals		0	0											NA	NA		
	i. Individual shareholders holding nominal share capital up to Rs. 2 lakhs.	36375	2798089	0	0	2798089	6.38	2798089	0	2798089	6.38	0	6.38	0	0.00	NA	NA	2798083
	ii. Individual shareholders holding nominal share capital in excess of Rs. 2 lakhs.	7	962261	0	0	962261	2.19	962261	0	962261	2.19	0	2.19	0	0.00	NA	NA	962261
	Anshuman Singh		510771	0	0	510771	1.16	510771	0	510771	1.16	0	1.16	0	0.00	NA	NA	510771
(b)	NBFCs registered with RBI	1	500000	0	0	500000	1.14	500000	0	500000	1.14	0	1.14	0	0.00	NA	NA	500000
	Gaurav Commedeal Private Limited		500000	0	0	500000	1.14	500000	0	500000	1.14	0	1.14	0	0.00	NA	NA	500000
	Employee Trust	0	0	0	0	0	0.00	0	0	0	0.00	0	0.00	0	0.00	NA	NA	0
(d)	Overseas Depositories(holding DRs) (balancing figure)	0	0	0	0	0	0.00	0	0	0	0.00	0	0.00	0	0.00	NA	NA	0
(e)	Any Other (Specify)	1910	13517547	0	0	13517547	30.80	13517547	0	13517547	30.80	0	30.80	9652825	71.41	NA	NA	13517547
	Hindu Undivided Family	1418	139120	0	0	139120	0.32	139120	0	139120	0.32	0	0.32	0	0.00	NA	NA	139120
	Foreign Bodies corporates	2	10570780	0	0	10570780	24.09	10570780	0	10570780	24.09	0	24.09	9652825	91.32	NA	NA	10570780
	Nippon Express (South Asia & Oceania) Pte. Ltd.		9652825	0	0	9652825	22.00	9652825	0	9652825	22.00	0	22.00	9652825	100.00	NA	NA	9652825
	GTI Capital Gamma Pvt Ltd.		917955	0	0	917955	2.09	917955	0	917955	2.09	0	2.09	0	0.00	NA	NA	917955
	NRI	279	54746	0	0	54746	0.12	54746	0	54746	0.12	0	0.12	0	0.00	NA	NA	54746
	Directors & Directors relatives	1	16322	0	0	16322	0.04	16322	0	16322	0.04	0	0.04	0	0.00	NA	NA	16322
	Clearing Member	91	469207	0	0	469207	1.07	469207	0	469207	1.07	0	1.07	0	0.00	NA	NA	469207
	Bodies Corporate	119	2267372	0	0	2267372	5.17	2267372	0	2267372	5.17	0	5.17	0	0.00	NA	NA	2267372
	Sub Total (B)(3)	38293	17777897	0	0	17777897	40.51	17777897	0	17777897	40.51	0	40.51	9652825	54.30	NA	NA	17777891
	Total Public Shareholding (B)= (B)(1)+(B)(2)+(B)(3)	38301	22867681	0	0	22867681	52.11	22867681	0	22867681	52.11	0	52.11	9652825	42.21	NA	NA	22867675

Details of the shareholders acting as persons in Concert including their Shareholding (No. and %):

Names	Holdings	%
Future Corporate Resources P Ltd	499700	1.14
Future Retail Limited	100	0.00
Ritvika Trading Private Ltd.	20515817	46.75
Kishore Biyani	100	0.00
Santosh Biyani	100	0.00
Infra Trust	0	0
Retail Trust	0	0

Details of Shares which remain unclaimed may be given hear along with details such as number of shareholders, outstanding shares held in demat/unclaimed suspense account, voting rights which are frozen etc.

No. of shareholders	No. of Shares
0	0

Note :

- (1) PAN would not be displayed on website of Stock Exchange(s).
- (2) The shareholding pattern discloses name of all holders holding more than 1% of total number of shares
- (3) Shares held by Mutual Funds under various schemes but with identical PAN, have been clubbed in single folio



San. K. S.

Future Supply Chain Solutions Limited
Table IV - Statement showing shareholding pattern of the Non Promoter- Non Public shareholder

	Category & Name of the shareholders	Nos. of shareholders	No. of fully paid up equity shares held	Partly paid-up equity shares held	No. of shares underlying Depository Receipts	Total nos. shares held	Shareholding % calculated as per SCRR, 1957 As a % of (A+B+C2)	Number of Voting Rights held in each class of securities			No. of Shares Underlying Outstanding convertible securities (including Warrants)	Shareholding , as a % assuming full conversion of convertible securities (as a percentage of diluted share capital)	Number of Locked in shares		Number of Shares pledged or otherwise encumbered		Number of equity shares held in dematerialised form	
								No of Voting Rights					Total as a % of (A+B+C)	No. (a)	As a % of total Shares held(b)	No. (a)		As a % of total Shares held(b)
								Class eg: X	Class eg: y	Total								
	(I)	(III)	(IV)	(V)	(VI)	(VII) =	(VIII) As a % of	(IX)			(X)	(XI)= (VII)+(X) As a % of	(XII)		(XIII)		(XIV)	
1	Custodian/DR Holder	0	0	0	0	0	0	0	0	0	0	0	0	0	0	0	0	0
2	Employee Benefit Trust (under SEBI (Share based Employee Benefit) Regulations, 2014)	0	0	0	0	0	0	0	0	0	0	0	0	0	0	0	0	0
	Total Non-Promoter- Non Public Shareholding (C)= (C)(1)+(C)(2)	0	0	0	0	0	0	0	0	0	0	0	0	0	0	0	0	0

Note :

(1) PAN would not be displayed on website of Stock Exchange(s).

(2) The above format needs to disclose name of all holders holding more than 1% of total number of shares

(3) W.r.t. the information pertaining to Depository Receipts, the same may be disclosed in the respective columns to the extent information available and the balance to be disclosed as held by custodian.



San. K. S.

Future Supply Chain Solutions Limited
Statement showing details of beneficial owner

Sr. No.	Details of the SBO			Details of the registered owner			Details of holding/ exercise of right of the SBO in the reporting company, whether direct or indirect*:					Date of creation / acquisition of significant beneficial interest
	Name	Passport No. in case of a foreign national	Nationality	Name	Passport No. in case of a foreign national	Nationality	Whether by virtue of:					
							Shares	Voting rights	Rights on distributable dividend or	Exercise of control	Exercise of significant influence	
1	Kishore Biyani		India	Future Enterprises Limited		India				No	Yes	17/12/2019

San. K. S.



Pre-Merger Shareholding Pattern

Shareholding Pattern under Regulation 31 of SEBI (Listing Obligations and Disclosure Requirements) Regulations, 2015	
1	Name of Listed Entity: FUTUREBAZAAR INDIA LIMITED
2	Scrip Code/Name of Scrip/Class of Security: Equity Shares
3	Share Holding Pattern Filed under: Reg. 31(1)(a)/Reg. 31(1)(b)/Reg.31(1)(c)
a.	If under 31(1)(b) then indicate the report for Quarter ending
b.	If under 31(1)(c) then indicate date of allotment/extinguishment
4	Declaration: The Listed entity is required to submit the following declaration to the extent of submission of information:-

Sl. No.	Particulars	Yes*	No*
1	Whether the Listed Entity has issued any partly paid up shares?		No
2	Whether the Listed Entity has issued any Convertible Securities or Warrants?		No
3	Whether the Listed Entity has any shares against which depository receipts are issued?		No
4	Whether the Listed Entity has any shares in locked-in?		No
5	Whether any shares held by promoters are pledge or otherwise encumbered?		No
6	Whether Company has equity shares with differential voting rights?		No
7	Whether Listed Entity has any significant beneficial owner?		No

NOTE: Post merger shareholding pattern is not applicable as the company will be merged with Future Enterprises Limited

* If the Listed Entity selects the option 'No' for the questions above, the columns for the partly paid up shares, Outstanding Convertible Securities/Warrants, depository receipts, locked-in shares, No of shares pledged or otherwise encumbered by promoters, as applicable, shall not be displayed at the time of dissemination on the Stock Exchange website. Also wherever there is 'No' declared by Listed Entity in above table the values will be considered as 'Zero' by default on submission of the format of holding of specified securities.



For Futurebazaar India Limited

Dinesh Maheshwari

Dinesh Maheshwari
Director

FUTUREBAZAAR INDIA LIMITED

Table II - Statement showing shareholding pattern of the Promoter and Promoter Group

Category & Name of the shareholders	Nos. of shareholders	No. of fully paid up equity shares held	Partly paid-up equity shares held	No. of shares underlying Depository Receipts	Total nos. shares held	Shareholding % calculated as per SCRR, 1957 As a % of (A+B+CZ)	Number of Voting Rights held in each class of securities				No. of Shares Underlying Outstanding convertible securities (Including Warrants)	Shareholding, as a % assuming full conversion of convertible securities (as a percentage of diluted share capital)	Number of Locked in shares		Number of Shares pledged or otherwise encumbered		Number of equity shares held in dematerialised form	
							No of Voting Rights			Total as a % of (A+B+C)			No. (a)	As a % of total Shares held (b)	No. (a)	As a % of total Shares held (b)		
							Class eg: X	Class eg: Y	Total									
(I)	(II)	(IV)	(V)	(VI)	(VII) = (IV)+(V)+(VI)	(VIII) As a % of (A+B+CZ)	(IX)				(X)	(XI) = (VII)+(X) As a % of (A+B+CZ)	(XII)	(XIII)	(XIV)			
1 Indian																		
(a) Individuals / Hindu Undivided Family*	6	6	0	0	6	0.0000	6	0	6	0.0000	0	0.0000	0	0.0000	0	0.0000	0	0.0000
Chandra Prakash Technical	1	1	0	0	1	0.0000	1	0	1	0.0000	0	0.0000	0	0.0000	0	0.0000	0	0.0000
Dinesh Maheshwari	1	1	0	0	1	0.0000	1	0	1	0.0000	0	0.0000	0	0.0000	0	0.0000	0	0.0000
Sanjay Ramprasad Rathi	1	1	0	0	1	0.0000	1	0	1	0.0000	0	0.0000	0	0.0000	0	0.0000	0	0.0000
Deepak Neevchandra Tanna	1	1	0	0	1	0.0000	1	0	1	0.0000	0	0.0000	0	0.0000	0	0.0000	0	0.0000
Virendra Mansukhtal Jamanl	1	1	0	0	1	0.0000	1	0	1	0.0000	0	0.0000	0	0.0000	0	0.0000	0	0.0000
Vimal K Dhrave	1	1	0	0	1	0.0000	1	0	1	0.0000	0	0.0000	0	0.0000	0	0.0000	0	0.0000
(b) Central Government / State Government(s)	0	0	0	0	0	0.0000	0	0	0	0.0000	0	0.0000	0	0.0000	0	0.0000	0	0.0000
(c) Financial Institutions / Banks	0	0	0	0	0	0.0000	0	0	0	0.0000	0	0.0000	0	0.0000	0	0.0000	0	0.0000
(d) Any Other (Specify)																		
Bodies Corporate	1	19159994	0	0	19159994	100.0000	19159994	0	19159994	100.0000	0.0000	100.0000	0	0.0000	0	0.0000	0	0.0000
Future Enterprises Limited	1	19159994	0	0	19159994	100.0000	19159994	0	19159994	100.0000	0.0000	100.0000	0	0.0000	0	0.0000	0	0.0000
Sub Total (A)(1)	7	19160000	0	0	19160000	100.0000	19160000	0	19160000	100.0000	0	100.0000	0	0.0000	0	0.0000	0	0.0000
2 Foreign																		
(a) Individuals (Non-Resident Individuals / Foreign Individuals)	0	0	0	0	0	0.0000	0	0	0	0.0000	0	0.0000	0	0.0000	0	0.0000	0	0.0000
(b) Government	0	0	0	0	0	0.0000	0	0	0	0.0000	0	0.0000	0	0.0000	0	0.0000	0	0.0000
(c) Institutions	0	0	0	0	0	0.0000	0	0	0	0.0000	0	0.0000	0	0.0000	0	0.0000	0	0.0000
(d) Foreign Portfolio Investor	0	0	0	0	0	0.0000	0	0	0	0.0000	0	0.0000	0	0.0000	0	0.0000	0	0.0000
(e) Any Other (Specify)	0	0	0	0	0	0.0000	0	0	0	0.0000	0	0.0000	0	0.0000	0	0.0000	0	0.0000
Sub Total (A)(2)	0	0	0	0	0	0.0000	0	0	0	0.0000	0	0.0000	0	0.0000	0	0.0000	0	0.0000
Total Shareholding Of Promoter And Promoter Group (A) = (A)(1)+(A)(2)	7	19160000	0	0	19160000	100.0000	19160000	0	19160000	100.0000	0	100.0000	0	0.0000	0	0.0000	0	0.0000

Details of Shares which remain unclaimed may be given here along with details such as number of shareholders, outstanding shares held in demat/unclaimed suspense account, voting rights which are frozen etc.

* Nominees of Future Enterprises Limited (FEL) beneficial interest of those shares held in FEL

Note:

(1) PAN will not be displayed on website of Stock Exchange(s).

(2) The term 'Encumbrance' has the same meaning as assigned under regulation 2B(3) of SEBI (Substantial Acquisition of Shares and Takeovers) Regulations, 2011.




For Futurebazaar India Limited

 Dinesh Maheshwari
 Director

Table III - Statement showing shareholding pattern of the Public shareholder

Sl.No.	No. of shareholder	No. of fully paid up equity shares held	Partly paid-up equity shares held	No. of shares underlying Depository receipts	Total nos. shares held	Shareholding % calculated as per SCRR, 1957 As a % of (A+B+C)	Number of Voting Rights held in each class of securities			No. of Shares Underlying Outstanding & convertible securities (including Warrants)	Shareholding, as a % assuming full conversion of convertible securities (as a percentage of diluted share capital)	Number of Locked in shares		Number of Shares pledged or otherwise encumbered		Number of equity shares held in dematerialised form	
							No of Voting Rights					Total as a % of (A+B+C)	No. (a)	As a % of total Shares held (b)	No. (a)		As a % of total Shares held(b)
							Class eg: X	Class eg: Y	Total								
	(ii)	(iv)	(vi)	(v)	(vii) = (ii)+(iv)+(vi)	(viii) As a % of (A+B+C)	(ix)			(x)	(xi) = (viii) As a % of (A+B+C)	(xii)	(xiii)	(xiv)			
1	Institutions																
(a)	Mutual Fund	0	0	0	0	0.000	0	0	0	0.000	0	0.000	NA	NA	0		
(b)	Venture Capital Funds	0	0	0	0	0.000	0	0	0	0.000	0	0.000	NA	NA	0		
(c)	Alternate Investment Funds	0	0	0	0	0.000	0	0	0	0.000	0	0.000	NA	NA	0		
(d)	Foreign Venture Capital Investors	0	0	0	0	0.000	0	0	0	0.000	0	0.000	NA	NA	0		
(e)	Foreign Portfolio Investor	0	0	0	0	0.000	0	0	0	0.000	0	0.000	NA	NA	0		
(f)	Financial Institutions / Banks	0	0	0	0	0.000	0	0	0	0.000	0	0.000	NA	NA	0		
(g)	Insurance Companies	0	0	0	0	0.000	0	0	0	0.000	0	0.000	NA	NA	0		
(h)	Provident Funds/ Pension Funds	0	0	0	0	0.000	0	0	0	0.000	0	0.000	NA	NA	0		
(i)	Any Other (Specify)	0	0	0	0	0.000	0	0	0	0.000	0	0.000	NA	NA	0		
	Sub Total (B)(1)	0	0	0	0	0.000	0	0	0	0.000	0	0.000	NA	NA	0		
	Central Government/ State Government(s)/ President of India	0	0	0	0	0.000	0	0	0	0.000	0	0.000	NA	NA	0		
	Sub Total (B)(2)	0	0	0	0	0.000	0	0	0	0.000	0	0.000	NA	NA	0		
3	Non-institutions																
(a)	Individuals																
	i. Individual shareholders holding nominal share capital up to Rs. 2 lakhs.	0	0	0	0	0.000	0	0	0	0.000	0	0.000	NA	NA	0		
	ii. Individual shareholders holding nominal share capital in excess of Rs. 2 lakhs.	0	0	0	0	0.000	0	0	0	0.000	0	0.000	NA	NA	0		
(b)	NBFCs registered with RBI	0	0	0	0	0.000	0	0	0	0.000	0	0.000	NA	NA	0		
(c)	Employee Trusts	0	0	0	0	0.000	0	0	0	0.000	0	0.000	NA	NA	0		
(d)	Overseas Depositories/holding DEs (balancing figure)	0	0	0	0	0.000	0	0	0	0.000	0	0.000	NA	NA	0		
(e)	Any Other (Specify)	0	0	0	0	0.000	0	0	0	0.000	0	0.000	NA	NA	0		
	Trusts	0	0	0	0	0.000	0	0	0	0.000	0	0.000	NA	NA	0		
	Foreign Nationals	0	0	0	0	0.000	0	0	0	0.000	0	0.000	NA	NA	0		
	Hindu Undivided Family	0	0	0	0	0.000	0	0	0	0.000	0	0.000	NA	NA	0		
	Non Resident Indians (Non Repat)	0	0	0	0	0.000	0	0	0	0.000	0	0.000	NA	NA	0		
	Non Resident Indians (Repatriation)	0	0	0	0	0.000	0	0	0	0.000	0	0.000	NA	NA	0		
	Clearing Member	0	0	0	0	0.000	0	0	0	0.000	0	0.000	NA	NA	0		
	Bodies Corporate	0	0	0	0	0.000	0	0	0	0.000	0	0.000	NA	NA	0		
	Directors and Directors' relatives	0	0	0	0	0.000	0	0	0	0.000	0	0.000	NA	NA	0		
	Sub Total (B)(3)	0	0	0	0	0.000	0	0	0	0.000	0	0.000	NA	NA	0		
	Total Public Shareholding (B) = (B)(1)+(B)(2)+(B)(3)	0	0	0	0	0.000	0	0	0	0.000	0	0.000	NA	NA	0		

Details of the shareholders acting as persons in Concert including their Shareholding (No. and %):

Name of Public Shareholder	% holding

Details of Shares which remain unclaimed may be given here along with details such as number of shareholders, outstanding shares held in demat/unclaimed suspense account, voting rights which are frozen etc.

No. of shareholders
0

Notes:

- PAN would not be displayed on website of Stock Exchange(s).
- The above format needs to be disclosed along with the name of following persons/institutions/Non institutions holding more than 1% of total number of shares
- W.r.t. the information pertaining to Depository Receipts, the same may be disclosed in the respective columns to the extent information available and the balance to be disclosed as held by custodian.



For Futurebazaar India Limited

 Dinesh Maheshwari
 Director

FUTUREBAZAAR INDIA LIMITED

Table IV - Statement showing shareholding pattern of the Non Promoter- Non Public shareholder

Category & Name of the shareholders	Nos. of shareholders	No. of fully paid up equity shares held	Partly paid-up equity shares held	No. of shares underlying Depository Receipts	Total nos. shares held	Shareholding % calculated as per SCRR, 1957 As a % of (A+B+C2)	Number of Voting Rights held in each class of securities			No. of Shares Underlying Outstanding convertible securities (including Warrants)	Shareholding, as a % assuming full conversion of convertible securities (as a percentage of diluted share capital)	Number of Locked In shares		Number of Shares pledged or otherwise encumbered		Number of equity shares held in dematerialised form	
							No. of Voting Rights					Total as a % of (A+B+C)	No. (a)	As a % of total Shares held(b)	No. (a)		As a % of total Shares held(b)
							Class eg: X	Class eg: y	Total								
(i)	(ii)	(iv)	(v)	(vi)	(vii) = (iv)+(v)+(vi)	(viii) As a % of (A+B+C2)	(ix)			(x)	(xi) = (vii)+(x)	(xii)	(xiii)	(xiv)			
1. Custodian/DR Holder	0	0	0	0	0	0	0	0	0	0	0	0	0	0	0	0	
2. Employee Benefit Trust (under SEBI (Share based Employee Benefit) Regulations, 2014)	0	0	0	0	0	0.0000	0	0	0	0	0	0	0	0	0	0	
Total Non-Promoter- Non Public Shareholding (C) = (C1)+(C2)	0	0	0	0	0	0	0	0	0	0	0	0	0	0	0	0	

Note :

(1) PAN would not be displayed on website of Stock Exchange(s).

(2) The above format needs to disclose name of all holders holding more than 1% of total number of shares

(3) W.r.t. the information pertaining to Depository Receipts, the same may be disclosed in the respective columns to the extent information available and the balance to be disclosed as held by custodian.



For Futurebazaar India Limited

 Dinesh Maheshwari
 Director

Sr. No.	Details of the SBO				Details of the registered owner				Details of holding/ exercise of right of the SBO in the					Date of creation / acquisition of significant beneficial interest
	Name	Passport No. in case of a foreign national	Nationality	Nationality (Applicable in case of Any other is selected)	Name	Passport No. in case of a foreign national	Nationality	Nationality (Applicable in case of Any other is selected)	Whether by virtue of:					
									Shares	Voting rights	Rights on distributable dividend or any other distribution	Exercise of control	Exercise of significant influence	
1	Kishore Biyani		Indian				Indian		0			No	Yes	31-03-2017



For Futurebazaar India Limited

Dinesh Maheshwari
Dinesh Maheshwari
Director

Pre-Merger Shareholding Pattern

Shareholding Pattern under Regulation 31 of SEBI (Listing Obligations and Disclosure Requirements) Regulations, 2015		
1	Name of Entity: Acute Retail Infra Private Limited	
2	Scrip Code/Name of Scrip/Class of Security: Equity Shares	
3	Share Holding Pattern Filed under: Reg. 31(1)(a)/Reg. 31(1)(b)/Reg.31(1)(c)	
a.	If under 31(1)(b) then indicate the report for Quarter ending	29-Aug-20
b.	If under 31(1)(c) then indicate date of allotment/extinguishment	
4	Declaration: The Listed entity is required to submit the following declaration to the extent of submission of information:-	

Sl. No.	Particulars	Yes*	No*
1	Whether the Listed Entity has issued any partly paid up shares?		No
2	Whether the Listed Entity has issued any Convertible Securities or Warrants?		No
3	Whether the Listed Entity has any shares against which depository receipts are issued?		No
4	Whether the Listed Entity has any shares in locked-in?		No
5	Whether any shares held by promoters are pledge or otherwise encumbered?	Yes	
6	Whether Company has equity shares with differential voting rights?		No
7	Whether Listed Entity has any significant beneficial owner?		No

NOTE: Post merger shareholding pattern is not applicable as the company will be merged with Future Enterprises Limited

* If the Listed Entity selects the option 'No' for the questions above, the columns for the partly paid up shares, Outstanding Convertible Securities/Warrants, depository receipts, locked-in shares, No of shares pledged or otherwise encumbered by promoters, as applicable, shall not be displayed at the time of dissemination on the Stock Exchange website. Also wherever there is 'No' declared by Listed Entity in above table the values will be considered as 'Zero' by default on submission of the format of holding of specified securities.



For Acute Retail Infra Private Limited

Donocheeran
Director/Authorised Signatory

Acute Retail Infra Private Limited

Table 1 - Summary Statement holding of specified securities

Category	Category of shareholder	Number of shareholders	No. of fully paid up equity shares held	No. of Partly paid up equity shares held	No. of shares underlying Depository Receipts	Total no. shares held	Shareholding as a % of total no. of shares (calculated as per SCRR, 1957)	Number of Voting Rights held in each class of securities			No. of Shares Underlying Outstanding convertible securities (including warrants)	Shareholding as a % (As a % of (A+B+C))	Number of Locked In shares		Number of Shares pledged or otherwise encumbered		Number of employees held in dematerialised form	
								No. of Voting Rights					Total as a % of (A+B+C)	No. (A)	As a % of total Shares held (B)	No. (C)		As a % of total Shares held (D)
								Class no. 1	Class no. 2	Total								
(A)	(B)	(C)	(D)	(E)	(F)	(G) = (D) + (E) + (F)	(H) = (A+B+C)	(I)			(J)	(K) = (I) / (H) * 100	(L)	(M) = (L) / (G) * 100	(N)			
Shareholder Group	Public	1	1000000	0	0	1000000	100.0000	1000000	0	1000000	100.0000	0	0.0000	1000000	100.0000	1000000		
Non-Resident Non Resident		0	0	0	0	0	0.0000	0	0	0.0000	0	0.0000	0	0.0000	0	0.0000		
Share Underlying etc.		0	0	0	0	0	0.0000	0	0	0.0000	0	0.0000	0	0.0000	0	0.0000		
Share held by Depository Receipt		0	0	0	0	0	0.0000	0	0	0.0000	0	0.0000	0	0.0000	0	0.0000		
Total		1	1000000	0	0	1000000	100.0000	1000000	0	1000000	100.0000	0	0.0000	1000000	100.0000	1000000		



For Acute Retail Infra Private Limited

Dona Bethany
Director/Authorised Signatory

Acute Retail Infra Private Limited

Table 1 - Statement showing shareholding pattern of the Promoter and Promoter Group

Category & Name of the Shareholder	No. of Shares Held	No. of Equity Shares Held	Partly paid up equity shares held	No. of shares underlying Depository Receipts	Total nos. shares held	Shareholding % calculated as per SCRR, 1957 As a % of (A+B+C)	Number of Voting Rights held in each class of securities			No. of Shares Underlying Outstanding convertible securities (including warrants)	Shareholding, as a % assuming full conversion of convertible securities (as a percentage of diluted share capital)	Number of Locked in shares		Number of shares pledged or otherwise encumbered		Number of equity shares held in dematerialized form
							No of Voting Rights					No. (K)	As a % of total Shares held (L)	No. (M)	As a % of total Shares held (N)	
							Class eg: X	Class eg: Y	Total							
IS	(A)	(B)	(C)	(D)	(E) = (B)+(C)+(D)	(F) As a % of (A+B+C)	(G)			(H) (I)+(J) As a % of (A+B+C)	(K)	(L)	(M)	(N)		
1 Indian																
(a) Individuals / Hindu Undivided Family																
Chambal Prakash Trusts Ltd	1	1	0	0	1	0.0001	1	0	1	0.0001	0	0.0001	0	0.0000	1	100.00
Omraj Maheshwari	1	1	0	0	1	0.0001	1	0	1	0.0001	0	0.0001	0	0.0000	1	100.00
Vandana Ramprasad Kothari	1	1	0	0	1	0.0001	1	0	1	0.0001	0	0.0001	0	0.0000	1	100.00
Deepak Anandchandra Tanna	1	1	0	0	1	0.0001	1	0	1	0.0001	0	0.0001	0	0.0000	1	100.00
Vinod K. Maheshwari	1	1	0	0	1	0.0001	1	0	1	0.0001	0	0.0001	0	0.0000	1	100.00
Vijay K. Jha	1	1	0	0	1	0.0001	1	0	1	0.0001	0	0.0001	0	0.0000	1	100.00
(b) Central Government / State Government(s)	0	0	0	0	0	0.0000	0	0	0	0.0000	0	0.0000	0	0.0000	0	0.0000
(c) Financial Institutions / Banks	0	0	0	0	0	0.0000	0	0	0	0.0000	0	0.0000	0	0.0000	0	0.0000
(d) Any Other (Specify)																
Indiab Capital	1	1089972	0	0	1089972	99.9998	1,089,972	0	1,089,972	99.9998	0	99.9998	0	0.0000	1,089,972	100.0000
Particulars: Infra Limited	1	1089972	0	0	1089972	99.9998	0	0	0	0.0000	0	99.9998	0	0.0000	1,089,972	100.0000
Sub Total (A1)	7	1089978	0	0	1089978	100.0000	1,089,978	0	1,089,978	100.0000	0	100.0000	0	0.0000	1,089,978	100.0000
2 Foreign																
(a) Individuals (Non Resident Individuals / Foreign																
Individuals)	0	0	0	0	0	0.0000	0	0	0	0.0000	0	0.0000	0	0.0000	0	0.0000
(b) Government	0	0	0	0	0	0.0000	0	0	0	0.0000	0	0.0000	0	0.0000	0	0.0000
(c) Institutions	0	0	0	0	0	0.0000	0	0	0	0.0000	0	0.0000	0	0.0000	0	0.0000
(d) Foreign Portfolio Investor	0	0	0	0	0	0.0000	0	0	0	0.0000	0	0.0000	0	0.0000	0	0.0000
(e) Any Other (Specify)	0	0	0	0	0	0.0000	0	0	0	0.0000	0	0.0000	0	0.0000	0	0.0000
(f) Sub Total (A2)	0	0	0	0	0	0.0000	0	0	0	0.0000	0	0.0000	0	0.0000	0	0.0000
Total Shareholding Of Promoter And Promoter Group (A3) (A1)+(A2)	7	1089978	0	0	1089978	100.0000	1,089,978	0	1,089,978	100.0000	0	100.0000	0	0.0000	1,089,978	100.0000

Details of shares which remain unclaimed may be given here along with details such as name of shareholder, unclaimed shares held by the unclaimed response account holder's name etc.

Note:
 (1) PAN would not be displayed on website of Stock Exchange.
 (2) The term "encumbered" has the same meaning as assigned under regulation 2(d) of SEBI (Substantial Acquisitions of Shares and Takeovers) Regulations, 2011.



For Acute Retail Infra Private Limited

 Director/Authorized Signatory

Acute Retail Infra Private Limited

Table IV - Statement showing shareholding pattern of the Non Promoter- Non Public shareholder

Category & Name of the shareholders	Nos. of shareholders	No. of fully paid up equity shares held	Partly paid up equity shares held	No. of shares underlyin g Depository Receipts	Total nos. shares held	Shareholding % calculated as per SCRR, 1957 As a % of (A+B+C2)	Number of Voting Rights held in each class of securities			No. of Shares Underlying Outstanding convertible securities (including Warrants)	Shareholding as a % entering AG conversion of convertible securities (as a percentage of A plus share capital)	Number of Locked in shares		Number of Shares pledged or otherwise encumbered		Number of equity shares held in Dematerialized form	
							No of Voting Rights					Total as a % of (A+B+C)	No. (A)	As a % of total shares held (B)	No. (C)		As a % of total Shares (except)
							Classing X	Classing Y	Total								
	(I)	(II)	(III)	(IV)	(V)	(VI) = (IV)/(V) * 100	(VII)			(VIII) = (IX)/(X) * 100	(IX)	(X)	(XI)	(XII)	(XIII)		
1. Controller/Off holder	0	0	0	0	0	0	0	0	0	0	0	0	0	0	0	0	
Employee Benefit Trust (under SEBI) (Share based Employee Benefit) (Regulation, 2014)	0	0	0	0	0	0	0	0	0	0	0	0	0	0	0	0	
Total Non-Promoter- Non Public Shareholding (SCRR) (I)-(XIII)	0	0	0	0	0	0	0	0	0	0	0	0	0	0	0	0	

Note:
 (1) PAN would not be disclosed on website of Stock Exchange(s).
 (2) The above format needs to disclose name of all holders holding more than 1% of total number of shares
 (3) W.r.t. the information pertaining to Depository Receipts, the same may be disclosed in the respective columns to the extent information available and the balance to be disclosed as held by nominee.



For Acute Retail Infra Private Limited
[Signature]
Director/Authorised Signatory

Sr. No.	Details of the SBO				Details of the registered owner				Details of holding/ exercise of right of the SBO in the					Date of creation / acquisition of significant beneficial interest
	Name	Passport No. in case of a foreign national	Nationality	Nationality (Applicable in case of Any other is selected)	Name	Passport No. in case of a foreign national	Nationality	Nationality (Applicable in case of Any other is selected)	Whether by virtue of:					
								Shares	Voting rights	Rights on distributable dividend or any other distribution	Exercise of control	Exercise of significant influence		
1	Kishore Biyani		Indian				Indian		0		No	Yes	29/08/2020	



For Acute Retail Infra Private Limited

D. Chhabra
Director/Authorised Signatory

Pre-Merger Shareholding Pattern

Shareholding Pattern under Regulation 31 of SEBI (Listing Obligations and Disclosure Requirements) Regulations, 2015		
1	Name of Entity: Basuti Sales & Trading Private Limited	
2	Scrip Code/Name of Scrip/Class of Security: Equity shares	
3	Share Holding Pattern Filed under: Reg. 31(1)(a)/Reg. 31(1)(b)/Reg.31(1)(c)	
a.	If under 31(1)(b) then indicate the report for Quarter ending	29-Aug-20
b.	If under 31(1)(c) then indicate date of allotment/extinguishment	
4	Declaration: The Listed entity is required to submit the following declaration to the extent of submission of information:-	

Sl. No.	Particulars	Yes*	No*
1	Whether the Listed Entity has issued any partly paid up shares?		No
2	Whether the Listed Entity has issued any Convertible Securities or Warrants?		No
3	Whether the Listed Entity has any shares against which depository receipts are issued?		No
4	Whether the Listed Entity has any shares in locked-in?		No
5	Whether any shares held by promoters are pledge or otherwise encumbered?		No
6	Whether Company has equity shares with differential voting rights?		No
7	Whether Listed Entity has any significant beneficial owner?		No

NOTE: Post merger shareholding pattern is not applicable as the company will be merged with Future Enterprises Limited

* If the Listed Entity selects the option 'No' for the questions above, the columns for the partly paid up shares, Outstanding Convertible Securities/Warrants, depository receipts, locked-in shares, No of shares pledged or otherwise encumbered by promoters, as applicable, shall not be displayed at the time of dissemination on the Stock Exchange website. Also wherever there is 'No' declared by Listed Entity in above table the values will be considered as 'Zero' by default on submission of the format of holding of specified securities.



For Basuti Sales and Trading Private Limited

(Handwritten Signature)

Director/Authorised Signatory

Basuti Sales & Trading Private Limited

Table 1 - Summary Statement holding of specified securities

Category	Category of share/securities	Number of shares/securities	No. of fully paid up equity shares held	No. of partly paid-up equity shares held	No. of shares underlieg or receivable	Total nos. shares held	Shareholding as a % of total of the shares (calculated as per S.O. 1857)	Number of Voting Rights held in each class of securities			No. of Shares Underlying Outstanding convertible securities (including Warrants)	Shares held by, as a % assuming full conversion of convertible securities (as a percentage of share of share capital)	Number of Locked In Shares		Number of Shares pledged or otherwise encumbered		Number of equity shares held in dematerialised form	
								No. of Voting Rights					Total as a % of (A+B+C)	No. (a)	As a % of total shares held	No. (b)		As a % of total shares held
								Class A	Class B	Total								
(A)	(B)	(C)	(D)	(E)	(F)	(G) = (D)+(E)+(F)	(H) As a % of (A+B+C)	(I)			(J)	(K) = (J)/(A+B+C)	(L)	(M)	(N)	(O)		
(A)	Preference & Promoter Group	0	30000	0	0	30000	3000000	10000	0	0	100000	0	0.0000	0	0.0000	0	0.0000	10000
(B)	Public	0	0	0	0	0	0.0000	0	0	0	0	0.0000	0	0.0000	0	0.0000	0	
(C)	Non-Promoter Non Public	0	0	0	0	0	0.0000	0	0	0	0	0.0000	0	0.0000	0	0.0000	0	
(D)	Shares Underlying O/S	0	0	0	0	0	0.0000	0	0	0	0	0.0000	0	0.0000	0	0.0000	0	
(E)	Shares Held By Employee Trust	0	0	0	0	0	0.0000	0	0	0	0	0.0000	0	0.0000	0	0.0000	0	
(F)	Total	0	30000	0	0	30000	3000000	10000	0	100000	0	0.0000	0	0.0000	0	0.0000	10000	

For Basuti Sales and Trading Private Limited



Donalherman

Director/Authorised Signatory

Basuti Sales & Trading Private Limited

Table 1 - Statement showing shareholding pattern of the Promoter and Promoter Group

Category & Name of the shareholder	No. of Shares held	No. of fully paid up equity shares held	Partly paid up equity shares held	No. of shares underlying Depository Receipts	Total nos. shares held	Shares holding % calculated as per SCRR, 1957 As a % of (A+B+C)	Number of Voting Rights held by each class of securities			No. of Shares Underlying Outstanding convertible securities (including Warrants)	Shareholding, as a % assuming full conversion of convertible securities as a percentage of diluted share capital	Number of Locked in shares		Number of Shares pledged or otherwise encumbered ⁽²⁾		Number of equity shares held in dematerialized form	
							No of Voting Rights					Total as a % of (A+B+C)	No. (A)	As a % of Total Shares held (B)	No. (A)		As a % of Total Shares held (B)
							Class eq. A	Class eq. B	Total								
1 Indian					(VI) = (A)+(B)+(C)	(VII) As a % of (A+B+C)	(B)			(I)	(II) = (VI)-(I) As a % of (A+B+C)	(III)	(IV)		(V)		
(a) Individuals / Hindu Undivided Family	0	0	0	0	0	0.0000	0	0	0	0.0000	0	0.0000	0	0.0000	0	0.0000	0
Omendra Prakash Toshwal	1	1	0	0	1	0.0100	1	0	1	0.0100	0	0.0100	0	0.0000	0	0.0000	1
Dinesh Vishwakumar	1	1	0	0	1	0.0100	1	0	1	0.0100	0	0.0100	0	0.0000	0	0.0000	1
Sarany Ranjitsaad Kadi	1	1	0	0	1	0.0100	1	0	1	0.0100	0	0.0100	0	0.0000	0	0.0000	1
Deepak Ramnandan Rao Varma	1	1	0	0	1	0.0100	1	0	1	0.0100	0	0.0100	0	0.0000	0	0.0000	1
Vinay Kumar Mansankar Samal	1	1	0	0	1	0.0100	1	0	1	0.0100	0	0.0100	0	0.0000	0	0.0000	1
Vinod Khanna	1	1	0	0	1	0.0100	1	0	1	0.0100	0	0.0100	0	0.0000	0	0.0000	1
(b) Central Government / State Government(s)	0	0	0	0	0	0.0000	0	0	0	0.0000	0	0.0000	0	0.0000	0	0.0000	0
(c) Financial Institutions / Banks	0	0	0	0	0	0.0000	0	0	0	0.0000	0	0.0000	0	0.0000	0	0.0000	0
(d) Any Other (Specify)																	
Bodies Corporate	3	9994	0	0	0	0.0000	9994	0	9994	99.9400	0.0000	0.0000	0	0.0000	0	0.0000	9994
Futuraebazaar India Limited	1	9994	0	0	0	0.0000	0	0	0	0.0000	0	0.0000	0	0.0000	0	0.0000	9994
Sub Total (A)(1)	7	10000	0	0	0	0.0000	10000	0	10000	100.0000	0	0.0000	0	0.0000	0	0.0000	10000
2 Foreign																	
(a) Individuals (Non-Resident Individuals / Foreign)	0	0	0	0	0	0.0000	0	0	0	0.0000	0	0.0000	0	0.0000	0	0.0000	0
(b) Government	0	0	0	0	0	0.0000	0	0	0	0.0000	0	0.0000	0	0.0000	0	0.0000	0
(c) Institutions	0	0	0	0	0	0.0000	0	0	0	0.0000	0	0.0000	0	0.0000	0	0.0000	0
(d) Foreign Funds/Investment	0	0	0	0	0	0.0000	0	0	0	0.0000	0	0.0000	0	0.0000	0	0.0000	0
(e) Any Other (Specify)	0	0	0	0	0	0.0000	0	0	0	0.0000	0	0.0000	0	0.0000	0	0.0000	0
Sub Total (A)(2)	0	0	0	0	0	0.0000	0	0	0	0.0000	0	0.0000	0	0.0000	0	0.0000	0
Total Shareholding Of Promoter And Promoter Group (B) = (A)(1) + (A)(2)	7	10000	0	0	0	0.0000	10000	0	10000	100.0000	0	0.0000	0	0.0000	0	0.0000	10000

Details of Shares which remain unlisted may be given here along with details such as number of shareholders, outstanding shares held in demat (related suspense account), voting rights which are frozen etc.

Notes:
 (1) PAN would not be displayed on website of Stock Exchange(s).
 (2) The term "Encumbered" has the same meaning as stipulated under regulation 2(1) of SEBI (Substantial Acquisition of Shares and Takeovers) Regulations, 2011.

For Basuti Sales and Trading Private Limited



Dooreeshwar
 Director/Authorised Signatory

S.No.	Company Name of the Shareholder	No. of Shares	No. of Shares held as Equity Shares	Partly paid-up equity shares held	No. of Shares underlying Depository Receipts	Total no. shares held	Percentage held (in %)	Particulars of Voting Rights (in each class of securities)			No. of Shares (or Voting Rights) held	Percentage of Total Shares (or Voting Rights) held	Number of Locked-in Shares	Number of Shares pledged or otherwise encumbered			Number of shares not held in dematerialized form		
								No. of Voting Rights						No. of Shares (or Voting Rights) held	Percentage of Total Shares (or Voting Rights) held	No. (i)		No. (ii)	No. (iii)
								Class (a)	Class (b)	Total									
3	Institutions																		
3.1	Mutual Funds																		
3.1.1	Equity Linked Savings Scheme																		
3.1.2	Automatic Investment Plans																		
3.1.3	Foreign Currency Convertible Bonds																		
3.1.4	Foreign Currency Convertible Preference Shares																		
3.1.5	Foreign Currency Convertible Debentures																		
3.1.6	Foreign Currency Convertible Warrants																		
3.1.7	Insurance Companies																		
3.1.8	Finance Companies																		
3.1.9	Banking Companies																		
3.1.10	Other Financial Institutions																		
3.1.11	Sub Total (3.1)																		
3.2	Other Institutions																		
3.2.1	Government of India																		
3.2.2	Central Government Ministries/Departments																		
3.2.3	State Government																		
3.2.4	Local Government																		
3.2.5	Other Government Institutions																		
3.2.6	Non-Government Institutions																		
3.2.7	Sub Total (3.2)																		
3.3	Individuals																		
3.3.1	Individuals (Shareholders holding shares in physical form)																		
3.3.1.1	Individuals (Shareholders holding shares in physical form)																		
3.3.1.2	Individuals (Shareholders holding shares in physical form)																		
3.3.1.3	Individuals (Shareholders holding shares in physical form)																		
3.3.1.4	Individuals (Shareholders holding shares in physical form)																		
3.3.1.5	Individuals (Shareholders holding shares in physical form)																		
3.3.1.6	Individuals (Shareholders holding shares in physical form)																		
3.3.1.7	Individuals (Shareholders holding shares in physical form)																		
3.3.1.8	Individuals (Shareholders holding shares in physical form)																		
3.3.1.9	Individuals (Shareholders holding shares in physical form)																		
3.3.1.10	Individuals (Shareholders holding shares in physical form)																		
3.3.1.11	Individuals (Shareholders holding shares in physical form)																		
3.3.1.12	Individuals (Shareholders holding shares in physical form)																		
3.3.1.13	Individuals (Shareholders holding shares in physical form)																		
3.3.1.14	Individuals (Shareholders holding shares in physical form)																		
3.3.1.15	Individuals (Shareholders holding shares in physical form)																		
3.3.1.16	Individuals (Shareholders holding shares in physical form)																		
3.3.1.17	Individuals (Shareholders holding shares in physical form)																		
3.3.1.18	Individuals (Shareholders holding shares in physical form)																		
3.3.1.19	Individuals (Shareholders holding shares in physical form)																		
3.3.1.20	Individuals (Shareholders holding shares in physical form)																		
3.3.1.21	Individuals (Shareholders holding shares in physical form)																		
3.3.1.22	Individuals (Shareholders holding shares in physical form)																		
3.3.1.23	Individuals (Shareholders holding shares in physical form)																		
3.3.1.24	Individuals (Shareholders holding shares in physical form)																		
3.3.1.25	Individuals (Shareholders holding shares in physical form)																		
3.3.1.26	Individuals (Shareholders holding shares in physical form)																		
3.3.1.27	Individuals (Shareholders holding shares in physical form)																		
3.3.1.28	Individuals (Shareholders holding shares in physical form)																		
3.3.1.29	Individuals (Shareholders holding shares in physical form)																		
3.3.1.30	Individuals (Shareholders holding shares in physical form)																		
3.3.1.31	Individuals (Shareholders holding shares in physical form)																		
3.3.1.32	Individuals (Shareholders holding shares in physical form)																		
3.3.1.33	Individuals (Shareholders holding shares in physical form)																		
3.3.1.34	Individuals (Shareholders holding shares in physical form)																		
3.3.1.35	Individuals (Shareholders holding shares in physical form)																		
3.3.1.36	Individuals (Shareholders holding shares in physical form)																		
3.3.1.37	Individuals (Shareholders holding shares in physical form)																		
3.3.1.38	Individuals (Shareholders holding shares in physical form)																		
3.3.1.39	Individuals (Shareholders holding shares in physical form)																		
3.3.1.40	Individuals (Shareholders holding shares in physical form)																		
3.3.1.41	Individuals (Shareholders holding shares in physical form)																		
3.3.1.42	Individuals (Shareholders holding shares in physical form)																		
3.3.1.43	Individuals (Shareholders holding shares in physical form)																		
3.3.1.44	Individuals (Shareholders holding shares in physical form)																		
3.3.1.45	Individuals (Shareholders holding shares in physical form)																		
3.3.1.46	Individuals (Shareholders holding shares in physical form)																		
3.3.1.47	Individuals (Shareholders holding shares in physical form)																		
3.3.1.48	Individuals (Shareholders holding shares in physical form)																		
3.3.1.49	Individuals (Shareholders holding shares in physical form)																		
3.3.1.50	Individuals (Shareholders holding shares in physical form)																		
3.3.1.51	Individuals (Shareholders holding shares in physical form)																		
3.3.1.52	Individuals (Shareholders holding shares in physical form)																		
3.3.1.53	Individuals (Shareholders holding shares in physical form)																		
3.3.1.54	Individuals (Shareholders holding shares in physical form)																		
3.3.1.55	Individuals (Shareholders holding shares in physical form)																		
3.3.1.56	Individuals (Shareholders holding shares in physical form)																		
3.3.1.57	Individuals (Shareholders holding shares in physical form)																		
3.3.1.58	Individuals (Shareholders holding shares in physical form)																		
3.3.1.59	Individuals (Shareholders holding shares in physical form)																		
3.3.1.60	Individuals (Shareholders holding shares in physical form)																		
3.3.1.61	Individuals (Shareholders holding shares in physical form)																		
3.3.1.62	Individuals (Shareholders holding shares in physical form)																		
3.3.1.63	Individuals (Shareholders holding shares in physical form)																		
3.3.1.64	Individuals (Shareholders holding shares in physical form)																		
3.3.1.65	Individuals (Shareholders holding shares in physical form)																		
3.3.1.66	Individuals (Shareholders holding shares in physical form)																		
3.3.1.67	Individuals (Shareholders holding shares in physical form)																		
3.3.1.68	Individuals (Shareholders holding shares in physical form)																		
3.3.1.69	Individuals (Shareholders holding shares in physical form)																		
3.3.1.70	Individuals (Shareholders holding shares in physical form)																		
3.3.1.71	Individuals (Shareholders holding shares in physical form)																		
3.3.1.72	Individuals (Shareholders holding shares in physical form)																		
3.3.1.73	Individuals (Shareholders holding shares in physical form)																		
3.3.1.74	Individuals (Shareholders holding shares in physical form)																		
3.3.1.75	Individuals (Shareholders holding shares in physical form)																		
3.3.1.76	Individuals (Shareholders holding shares in physical form)																		
3.3.1.77	Individuals (Shareholders holding shares in physical form)																		
3.3.1.78	Individuals (Shareholders holding shares in physical form)																		
3.3.1.79	Individuals (Shareholders holding shares in physical form)																		
3.3.1.80	Individuals (Shareholders holding shares in physical form)																		
3.3.1.81	Individuals (Shareholders holding shares in physical form)																		
3.3.1.82	Individuals (Shareholders holding shares in physical form																		

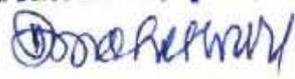
Basuti Sales & Trading Private Limited

Table IV - Statement showing shareholding pattern of the Non Promoter- Non Public shareholders

Category & Name of the shareholder	Nos. of shares held	Nos. of fully paid up equity shares held	Partly paid-up equity shares held	Nos. of shares underlying Depository Receipts	Total nos. shares held	Shareholding % calculated as per SCRR, 1957 As a % of (A+B+C)	Number of Voting Rights held in each class of securities			Nos. of Shares Underlying Outstanding convertible securities (including Warrants)	Shareholding as a % assuming full conversion of convertible securities (as a percentage of diluted share capital)	Number of Locked In shares		Number of Shares pledged or otherwise encumbered		Number of equity shares held in dematerialized form	
							No. of Voting Rights		Total as a % of (A+B+C)			No. (X)	As a % of total shares held (Y)	No. (Z)	As a % of total shares held (W)		
							Class eq. 1	Class eq. 2/Total									
(1)	(2)	(3)	(4)	(5)	(6)	(7)	(8)			(9)	(10)	(11)	(12)	(13)	(14)	(15)	
1. Custodian/CB Holder	0	0	0	0	0	0	0	0	0	0	0	0	0	0	0	0	0
Employee Benefit Trust (under SEBI (Share Based Employee Benefit) Regulations, 2014)	0	0	0	0	0	0.0000	0	0	0	0	0	0	0	0	0	0	0
Total Non Promoter- Non Public Shareholding (C-ICR)(C10)	0	0	0	0	0	0	0	0	0	0	0	0	0	0	0	0	0

Note :
 (1) PAN would not be displayed on website of Stock Exchange(s).
 (2) The above format needs to disclose name of all holders holding more than 1% of total number of shares.
 (3) W.r.t. the information pertaining to Depository Receipts, the same may be disclosed in the respective columns to the extent information available and the balance to be disclosed as held by custodian.



For Basuti Sales and Trading Private Limited

 Director/Authorised Signatory

Sr. No.	Details of the SBO				Details of the registered owner				Details of holding/ exercise of right of the SBO in the					Date of creation / acquisition of significant beneficial interest
	Name	Passport No. in case of a foreign national	Nationality	Nationality (Applicable in case of Any other is selected)	Name	Passport No. in case of a foreign national	Nationality	Nationality (Applicable in case of Any other is selected)	Whether by virtue of:					
								Shares	Voting rights	Rights on distributable dividend or any other distribution	Exercise of control	Exercise of significant influence		
1	Kishore Biyani		Indian				Indian	0			No	Yes	29/08/2020	



For Basuti Sales and Trading Private Limited

Donee Khatwani

Director/Authorised Signatory

Pre-Merger Shareholding Pattern

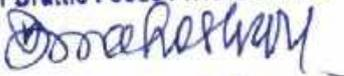
Shareholding Pattern under Regulation 31 of SEBI (Listing Obligations and Disclosure Requirements) Regulations, 2015		
1	Name of Entity: Brattle Foods Private Limited	
2	Scrip Code/Name of Scrip/Class of Security: Equity shares	
3	Share Holding Pattern Filed under: Reg. 31(1)(a)/Reg. 31(1)(b)/Reg.31(1)(c)	
a.	If under 31(1)(b) then indicate the report for Quarter ending	29-Aug-20
b.	If under 31(1)(c) then indicate date of allotment/extinguishment	
4	Declaration: The Listed entity is required to submit the following declaration to the extent of submission of information:-	

Sl. No.	Particulars	Yes*	No*
1	Whether the Listed Entity has issued any partly paid up shares?		No
2	Whether the Listed Entity has issued any Convertible Securities or Warrants?		No
3	Whether the Listed Entity has any shares against which depository receipts are issued?		No
4	Whether the Listed Entity has any shares in locked-in?		No
5	Whether any shares held by promoters are pledge or otherwise encumbered?		No
6	Whether Company has equity shares with differential voting rights?		No
7	Whether Listed Entity has any significant beneficial owner?		No

NOTE: Post merger shareholding pattern is not applicable as the company will be merged with Future Enterprises Limited

* If the Listed Entity selects the option 'No' for the questions above, the columns for the partly paid up shares, Outstanding Convertible Securities/Warrants, depository receipts, locked-in shares, No of shares pledged or otherwise encumbered by promoters, as applicable, shall not be displayed at the time of dissemination on the Stock Exchange website. Also wherever there is 'No' declared by Listed Entity in above table the values will be considered as 'Zero' by default on submission of the format of holding of specified securities.



For Brattle Foods Private Limited

 Director/Authorised Signatory

Brattle Foods Private Limited

Table 7 - Summary Statement holding of specified securities

Category	Category of shareholder	Number of shares held	No. of fully paid up equity shares held	No. of Equity shares held	No. of shares under lock-in or restriction	Total nos. shares held	Shareholding as a % of total no. of shares (calculated as per SCRR, 1957)	Number of Voting Rights held in each class of securities			No. of Shares Underlying Outstanding convertible securities (including warrants)	Shareholding as a % according to conversion of convertible securities (as a percentage of share capital)	Number of locked in shares		Number of Shares pledged or otherwise encumbered		Number of equity shares held in dematerialised form	
								No. of Voting Rights					Total as a % of (A+B+C)	No. (a)	As a % of total shares held	No. (a)		As a % of total shares held
								Class no. X	Class no. Y	Total								
IS	SH	SH1	SH2	SH3	SH4	(SH1 + SH2 + SH3 + SH4)	(SH6 as a % of (A+B+C))	SH5			SH7	(SH7 - SH8 - SH9) As a % of (A+B+C)	SH10	SH11	SH12	SH13	SH14	
(A)	Executive & Director Group	7	9294272	0	0	9294272	92.94272	9294272	0	9294272	100.0000	0	0.0000	0	0.0000	0	0.0000	0
(B)	Public	0	0	0	0	0	0.0000	0	0	0.0000	0	0.0000	0	0.0000	0	0.0000	0	
(C)	Non Promoter - Non Public	0	0	0	0	0	0.0000	0	0	0.0000	0	0.0000	0	0.0000	0	0.0000	0	
(D)	Shares Underlying	0	0	0	0	0	0.0000	0	0	0.0000	0	0.0000	0	0.0000	0	0.0000	0	
(E)	Shares Held By Employees Staff	0	0	0	0	0	0.0000	0	0	0.0000	0	0.0000	0	0.0000	0	0.0000	0	
	Total	7	9294272	0	0	9294272	92.94272	9294272	0	9294272	100.0000	0	0.0000	0	0.0000	0	0.0000	0



For Brattle Foods Private Limited

Dona Chopra
Director/Authorised Signatory

Brattle Foods Private Limited

Table B - Statement showing shareholding pattern of the Promoter and Promoter Group

Category & Name of the Shareholders	No. of shares held	No. of fully paid up equity shares held	Partly paid-up equity shares held	No. of shares underlying Depository Receipts	Total nos. shares held	Shareholding % calculated as per SCOP, 1987 As a % of (A+B+C)	Number of voting rights held in each class of securities			No. of Shares underlying outstanding convertible securities (including Warrants)	Shareholding, as a % assuming full conversion of convertible securities (as a percentage of diluted share capital)	Number of Locked in shares		Number of Shares pledged or otherwise encumbered		Number of equity shares held in dematerialized form	
							No of voting rights					Total as a % of (A+B+C)	No. (x)	As a % of total shares held (y)	No. (z)		As a % of total shares held (w)
							Class eq. 1	Class eq. 2	Total								
(I)	(II)	(III)	(IV)	(V)	(VI) = (II)+(IV)+(V)	(VII) As a % of (A+B+C)	(X)			(Y)	(Z)	(W)	(Z)	(W)			
1. Indian																	
(a) Individuals / Hindu Undivided Family	0	0	0	0	0	0.0000	0	0	0	0.0000	0	0.0000	0	0.0000	0	0.0000	
Chandra Prakash Mishra	3	1	0	0	4	0.0000	1	0	1	0.0000	0	0.0000	0	0.0000	0	0.0000	
Omach Maheshwar	2	1	0	0	3	0.0000	1	0	1	0.0000	0	0.0000	0	0.0000	0	0.0000	
Sanjay Ramprasad Koth	2	1	0	0	3	0.0000	1	0	1	0.0000	0	0.0000	0	0.0000	0	0.0000	
Deepak Nandkishore Tanna	2	1	0	0	3	0.0000	1	0	1	0.0000	0	0.0000	0	0.0000	0	0.0000	
Shri Bha Nandkishore Tanna	2	1	0	0	3	0.0000	1	0	1	0.0000	0	0.0000	0	0.0000	0	0.0000	
Vinod K Sharma	2	1	0	0	3	0.0000	1	0	1	0.0000	0	0.0000	0	0.0000	0	0.0000	
(b) Central Government / State Government (a)	0	0	0	0	0	0.0000	0	0	0	0.0000	0	0.0000	0	0.0000	0	0.0000	
(c) Financial Institutions / Banks	0	0	0	0	0	0.0000	0	0	0	0.0000	0	0.0000	0	0.0000	0	0.0000	
(d) Any Other (Specify)	0	0	0	0	0	0.0000	0	0	0	0.0000	0	0.0000	0	0.0000	0	0.0000	
Boiler Corporation	1	9226165	0	0	9226166	99.9999	9226165	0	9226166	99.9999	0	9226166	0	0.0000	0	0.0000	
FutureCeasar India Limited	1	9226165	0	0	9226166	99.9999	9226165	0	9226166	99.9999	0	9226166	0	0.0000	0	0.0000	
Sub Total (A)(1)	7	9226172	0	0	9226172	100.0000	9226172	0	9226172	100.0000	0	9226172	0	0.0000	0	0.0000	
2. Foreign																	
(a) Individuals (Non-Resident Individuals / Foreign Individuals)	0	0	0	0	0	0.0000	0	0	0	0.0000	0	0.0000	0	0.0000	0	0.0000	
(b) Government	0	0	0	0	0	0.0000	0	0	0	0.0000	0	0.0000	0	0.0000	0	0.0000	
(c) Institutions	0	0	0	0	0	0.0000	0	0	0	0.0000	0	0.0000	0	0.0000	0	0.0000	
(d) Foreign Portfolio Investor	0	0	0	0	0	0.0000	0	0	0	0.0000	0	0.0000	0	0.0000	0	0.0000	
(e) Any Other (Specify)	0	0	0	0	0	0.0000	0	0	0	0.0000	0	0.0000	0	0.0000	0	0.0000	
Sub Total (A)(2)	0	0	0	0	0	0.0000	0	0	0	0.0000	0	0.0000	0	0.0000	0	0.0000	
Total Shareholding Of Promoter And Promoter Group (A) = (A)(1)+(A)(2)	7	9226172	0	0	9226172	100.0000	9226172	0	9226172	100.0000	0	9226172	0	0.0000	0	0.0000	

Details of Shares which remain unclaimed may be given here along with details such as: name of the shareholder, outstanding shares in demat/untaken expense account, voting rights which are frozen etc.

Note:
 (1) IPRN would not be displayed on website of Stock Exchange(s).
 (2) The term "this document" has the same meaning as assigned under regulation 38(1) of SEBI (Substantial Acquisition of Shares and Takeovers) Regulations, 2011.



For Brattle Foods Private Limited

 Director/Authorised Signatory

Table B: Statement showing the holding pattern of the Equity shareholders:

Sl. No.	Category & Name of the Shareholders	Class of Shares	No. of Equity Shares held	Partly paid-up equity shares held	No. of shares underlying Depository Receipts	Total No. shares held (A) = (B) + (C) + (D) + (E)	Shareholding % (calculated as per SCRR, 1957 as amended)	Number of Locked in Equity Shares in each class of securities			No. of Shares Underlying Outstanding Convertible Securities (including Warrants)	Shareholding % of the company (calculated as per SCRR, 1957 as amended)	Number of Locked in Shares			Number of Shares pledged or otherwise encumbered	Number of Equity Shares held in Demat mode only
								No. of Locked in Equity Shares					No. (I)	No. (II)	No. (III)		
								Class (A)	Class (B)	Total							
(1)	(2)	(3)	(4)	(5)	(6)	(7)	(8)	(9)	(10)	(11)	(12)	(13)	(14)	(15)	(16)		
1.	MRP SCHEME																
(A)	Mutual Funds																
(B)	Insurance Corporations																
(C)	Foreign Institutional Investors																
(D)	Foreign Venture Capital Investors																
(E)	Foreign Portfolio Investors																
(F)	Domestic Institutional Investors																
(G)	Insurance Companies																
(H)	Private Equity Funds																
(I)	Non-Dematerialized																
	Sub Total (B-I)																
2.	Central Government/ State Government/ NRI																
(A)	Residual of India																
	Sub Total (A)																
3.	Manufacturers																
(A)	Individual Shareholders holding securities through Depository																
(B)	Individual Shareholders holding securities through Depository																
(C)	Individual Shareholders holding securities through Depository																
(D)	Individual Shareholders holding securities through Depository																
(E)	Individual Shareholders holding securities through Depository																
(F)	Individual Shareholders holding securities through Depository																
(G)	Individual Shareholders holding securities through Depository																
(H)	Individual Shareholders holding securities through Depository																
(I)	Individual Shareholders holding securities through Depository																
(J)	Individual Shareholders holding securities through Depository																
(K)	Individual Shareholders holding securities through Depository																
(L)	Individual Shareholders holding securities through Depository																
(M)	Individual Shareholders holding securities through Depository																
(N)	Individual Shareholders holding securities through Depository																
(O)	Individual Shareholders holding securities through Depository																
(P)	Individual Shareholders holding securities through Depository																
(Q)	Individual Shareholders holding securities through Depository																
(R)	Individual Shareholders holding securities through Depository																
(S)	Individual Shareholders holding securities through Depository																
(T)	Individual Shareholders holding securities through Depository																
(U)	Individual Shareholders holding securities through Depository																
(V)	Individual Shareholders holding securities through Depository																
(W)	Individual Shareholders holding securities through Depository																
(X)	Individual Shareholders holding securities through Depository																
(Y)	Individual Shareholders holding securities through Depository																
(Z)	Individual Shareholders holding securities through Depository																
	Sub Total (A-Z)																
	Total Public Shareholding (B-I) + (A-Z)																

Details of the shareholders holding as per the Consent including their Shareholding % (A) and (B) as follows:

Name of Public Shareholder: _____ % Holding: _____

Details of the shareholders holding as per the Consent including their Shareholding % (A) and (B) as follows:

Name of Shareholder: _____ % Holding: _____

Notes:

1. Acknowledgement is not required in case of locked in equity.
2. The above format needs to be disclosed along with the name of the shareholder/holder/pledger/pledgee holding more than 2% of the number of shares.
3. As on the date of filing of this document, the same may be disclosed in the respective columns in the above information table will be taken to be disclosed as held by individual.



For Brattle Foods Private Limited
Donalhetwar
 Director/Authorised Signatory

Brattle Foods Private Limited

Table IV - Statement showing shareholding pattern of the Non Promoter- Non Public Shareholder

Category & Name of the Shareholder	Nos. of shares held	No. of fully paid up equity shares held	Partly paid-up equity shares held	No. of shares underlying Depository Receipts	Total nos. shares held	Shareholding % calculated as per SCRA, 1957 As a % of (A+B+C)	Number of Voting Rights held in each class of securities			No. of Shares Underlying Outstanding convertible securities (including Warrants)	Shareholding as a % assuming full conversion of convertible securities (as a percentage of diluted share capital)	Number of Locked In shares		Number of Shares pledged or otherwise encumbered		Number of equity shares held in dematerialized form
							No of Voting Rights					No. (A)	As a % of total shares held (A)	No. (B)	As a % of total shares held (B)	
							Class eq. X	Class eq. Y	Total							
					(V) = (B)+(C)+(D)	(VI) (As a % of (A+B+C))			(VII)	(VIII) = (VI) - (IX) As a % of (A+B+C)		(X)	(XI)	(XII)	(XIII)	
1. Custodian/CR Holder	0	0	0	0	0	0	0	0	0	0	0	0	0	0	0	
Employee Benefit Trust (under SEBI (Share based Employee Benefit) Regulations, 2014)	0	0	0	0	0	0	0	0	0	0	0	0	0	0	0	
Total Non-Promoter- Non Public Shareholding (C) = (C)+(D)+(E)	0	0	0	0	0	0	0	0	0	0	0	0	0	0	0	

- Note :-
 (1) PAN would not be disclosed on website of Stock Exchange(s).
 (2) The above format needs to disclose name of all holders holding more than 1% of total number of shares.
 (3) W.r.t. the information pertaining to Depository Receipts, the same may be disclosed in the respective columns to the extent information available and the balance to be disclosed as held by custodian.



For Brattle Foods Private Limited

 Director/Authorized Signatory

Sr. No.	Details of the SBO				Details of the registered owner				Details of holding/ exercise of right of the SBO in the					Date of creation / acquisition of significant beneficial interest	
	Name	Passport No. in case of a foreign national	Nationality	Nationality (Applicable in case of Any other is selected)	Name	Passport No. in case of a foreign national	Nationality	Nationality (Applicable in case of Any other is selected)	Whether by virtue of:						
									Shares	Voting rights	Rights on distributable dividend or any other distribution	Exercise of control	Exercise of significant influence		
1	Kishore Bryani		Indian				Indian			0			No	Yes	29/08/2020



For Brattle Foods Private Limited

Dorehelwar
Director/Authorised Signatory

Pre-Merger Shareholding Pattern

Shareholding Pattern under Regulation 31 of SEBI (Listing Obligations and Disclosure Requirements) Regulations, 2015		
1	Name of Listed Entity: BRATTLE FOODS PRIVATE LIMITED	
2	Scrip Code/Name of Scrip/Class of Security: Preference Equity shares	
3	Share Holding Pattern Filed under: Reg. 31(1)(a)/Reg. 31(1)(b)/Reg.31(1)(c)	
a.	If under 31(1)(b) then indicate the report for Quarter ending	29-Aug-20
b.	If under 31(1)(c) then indicate date of allotment/extinguishment	
4	Declaration: The Listed entity is required to submit the following declaration to the extent of submission of information:-	

Sl. No.	Particulars	Yes*	No*
1	Whether the Listed Entity has issued any partly paid up shares?		No
2	Whether the Listed Entity has issued any Convertible Securities or Warrants?		No
3	Whether the Listed Entity has any shares against which depository receipts are issued?		No
4	Whether the Listed Entity has any shares in locked-in?		No
5	Whether any shares held by promoters are pledge or otherwise encumbered?		No
6	Whether Company has preference shares with differential voting rights?		No
7	Whether Listed Entity has any significant beneficial owner?		No

NOTE: Post merger shareholding pattern is not applicable as the company will be merged with Future Enterprises Limited

* If the Listed Entity selects the option 'No' for the questions above, the columns for the partly paid up shares, Outstanding Convertible Securities/Warrants, depository receipts, locked-in shares, No of shares pledged or otherwise encumbered by promoters, as applicable, shall not be displayed at the time of dissemination on the Stock Exchange website. Also wherever there is 'No' declared by Listed Entity in above table the values will be considered as 'Zero' by default on submission of the format of holding of specified securities.

For BRATTLE FOODS PRIVATE LIMITED



Authorised Signatory



BRATTLE FOODS PRIVATE LIMITED
Table I - Summary Statement holding of specified securities

Category	Category of shareholder	Number of shareholders	No. of fully paid up preference shares held	No. of Partly paid-up preference shares held	No. of shares underlying Depository Receipts	Total nos. shares held	Shareholding as a % of total no. of shares (calculated as per SCRR, 1957)	Number of Voting Rights held in each class of securities			No. of Shares Underlying Outstanding convertible securities (including Warrants)	Shareholding as a % assuming full conversion of convertible securities (as a percentage of diluted share capital)	Number of Locked in shares		Number of Shares pledged or otherwise encumbered		Number of preference shares held in dematerialised form	
								No of Voting Rights					Total as a % of (A+B+C)	No. (a)	As a % of total Shares held(b)	No. (a)		As a % of total Shares held(b)
								Class eg: X	Class eg: y	Total								
(I)	(II)	(III)	(IV)	(V)	(VI)	(VII) = (IV)+(V)+ (VI)	(VIII)As a % of (A+B+C2)	(IX)			(X)	(XI)= (VII)+(X) As a % of (A+B+C2)	(XII)		(XIII)		(XIV)	
(A)	Promoter & Promoter Group	0	0	0	0	0	0.0000	0	0	0	0.0000	0	0.0000	0	0.0000	0	0.0000	0
(B)	Public	1	13700	0	0	13700	100.0000	13700	0	13700	100.0000	0	0.0000	0	0.0000	0	0.0000	0
(C)	Non Promoter - Non Public	0	0	0	0	0	0.0000	0	0	0	0.0000	0	0.0000	0	0.0000	0	0.0000	0
(C1)	Shares Underlying DRs	0	0	0	0	0	0.0000	0	0	0	0.0000	0	0.0000	0	0.0000	0	0.0000	0
(C2)	Shares Held By Employee Trust	0	0	0	0	0	0.0000	0	0	0	0.0000	0	0.0000	0	0.0000	0	0.0000	0
	Total	1	13700	0	0	13700	100.0000	13700	0	13700	100.00	0	0.0000	0	0.0000	0	0.0000	0

For BRATTLE FOODS PRIVATE LIMITED

Authorised Signatory



BRATTLE FOODS PRIVATE LIMITED

Table II - Statement showing shareholding pattern of the Promoter and Promoter Group

	Category & Name of the shareholders	Nos. of shareholders	No. of fully paid up preference shares held	Partly paid-up preference shares held	No. of shares underlying Depository Receipts	Total nos. shares held	Shareholding % calculated as per SCRR, 1957 As a % of (A+B+C2)	Number of Voting Rights held in each class of securities				No. of Shares Underlying Outstanding convertible securities (including Warrants)	Shareholding, as a % assuming full conversion of convertible securities (as a percentage of diluted share capital)	Number of Locked in shares		Number of Shares pledged or otherwise encumbered**		Number of preference shares held in dematerialised form
								No of Voting Rights			Total as a % of (A+B+C)			No. (a)	As a % of total Shares held(b)	No. (a)	As a % of total Shares held (b)	
								Class eg: X	Class eg: Y	Total								
	(I)	(III)	(IV)	(V)	(VI)	(VII) = (IV)+(V)+(VI)	(VIII) As a % of (A+B+C2)	(IX)				(X)	(XI) = (VII)+(X) As a % of (A+B+C2)	(XII)		(XIII)		(XIV)
1	Indian																	
(a)	Individuals / Hindu Undivided Family	0	0	0	0	0	0.0000	0	0	0	0.0000	0	0.0000	0	-	0	0.0000	0
		0	0	0	0	0	0.0000	0	0	0	0.0000	0	0.0000	0	0.0000	0	0.0000	0
		0	0	0	0	0	0.0000	0	0	0	0.0000	0	0.0000	0	0.0000	0	0.0000	0
		0	0	0	0	0	0.0000	0	0	0	0.0000	0	0.0000	0	0.0000	0	0.0000	0
		0	0	0	0	0	0.0000	0	0	0	0.0000	0	0.0000	0	0.0000	0	0.0000	0
		0	0	0	0	0	0.0000	0	0	0	0.0000	0	0.0000	0	0.0000	0	0.0000	0
(b)	Central Government / State Government(s)	0	0	0	0	0	0.0000	0	0	0	0.0000	0	0.0000	0	0.0000	0	0.0000	0
(c)	Financial Institutions / Banks	0	0	0	0	0	0.0000	0	0	0	0.0000	0	0.0000	0	0.0000	0	0.0000	0
(d)	Any Other (Specify)																	
	Bodies Corporate	0	0	0	0	0	0.0000	0	0	0	0.0000	0.0000	0.0000	0	0.0000	0	0.0000	0
		0	0	0	0	0	0.0000	0	0	0	0.0000	0	0.0000	0	0.0000	0	0.0000	0
	Sub Total (A)(1)	0	0	0	0	0	0.0000	0	0	0	0.0000	0	0.0000	0	0.0000	0	0.0000	0
2	Foreign																	
(a)	Individuals (Non-Resident Individuals / Foreign Individuals)	0	0	0	0	0	0.0000	0	0	0	0.0000	0	0.0000	0	0.0000	0	0.0000	0
(b)	Government	0	0	0	0	0	0.0000	0	0	0	0.0000	0	0.0000	0	0.0000	0	0.0000	0
(c)	Institutions	0	0	0	0	0	0.0000	0	0	0	0.0000	0	0.0000	0	0.0000	0	0.0000	0
(d)	Foreign Portfolio Investor	0	0	0	0	0	0.0000	0	0	0	0.0000	0	0.0000	0	0.0000	0	0.0000	0
(e)	Any Other (Specify)	0	0	0	0	0	0.0000	0	0	0	0.0000	0	0.0000	0	0.0000	0	0.0000	0
	Sub Total (A)(2)	0	0	0	0	0	0.0000	0	0	0	0.0000	0	0.0000	0	0.0000	0	0.0000	0
	Total Shareholding Of Promoter And Promoter Group (A)= (A)(1)+(A)(2)	0	0	0	0	0	0.0000	0	0	0	0.0000	0	0.0000	0	0.0000	0	0.0000	0

Details of Shares which remain unclaimed may be given hear along with details such as number of shareholders, outstanding shares held in demat/unclaimed suspense account, voting rights which are frozen etc.

Note:
 (1) PAN would not be displayed on website of Stock Exchange(s).
 (2) The term 'Encumbrance' has the same meaning as assigned under regulation 28(3) of SEBI (Substantial Acquisition of Shares and Takeovers) Regulations, 2011.

For BRATTLE FOODS PRIVATE LIMITED

Authorised Signatory



Table III - Statement showing shareholding pattern of the Public shareholder																		
Sl.No.	Category & Name of the shareholders	Nos. of shareholders	No. of fully paid up preference shares held	Partly paid-up preference shares held	No. of shares underlying Depository Receipts	Total nos. shares held	Shareholding % calculated as per SCRR, 1957 As a % of (A+B+C2)	Number of Voting Rights held in each class of securities			No. of Shares Underlying Outstanding convertible securities (including Warrants)	Shareholding, as a % assuming full conversion of convertible securities (as a percentage of diluted share capital)	Number of Locked in shares		Number of Shares pledged or otherwise encumbered		Number of preference shares held in dematerialised form	
								No of Voting Rights					Total as a % of (A+B+C)	No. (a)	As a % of total Shares held (b)	No. (a)		As a % of total Shares held(b)
								Class eg: X	Class eg: Y	Total								
(I)	(II)	(IV)	(V)	(VI)	(VII) = (IV)+(V)+(VI)	(VIII) As a % of (A+B+C2)	(IX)			(X)	(XI) = (VII)+(X) As a % of (A+B+C2)	(XII)		(XIII)		(XIV)		
1	Institutions																	
(a)	Mutual Fund	0	0	0	0	0	0.000	0	0	0	0.000	0	0.000	0	0.000	NA	NA	0
(b)	Venture Capital Funds	0	0	0	0	0	0.000	0	0	0	0.000	0	0.000	0	0.000	NA	NA	0
(c)	Alternate Investment Funds	0	0	0	0	0	0.000	0	0	0	0.000	0	0.000	0	0.000	NA	NA	0
(d)	Foreign Venture Capital Investors	0	0	0	0	0	0.000	0	0	0	0.000	0	0.000	0	0.000	NA	NA	0
(e)	Foreign Portfolio Investor	0	0	0	0	0	0.000	0	0	0	0.000	0	0.000	0	0.000	NA	NA	0
(f)	Financial Institutions / Banks	0	0	0	0	0	0.000	0	0	0	0.000	0	0.000	0	0.000	NA	NA	0
(g)	Insurance Companies	0	0	0	0	0	0.000	0	0	0	0.000	0	0.000	0	0.000	NA	NA	0
(h)	Provident Funds/ Pension Funds	0	0	0	0	0	0.000	0	0	0	0.000	0	0.000	0	0.000	NA	NA	0
(i)	Any Other (Specify)	0	0	0	0	0	0.000	0	0	0	0.000	0	0.000	0	0.000	NA	NA	0
	Sub Total (B)(1)	0	0	0	0	0	0.000	0	0	0	0.000	0	0.000	0	0.000	NA	NA	0
2	Central Government/ State Government(s)/ President of India	0	0	0	0	0	0.000	0	0	0	0.000	0	0.000	0	0.000	NA	NA	0
	Sub Total (B)(2)	0	0	0	0	0	0.000	0	0	0	0.000	0	0.000	0	0.000	NA	NA	0
3	Non-Institutions	0	0	0	0	0	0.000	0	0	0	0.000	0	0.000	0	0.000	NA	NA	0
(a)	Individuals	0	0	0	0	0	0.000	0	0	0	0.000	0	0.000	0	0.000	NA	NA	0
	i. Individual shareholders holding nominal share capital up to Rs. 2 lakhs.	0	0	0	0	0	0.000	0	0	0	0.000	0	0.000	0	0.000	NA	NA	0
	ii. Individual shareholders holding nominal share capital in excess of Rs. 2 lakhs.	0	0	0	0	0	0.000	0	0	0	0.000	0	0.000	0	0.000	NA	NA	0
(b)	NBFCs registered with RBI	0	0	0	0	0	0.000	0	0	0	0.000	0	0.000	0	0.000	NA	NA	0
(c)	Employee Trusts	0	0	0	0	0	0.000	0	0	0	0.000	0	0.000	0	0.000	NA	NA	0
(d)	Overseas Depositories(holding DRs) (balancing figure)	0	0	0	0	0	0.000	0	0	0	0.000	0	0.000	0	0.000	NA	NA	0
(e)	Any Other (Specify)	0	13700	0	0	13700	100.000	13700	0	13700	100.000	0	100.000	0	0.000	NA	NA	0
	Trusts	0	0	0	0	0	0.000	0	0	0	0.000	0	0.000	0	0.000	NA	NA	0
	Foreign Nationals	0	0	0	0	0	0.000	0	0	0	0.000	0	0.000	0	0.000	NA	NA	0
	Hindu Undivided Family	0	0	0	0	0	0.000	0	0	0	0.000	0	0.000	0	0.000	NA	NA	0
	Non Resident Indians (Non Repat)	0	0	0	0	0	0.000	0	0	0	0.000	0	0.000	0	0.000	NA	NA	0
	Non Resident Indians (Repat)	0	0	0	0	0	0.000	0	0	0	0.000	0	0.000	0	0.000	NA	NA	0
	Clearing Member	0	0	0	0	0	0.000	0	0	0	0.000	0	0.000	0	0.000	NA	NA	0
	Bodies Corporate	1	13700	0	0	13700	100.000	13700	0	13700	100.000	0	100.000	0	0.000	NA	NA	0
	Syntex Trading & Agency Pvt Ltd		13700			13700	100.000	13700		13700	100.000	0	100.000	0	0.000	NA	NA	0
	Directors and Directors' Relatives	0	0	0	0	0	0.000	0	0	0	0.000	0	0.000	0	0.000	NA	NA	0
	Sub Total (B)(3)	0	13700	0	0	13700	100.000	13700	0	13700	100.000	0	100.000	0	0.000	NA	NA	0
	Total Public Shareholding (B)= (B)(1)+(B)(2)+(B)(3)	0	13700	0	0	13700	100.000	13700	0	13700	100.000	0	100.000	0	0.000	NA	NA	0

Details of the shareholders acting as persons in Concert including their Shareholding (No. and %):

Name of Public Shareholder	% holding
-	-

13700

Details of Shares which remain unclaimed may be given hear along with details such as number of shareholders, outstanding shares held in demat/unclaimed suspense account, voting rights which are frozen etc.

No. of shareholders
0

Notes:

- PAN would not be displayed on website of Stock Exchange(s).
- The above format needs to be disclosed along with the name of following persons:Institutions/Non Institutions holding more than 1% of total number of shares
- W.r.t. the information pertaining to Depository Receipts, the same may be disclosed in the respective columns to the extent information available and the balance to be disclosed as held by custodian.

For BRATTLE FOODS PRIVATE LIMITED

Donaresh Kumar

Authorised Signatory



BRATTLE FOODS PRIVATE LIMITED
Table IV - Statement showing shareholding pattern of the Non Promoter- Non Public shareholder

	Category & Name of the shareholders	Nos. of shareholders	No. of fully paid up preference shares held	Partly paid-up preference shares held	No. of shares underlying Depository Receipts	Total nos. shares held	Shareholding % calculated as per SCRR, 1957 As a % of (A+B+C2)	Number of Voting Rights held in each class of securities			No. of Shares Underlying Outstanding convertible securities (including Warrants)	Shareholding, as a % assuming full conversion of convertible securities (as a percentage of diluted share capital)	Number of Locked in shares		Number of Shares pledged or otherwise encumbered		Number of preference shares held in dematerialised form	
								No of Voting Rights					Total as a % of (A+B+C)	No. (a)	As a % of total Shares held(b)	No. (a)		As a % of total Shares held(b)
								Class eg: X	Class eg: y	Total								
	(i)	(iii)	(iv)	(v)	(vi)	(vii) = (iv)+(v)+(vi)	(viii) As a % of (A+B+C2)	(ix)			(x)	(xi) = (vii)+(x) As a % of (A+B+C2)	(xii)		(xiii)	(xiv)		
1	Custodian/DR Holder	0	0	0	0	0	0	0	0	0	0	0	0	0	0	0	0	
2	Employee Benefit Trust (under SEBI (Share based Employee Benefit) Regulations, 2014)	0	0	0	0	0	0.0000	0	0	0	0	0	0	0	0	0	0	
	Total Non-Promoter- Non Public Shareholding (C)= (C)(1)+(C)(2)	0	0	0	0	0	0	0	0	0	0	0	0	0	0	0	0	

Note :

(1) PAN would not be displayed on website of Stock Exchange(s).

(2) The above format needs to disclose name of all holders holding more than 1% of total number of shares

(3) W.r.t. the information pertaining to Depository Receipts, the same may be disclosed in the respective columns to the extent information available and the balance to be disclosed as held by custodian.

For BRATTLE FOODS PRIVATE LIMITED

Authorised Signatory



Sr. No.	Details of the SBO				Details of the registered owner				Details of holding/ exercise of right of the SBO in the reporting company, whether direct or indirect*:					Date of creation / acquisition of significant beneficial interest	
	Name	Passport No. in case of a foreign national	Nationality	Nationality (Applicable in case of Any other is selected)	Name	Passport No. in case of a foreign national	Nationality	Nationality (Applicable in case of Any other is selected)	Whether by virtue of:						
									Shares	Voting rights	Rights on distributable dividend or any other distribution	Exercise of control	Exercise of significant influence		
1	Kishore Biyani		Indian				Indian		0				No	Yes	29/08/2020

For BRATTLE FOODS PRIVATE LIMITED



Authorised Signatory



Pre-Merger Shareholding Pattern

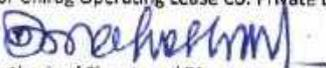
Shareholding Pattern under Regulation 31 of SEBI (Listing Obligations and Disclosure Requirements) Regulations, 2015		
1	Name of Entity: Chirag Operating Lease Co. Private Limited	
2	Scrip Code/Name of Scrip/Class of Security: Equity shares	
3	Share Holding Pattern Filed under: Reg. 31(1)(a)/Reg. 31(1)(b)/Reg.31(1)(c)	
a.	If under 31(1)(b) then indicate the report for Quarter ending	29-Aug-20
b.	If under 31(1)(c) then indicate date of allotment/extinguishment	
4	Declaration: The Listed entity is required to submit the following declaration to the extent of submission of information:-	

Sl. No.	Particulars	Yes*	No*
1	Whether the Listed Entity has issued any partly paid up shares?		No
2	Whether the Listed Entity has issued any Convertible Securities or Warrants?		No
3	Whether the Listed Entity has any shares against which depository receipts are issued?		No
4	Whether the Listed Entity has any shares in locked-in?		No
5	Whether any shares held by promoters are pledge or otherwise encumbered?		No
6	Whether Company has equity shares with differential voting rights?		No
7	Whether Listed Entity has any significant beneficial owner?		No

NOTE: Post merger shareholding pattern is not applicable as the company will be merged with Future Enterprises Limited

* If the Listed Entity selects the option 'No' for the questions above, the columns for the partly paid up shares, Outstanding Convertible Securities/Warrants, depository receipts, locked-in shares, No of shares pledged or otherwise encumbered by promoters, as applicable, shall not be displayed at the time of dissemination on the Stock Exchange website. Also wherever there is 'No' declared by Listed Entity in above table the values will be considered as 'Zero' by default on submission of the format of holding of specified securities.

For Chirag Operating Lease Co. Private Limited


Authorized Signatory / Director



Chirag Operating Lease Co. Private Limited

Table 1 - Summary Statement holding of specified securities

Category	Category of shareholder	Number of shares held	No. of fully paid up equity shares held	No. of partly paid up equity shares held	No. of shares under lien or otherwise	Total nos. shares held	Shareholding as a % of total no. of shares (Subtotalled as per SCR, 1957)	Duration of locking rights held in each class of securities			No. of Shares Underlying Outstanding Convertible securities (including Warrants)	Outstanding as a % of consolidated net worth (including convertible securities less a discountage of 5% of share capital)	Number of Locked in shares		Number of Shares pledged or otherwise encumbered		Number of equity shares held in dematerialised form	
								As of Voting Rights					Total as a % of (A+B+C)	No. (a)	As a % of total Shares held (A)	No. (b)		As a % of total Shares held (B)
								Class eq. X	Class eq. Y	Total								
(I)	(II)	(III)	(IV)	(V)	(VI)	(VII) = (IV)+(V)+(VI)	(VIII) = (A)+(B)+(C)	(IX)			(X)	(XI) = (XII)+(XIII)	(XIV)	(XV) = (XIV)/(XVI)	(XVII)	(XVIII)		
(A)	Promoter & Investor Group	1	10000	0	0	10000	100.0000	10000	0	10000	100.0000	0	3000000	0	0.0000	0	0.0000	10000
(B)	Public	0	0	0	0	0	0.0000	0	0	0.0000	0.0000	0	0.0000	0	0.0000	0	0.0000	
(C)	Non-Promoter - Investor Group	0	0	0	0	0	0.0000	0	0	0.0000	0.0000	0	0.0000	0	0.0000	0	0.0000	
(D)	Shares Under Lien	0	0	0	0	0	0.0000	0	0	0.0000	0.0000	0	0.0000	0	0.0000	0	0.0000	
(E)	Partly Paid Up (Investor Group)	0	0	0	0	0	0.0000	0	0	0.0000	0.0000	0	0.0000	0	0.0000	0	0.0000	
(F)	Total	1	10000	0	0	10000	100.0000	10000	0	10000	100.0000	0	3000000	0	0.0000	0	0.0000	10000

For Chirag Operating Lease Co. Private Limited

[Signature]
Authorised Signatory / Director



Chirag Operating Lease Co. Private Limited

Table 1: Statement showing shareholding pattern of the Promoter and Promoter Group																
Category & Name of the shareholders	No. of shares held	No. of Fully paid up equity shares held	Partly paid-up equity shares held	No. of shares underlying Depository Receipts	Total nos. shares held	Shareholding % calculated as per SEBI, 2007 as a % of (A+B+C)	Number of Voting Rights held in each class of securities				No. of Shares Underlying Outstanding convertible securities (including Warrants)	Shareholding, as a % assuming full conversion of convertible securities (as a percentage of diluted share capital)	Number of Locked In shares	Number of Shares pledged or otherwise encumbered		Number of equity shares held in dematerialised form
							No of Voting Rights			Total as a % of (A+B+C)				No. (a)	As a % of total Shares held (b)	
							Class eq. 1	Class eq. 2	Total							
(A)	(B)	(C)	(D)	(E)	(F)	(G)	(H)	(I)	(J)	(K)	(L)	(M)	(N)			
1. Indian																
(a) Individuals / Hindu Undivided Family	0	0	0	0	0	0.0000	0	0	0	0.0000	0	0.0000	0	0.0000	0	0.0000
Chandra Prakash Toshwal	11	11	0	0	11	0.0100	11	0	11	0.0100	0	0.0100	0	0.0000	0	0.0000
Deviak Maheshwari	11	11	0	0	11	0.0100	11	0	11	0.0100	0	0.0100	0	0.0000	0	0.0000
Lakshy Rameshwar Nath	11	11	0	0	11	0.0100	11	0	11	0.0100	0	0.0100	0	0.0000	0	0.0000
Deviak Ranveerchandra Tanna	11	11	0	0	11	0.0100	11	0	11	0.0100	0	0.0100	0	0.0000	0	0.0000
Pratima Manishkumar Somani	11	11	0	0	11	0.0100	11	0	11	0.0100	0	0.0100	0	0.0000	0	0.0000
Pratik K Shrivastava	11	11	0	0	11	0.0100	11	0	11	0.0100	0	0.0100	0	0.0000	0	0.0000
(b) Central Government / State Government(s)	0	0	0	0	0	0.0000	0	0	0	0.0000	0	0.0000	0	0.0000	0	0.0000
(c) Financial Institutions / Banks	0	0	0	0	0	0.0000	0	0	0	0.0000	0	0.0000	0	0.0000	0	0.0000
(d) Any Other (Specify)	0	0	0	0	0	0.0000	0	0	0	0.0000	0	0.0000	0	0.0000	0	0.0000
Axis Corporate	1	9994	0	0	1	0.0000	9994	0	9994	0.0000	0.0000	0.0000	0	0.0000	0	0.0000
Futurebazaar India Limited	1	9994	0	0	1	0.0000	0	0	0	0.0000	0	0.0000	0	0.0000	0	0.0000
Sub Total (A)(1)	7	10000	0	0	7	0.0600	10000	0	10000	0.0600	0	0.0600	0	0.0000	0	0.0000
2. Foreign																
(a) Individuals (Non-Resident Individuals / Foreign Individuals)	0	0	0	0	0	0.0000	0	0	0	0.0000	0	0.0000	0	0.0000	0	0.0000
(b) Government(s)	0	0	0	0	0	0.0000	0	0	0	0.0000	0	0.0000	0	0.0000	0	0.0000
(c) Institutions	0	0	0	0	0	0.0000	0	0	0	0.0000	0	0.0000	0	0.0000	0	0.0000
(d) Foreign Portfolio Investor	0	0	0	0	0	0.0000	0	0	0	0.0000	0	0.0000	0	0.0000	0	0.0000
(e) Any Other (Specify)	0	0	0	0	0	0.0000	0	0	0	0.0000	0	0.0000	0	0.0000	0	0.0000
Sub Total (A)(2)	0	0	0	0	0	0.0000	0	0	0	0.0000	0	0.0000	0	0.0000	0	0.0000
Total Shareholding Of Promoter and Promoter Group (A)(1)+(A)(2)	7	10000	0	0	7	0.0600	10000	0	10000	0.0600	0	0.0600	0	0.0000	0	0.0000

Details of Shares which remain available if they are given free along with details such as number of shareholders, outstanding shares held in demat/untained non-peso account, voting rights which are free etc.

Note:
 (1) PAN would not be displayed on website of Stock Exchange(s).
 (2) The term "encumbered" has the same meaning as assigned under regulation 2(30) of SEBI (Substantial Acquisition of Shares and Takeovers) Regulations, 2011.

For Chirag Operating Lease Co. Private Limited

 Authorised Signatory / Director



Table II - Statement showing shareholding pattern of the Public Shareholder:

Sl. No.	Category & Name of the Shareholder	Held as share holder	No. of Folios as per the records	Folios held in the name of the Shareholder	No. of Shares Underlying Depository Receipts (Percentage)	Total Nos. shares held	Percentage of Shares held (As a % of Total No. of Shares)	Number of Voting Rights held in each class of securities			No. of Shares Underlying Outstanding Depository Receipts (Including Non-voting)	Shareholding - 01% or more (As a percentage of Shareholding as on 31.03.2022)	Number of Locked in shares		Number of Shares pledged or otherwise encumbered	Number of equity shares held in dematerialized form	
								No. of Voting Rights					Total no. of (a+b+c)	No. (d)			As a % of total Shares (e)
								Class up to 1%	Class up to 5%	Total							
						(VI) + (VII) + (VIII)	(IX) As a % of (X+Y+Z)				(X)	(XI) As a % of (X+Y+Z)	(XII)	(XIII)	(XIV)		
A	Mutual Funds	4	0	0	0	0	0.000	0	0	0	0	0.000	0	0	0		
B	Insurance Companies	0	0	0	0	0	0.000	0	0	0	0	0.000	0	0	0		
C	Foreign Institutional Investors	0	0	0	0	0	0.000	0	0	0	0	0.000	0	0	0		
D	Foreign Venture Capital Investors	0	0	0	0	0	0.000	0	0	0	0	0.000	0	0	0		
E	Foreign Portfolio Investors	0	0	0	0	0	0.000	0	0	0	0	0.000	0	0	0		
F	Other Institutional Investors	0	0	0	0	0	0.000	0	0	0	0	0.000	0	0	0		
G	Insurance Companies	0	0	0	0	0	0.000	0	0	0	0	0.000	0	0	0		
H	Reserve Funds/ Pension Funds	0	0	0	0	0	0.000	0	0	0	0	0.000	0	0	0		
I	Central Government	0	0	0	0	0	0.000	0	0	0	0	0.000	0	0	0		
J	State Government	0	0	0	0	0	0.000	0	0	0	0	0.000	0	0	0		
K	Central Government/ State Government/ Municipal Bodies	0	0	0	0	0	0.000	0	0	0	0	0.000	0	0	0		
L	Other Institutional Investors	0	0	0	0	0	0.000	0	0	0	0	0.000	0	0	0		
M	Individuals	0	0	0	0	0	0.000	0	0	0	0	0.000	0	0	0		
N	Individuals holding shares in their own name	0	0	0	0	0	0.000	0	0	0	0	0.000	0	0	0		
O	Individuals holding shares in the name of their relatives	0	0	0	0	0	0.000	0	0	0	0	0.000	0	0	0		
P	Individuals holding shares in the name of their nominees	0	0	0	0	0	0.000	0	0	0	0	0.000	0	0	0		
Q	Individuals holding shares in the name of their trusts	0	0	0	0	0	0.000	0	0	0	0	0.000	0	0	0		
R	Individuals holding shares in the name of their other entities	0	0	0	0	0	0.000	0	0	0	0	0.000	0	0	0		
S	Other Individuals	0	0	0	0	0	0.000	0	0	0	0	0.000	0	0	0		
T	Total	4	0	0	0	0	0.000	0	0	0	0	0.000	0	0	0		

Details of the shareholders holding in excess of 1% shareholding (As a % of Total):

Name of Shareholder	Shareholding

Details of shares which remain unclaimed may be given here along with details such as number of shareholders, details of the shares held in dematerialized form, etc. (If any):

No. of Shares
0

Notes:
 1. Information not disclosed as not applicable.
 2. The above format needs to be followed along with the name of following persons/institutions/investors holding more than 2% of total number of shares.
 3. No. of shares held in dematerialized form, the same may be obtained from the respective depositories and the same to be obtained as held by themselves.

For Chirag Operating Lease Co. Private Limited

 Authorized Signatory / Director



Chirag Operating Lease Co. Private Limited

Table IV - Statement showing shareholding pattern of the Non Promoter- Non Public shareholder

Category & Name of the shareholder	Nos. of shares held	No. of fully paid up equity shares held	Partly paid up equity shares held	No. of shares held by Depositor & Director	Total nos. shares held	Shareholding % calculated as per SCRR, 1957 As a % of (A+B+C)	Number of Voting Rights held in each class of securities			No. of Shares Underlying Outstanding convertible securities (including warrants)	Shareholding as a % including all conversion of securities (as a percentage of stated share capital)	Number of Locked in shares		Number of Shares pledged or otherwise encumbered		Number of equity shares held in dematerialized form	
							No of voting rights					Total as a % of (A+B+C)	Nos. (X)	As a % of total shares held (Y)	Nos. (Z)		As a % of total shares held (Z)
							Class eg: X	Class eg: Y	Total								
	(B)	(C)	(D)	(E)	(F) = (B)+(C)+(D)+(E)	(G) As a % of (A+B+C)			(H)	(I) = [(H)+(I)] As a % of (A+B+C)	(J)	(K)	(L)	(M)	(N)		
1. Custodian/DH Holder	0	0	0	0	0	0	0	0	0	0	0	0	0	0	0	0	
2. Employee Benefit Trust (under SEBI (Share Based Employee Benefit) Regulations, 2008)	0	0	0	0	0	0.0000	0	0	0	0	0	0	0	0	0	0	
Total Non-Promoter- Non Public Shareholding (D)-(E)+(H)-(I)	0	0	0	0	0	0	0	0	0	0	0	0	0	0	0	0	

- Note :
- (1) PAN would not be displayed on website of Stock Exchange(s).
 - (2) The above format needs to disclose name of all holders holding more than 2% of total number of shares
 - (3) W.r.t. the information pertaining to Depository Records, the same may be disclosed in the respective columns to the extent information available and the balance to be disclosed as held by custodian.

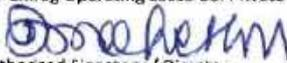
For Chirag Operating Lease Co. Private Limited

[Signature]
 Authorised Signatory / Director



Sr. No.	Details of the SBO				Details of the registered owner				Details of holding/ exercise of right of the SBO in the					Date of creation / acquisition of significant beneficial interest
	Name	Passport No. in case of a foreign national	Nationality	Nationality (Applicable in case of Any other is selected)	Name	Passport No. in case of a foreign national	Nationality	Nationality (Applicable in case of Any other is selected)	Whether by virtue of:					
								Shares	Voting rights	Rights on distributable dividend or any other distribution	Exercise of control	Exercise of significant influence		
1	Kishore Biyani		Indian				Indian	0			No	Yes	29/08/2020	

For Chirag Operating Lease Co. Private Limited


 Authorised Signatory / Director



Pre-Merger Shareholding Pattern

Shareholding Pattern under Regulation 31 of SEBI (Listing Obligations and Disclosure Requirements) Regulations, 2015		
1	Name of Entity: Hare Krishna Operating Lease Private Limited	
2	Scrip Code/Name of Scrip/Class of Security: Equity Shares	
3	Share Holding Pattern Filed under: Reg. 31(1)(a)/Reg. 31(1)(b)/Reg.31(1)(c)	
a.	If under 31(1)(b) then indicate the report for Quarter ending	29-Aug-20
b.	If under 31(1)(c) then indicate date of allotment/extinguishment	
4	Declaration: The Listed entity is required to submit the following declaration to the extent of submission of information:-	

Sl. No.	Particulars	Yes*	No*
1	Whether the Listed Entity has issued any partly paid up shares?		No
2	Whether the Listed Entity has issued any Convertible Securities or Warrants?		No
3	Whether the Listed Entity has any shares against which depository receipts are issued?		No
4	Whether the Listed Entity has any shares in locked-in?		No
5	Whether any shares held by promoters are pledge or otherwise encumbered?		No
6	Whether Company has equity shares with differential voting rights?		No
7	Whether Listed Entity has any significant beneficial owner?		No

NOTE: Post merger shareholding pattern is not applicable as the company will be merged with Future Enterprises Limited

* If the Listed Entity selects the option 'No' for the questions above, the columns for the partly paid up shares, Outstanding Convertible Securities/Warrants, depository receipts, locked-in shares, No of shares pledged or otherwise encumbered by promoters, as applicable, shall not be displayed at the time of dissemination on the Stock Exchange website. Also wherever there is 'No' declared by Listed Entity in above table the values will be considered as 'Zero' by default on submission of the format of holding of specified securities.

For Hare Krishna Operating Lease Private Limited


Authorised Signatory / Director



Hare Krishna Operating Lease Private Limited

Table I - Summary Statement holding of specified securities

Category	Category of securities	Number of securities	No. of fully paid up equity shares held	No. of partly paid up equity shares held	No. of shares underlying Depository Receipts	Total nos. shares held	Shareholding as a % of total no. of shares (rounded to two decimal places)	Number of Voting Rights held in each class of securities			No. of Shares Underlying Outstanding convertible securities (including Warrants)	Shareholding as a % according to I of convertible securities (as a percentage of share capital)	Number of Locked in shares		Number of shares pledged or otherwise encumbered		Number of equity shares held in dematerialized form	
								No. of Voting Rights					Total no. % of (A+B+C)	No. (a)	As a % of total shares held (b)	No. (c)		As a % of total shares held (d)
								Class up to X	Class up to Y	Total								
(A)	(B)	(C)	(D)	(E)	(F)	(G)	(H)	(I)	(J)	(K)	(L)	(M)	(N)	(O)				
(A)	Promoter & Promoter Group	7	10000	0	0	10000	332.3600	10000	0	10000	100.0000	0	0.0000	0	0.0000	0	0.0000	0
(B)	Public	4	0	0	0	0	0.0000	0	0	0.0000	0	0.0000	0	0.0000	0	0.0000	0	0.0000
(C)	Non Promoter - Non Public	0	0	0	0	0	0.0000	0	0	0.0000	0	0.0000	0	0.0000	0	0.0000	0	0.0000
(E)	Shares underlying DRs	0	0	0	0	0	0.0000	0	0	0.0000	0	0.0000	0	0.0000	0	0.0000	0	0.0000
(G)	Shares held by Stock Exch. Trail	0	0	0	0	0	0.0000	0	0	0.0000	0	0.0000	0	0.0000	0	0.0000	0	0.0000
	Total	7	10000	0	0	10000	332.3600	10000	0	10000	100.0000	0	0.0000	0	0.0000	0	0.0000	0

For Hare Krishna Operating Lease Private Limited

(Signature)
Authorised Signatory / Director



Hare Krishna Operating Lease Private Limited

Table 1 - Statement showing the holding pattern of the Promoter and Promoter Group

Category & Name of the shareholder	Nos. of shares held	Nos. of fully paid up equity shares held	Partly paid up equity shares held	No. of shares underlying Depository Receipts ⁽¹⁾	Total nos. shares held	Shareholding % calculated as per SEBI (2012) Act % of (A+B+C)	Number of Voting Rights held in each class of securities			No. of Shares Underlying Outstanding convertible securities (Including Warrants)	Shareholding, as a % assuming full conversion of convertible securities [as a percentage of diluted share capital]	Number of Locked in shares		Number of Shares pledged or otherwise encumbered ⁽²⁾		Number of equity shares held in dematerialized form	
							No. of Voting Rights					Total as a % of (A+B+C)	No. (a)	As a % of total shares held (b)	No. (c)		As a % of total shares held (d)
							Class eq. 1	Class eq. 2	Total								
(I)	(II)	(III)	(IV)	(V)	(VI) = (II)+(III)+(IV)	(VII) (As a % of (A+B+C))	(VIII)			(IX) = (VII) x (X) as a % of (A+B+C)	(X)		(XI)				
1. Indian																	
(a) Individual / Hindu Undivided Family	0	0	0	0	0	0.0000	0	0	0	0.0000	0	0.0000	0	0.0000	0	0.0000	
Chandra Prakash Tomywal	1	1	0	0	1	0.0100	1	0	1	0.0100	0	0.0100	0	0.0000	0	0.0000	
Omrah Manchewani	1	1	0	0	1	0.0100	1	0	1	0.0100	0	0.0100	0	0.0000	0	0.0000	
Laxmi Rangasudh Rathi	1	1	0	0	1	0.0100	1	0	1	0.0100	0	0.0100	0	0.0000	0	0.0000	
Shayak Nourulwanda Taras	1	1	0	0	1	0.0100	1	0	1	0.0100	0	0.0100	0	0.0000	0	0.0000	
Shweta Manohar Lal Sankar	1	1	0	0	1	0.0100	1	0	1	0.0100	0	0.0100	0	0.0000	0	0.0000	
Vinod K. Ghose	1	1	0	0	1	0.0100	1	0	1	0.0100	0	0.0100	0	0.0000	0	0.0000	
(b) Central Government / State Government(s)	0	0	0	0	0	0.0000	0	0	0	0.0000	0	0.0000	0	0.0000	0	0.0000	
(c) Financial Institutions / Banks	0	0	0	0	0	0.0000	0	0	0	0.0000	0	0.0000	0	0.0000	0	0.0000	
(d) Any Other (Specify)																	
Bodine Corporate	1	2224	0	0	2224	22.2400	2224	0	2224	22.2400	0.0000	0.0000	0	0.0000	0	0.0000	
Fidelity Investor India Limited	1	9999	0	0	9999	99.9900	9999	0	9999	99.9900	0.0000	0.0000	0	0.0000	0	0.0000	
Sub-Total (A)(1)	3	10000	0	0	10000	100.0000	10000	0	10000	100.0000	0.0000	0.0000	0	0.0000	0	0.0000	
2. Foreign																	
(a) Individual (Non-Resident Individual / Foreign Individual)	0	0	0	0	0	0.0000	0	0	0	0.0000	0	0.0000	0	0.0000	0	0.0000	
(b) Government	0	0	0	0	0	0.0000	0	0	0	0.0000	0	0.0000	0	0.0000	0	0.0000	
(c) Institutions	0	0	0	0	0	0.0000	0	0	0	0.0000	0	0.0000	0	0.0000	0	0.0000	
(d) Foreign Portfolio Investor	0	0	0	0	0	0.0000	0	0	0	0.0000	0	0.0000	0	0.0000	0	0.0000	
(e) Any Other (Specify)	0	0	0	0	0	0.0000	0	0	0	0.0000	0	0.0000	0	0.0000	0	0.0000	
Sub-Total (A)(2)	0	0	0	0	0	0.0000	0	0	0	0.0000	0	0.0000	0	0.0000	0	0.0000	
Total Shareholding Of Promoter And Promoter Group (A) = (A)(1) + (A)(2)	3	10000	0	0	10000	100.0000	10000	0	10000	100.0000	0.0000	0.0000	0	0.0000	0	0.0000	

Details of Shares which remain unlisted may be given here along with details such as number of shareholders, outstanding shares held in demat/unlisted suspense account, voting rights which are proposed.

(1) The term "Promoter" has the same meaning as assigned under regulation 2(71) of SEBI (Substantial Acquisition of Shares and Takeovers) Regulations, 2011.

For Hare Krishna Operating Lease Private Limited

[Signature]
Authorised Signatory / Director



Sl. No.	Category & Name of the Shareholder	No. of Shares Held	No. of Locked in Equity Shares held	No. of Shares held by the Shareholder	Total No. of Shares Held	No. of Shares Held by the Shareholder as a % of (2014-15)	No. of Voting Rights			No. of Shares Underlying Outstanding Warrants (Including Forward)	Shareholding as a % of (2014-15)	Number of Locked in Shares		Number of Shares pledged or otherwise encumbered	Number of Equity Shares held by Depository	
							No. of Voting Rights					No. of Shares Held as a % of (2014-15)	No. (I)			As a % of (2014-15)
							Class I (V)	Class II (V)	Total							
		(II)	(III)	(IV)	(V)	(VI)	(VII)			(VIII)	(IX)	(X)	(XI)	(XII)		
Total																

Out of the above listed persons in Column (II) to (VI) are:

Number of Depository	1
----------------------	---

Data in all those which remain unenclosed may be given here along with details such as number of shareholders, details of the shares held in demat/physical account, voting rights which are frozen etc.

No. of the shares	0
-------------------	---

Notes:
 1. All shares are held in demat form.
 2. The above must be disclosed along with the name of the shareholder/pledger/lien holder, name of the lender/bank, date of the loan, amount of the loan, etc.
 3. If the information pertaining to Depository Receipts, the same may be disclosed in the respective column in the above information available and the balance to be disclosed as held by Depository.

For Hare Krishna Operating Lease Private Limited

[Signature]
 Authorised Signatory / Director



Hare Krishna Operating Lease Private Limited

Table IV - Statement showing shareholding pattern of the Non Promoter- Non Public shareholder

Category & Name of the shareholders	Nos. of shares held	No. of fully paid up equity shares held	Partly paid-up equity shares held	No. of shares underlying Depository Receipts	Total nos. shares held	Shareholding % calculated as per SCRR, 1957 As a % of (A+B+C)	Number of Voting Rights held in each class of securities			No. of Shares Underlying Outstanding convertible securities (including Warrants)	Shareholding as a % according to conversion of convertible securities (as a percentage of diluted share capital)	Number of Locked in shares		Number of Shares pledged or otherwise encumbered		Number of equity shares held by Derivatives	
							No. of Voting Rights					Total as a % of (A+B+C)	Nos. (d)	As a % of total Shares held (e)	Nos. (f)		As a % of total Shares held (g)
							Classing - A	Classing - B	Total								
	(B)	(C)	(D)	(E)	(A) = (B)+(C)+(D)+(E)	(F) As a % of (A+B+C)			(G)	(H) [(H)+(I) As a % of (A+B+C)]	(J)	(K)	(L)	(M)	(N)		
1. Director/Director	0	0	0	0	0	0.0000	0	0	0	0	0	0	0	0	0	0	
Employee Benefit Trust (under SOI (Share based Employee Benefit) Regulations, 2014)	0	0	0	0	0	0.0000	0	0	0	0	0	0	0	0	0	0	
Total Non-Promoter- Non Public Shareholding (CP) (C&D+M+N)	0	0	0	0	0	0	0	0	0	0	0	0	0	0	0	0	

- Note:
- (1) PAN would not be displayed on website of Stock Exchange(s).
 - (2) The above format needs to disclose name of all holders holding more than 1% of total number of shares
 - (3) W.r.t. the information pertaining to Depository Receipts, the same may be disclosed in the respective columns to the extent information available and the balance to be disclosed as held by custodian.

For Hare Krishna Operating Lease Private Limited

[Signature]
 Authorised Signatory / Director



Sr. No.	Details of the SBO				Details of the registered owner				Details of holding/ exercise of right of the SBO in the					Date of creation / acquisition of significant beneficial interest
	Name	Passport No. in case of a foreign national	Nationality	Nationality (Applicable in case of Any other is selected)	Name	Passport No. in case of a foreign national	Nationality	Nationality (Applicable in case of Any other is selected)	Whether by virtue of:					
								Shares	Voting rights	Rights on distributable dividend or any other distribution	Exercise of control	Exercise of significant influence		
1	Kishore Biryani		Indian				Indian	0			No	Yes	29/08/2020	

For Hare Krishna Operating Lease Private Limited


 Authorised Signatory / Director



Pre-Merger Shareholding Pattern


Shareholding Pattern under Regulation 31 of SEBI (Listing Obligations and Disclosure Requirements) Regulations, 2015		
1	Name of Entity: Nice Texcot Trading & Agency Private Limited	
2	Scrip Code/Name of Scrip/Class of Security: Equity shares	
3	Share Holding Pattern Filed under: Reg. 31(1)(a)/Reg. 31(1)(b)/Reg.31(1)(c)	
a.	If under 31(1)(b) then indicate the report for Quarter ending	29-Aug-20
b.	If under 31(1)(c) then indicate date of allotment/extinguishment	
4	Declaration: The Listed entity is required to submit the following declaration to the extent of submission of information:-	

Sl. No.	Particulars	Yes*	No*
1	Whether the Listed Entity has issued any partly paid up shares?		No
2	Whether the Listed Entity has issued any Convertible Securities or Warrants?		No
3	Whether the Listed Entity has any shares against which depository receipts are issued?		No
4	Whether the Listed Entity has any shares in locked-in?		No
5	Whether any shares held by promoters are pledged or otherwise encumbered?		No
6	Whether Company has equity shares with differential voting rights?		No
7	Whether Listed Entity has any significant beneficial owner?		No

NOTE: Post merger shareholding pattern is not applicable as the company will be merged with Future Enterprises Limited

* If the Listed Entity selects the option 'No' for the questions above, the columns for the partly paid up shares, Outstanding Convertible Securities/Warrants, depository receipts, locked-in shares, No of shares pledged or otherwise encumbered by promoters, as applicable, shall not be displayed at the time of dissemination on the Stock Exchange website. Also wherever there is 'No' declared by Listed Entity in above table the values will be considered as 'Zero' by default on submission of the format of holding of specified securities.

For Nice Texcot Trading & Agency Private Limited


Authorized Signatory / Director



Nice Texcot Trading & Agency Private Limited

Table 1 - Summary Statement holding of specified securities

Category	Category of shareholder	Number of shares held	No. of fully paid up equity shares held	No. of Partly paid up equity shares held	No. of shares underlying Depository Receipts	Total nos. shares held	Shareholding as a % of total no. of shares indicated in register (SCM, 1957)	Number of voting rights held in each class of securities			No. of shares Underlying Outstanding convertibles (including Warrants)	Shareholding as a % according to conversion of convertible securities (as a percentage of listed share capital)	Number of Locked in shares		Number of Shares pledged or otherwise restricted		Number of equity shares held in dematerialized form	
								No. of Voting Rights					Total as a % of (A+B+C)	No. (a)	As a % of total shares held (b)	No. (c)		As a % of total shares held (d)
								Class no. 1	Class no. 2	Total								
(A)	(B)	(C)	(D)	(E)	(F)	(G) = (D)+(E)+(F)	(H) = % of (A)-(G)	(I)			(J) = (G)+(K)	(L) = % of (A)-(L)	(M)	(N)	(O)	(P)		
(A1)	Promoter & Promoter Group	1	30000	0	0	30000	100.0000	30000	0	0	30000	100.0000	0	0.0000	0	0.0000	0	0.0000
(A2)	Public	0	0	0	0	0	0.0000	0	0	0	0.0000	0	0.0000	0	0.0000	0	0.0000	
(C1)	Non Promoter - Promoter	0	0	0	0	0	0.0000	0	0	0	0.0000	0	0.0000	0	0.0000	0	0.0000	
(C2)	Shares Underlying DRs	0	0	0	0	0	0.0000	0	0	0	0.0000	0	0.0000	0	0.0000	0	0.0000	
(C3)	Shares Held by Regulators Total	0	0	0	0	0	0.0000	0	0	0	0.0000	0	0.0000	0	0.0000	0	0.0000	
(Total)		1	30000	0	0	30000	100.0000	30000	0	0	30000	100.0000	0	0.0000	0	0.0000	0	0.0000

For Nice Texcot Trading & Agency Private Limited

Dorabhai
 Authorised Signatory / Director



Nice Textcot Trading & Agency Private Limited

Table B - Statement showing shareholding pattern of the Promoter and Promoter Group																		
Category & Name of the shareholder	Nos. of shares	No. of fully paid up equity shares held	Partly paid up equity shares held	No. of shares underlying Depository Receipts	Total nos. shares held	Shareholding % calculated as per ICR, 2002 As a % of (A+B+C2)	Number of Voting Rights held in each class of securities				No. of Shares Underlying Outstanding convertible securities (including Warrants)	Shareholding, as a % assuming full conversion of convertible securities (as a percentage of diluted share capital)	Number of Locked in shares		Number of Shares pledged or otherwise encumbered**		Number of equity shares held in dematerialized form	
							No. of Voting Rights			Total as a % of (A+B+C)			No. (a)	As a % of total Shares held (b)	No. (c)	As a % of total Shares held (d)		
							Class eg. X	Class eg. Y	Total									
(E)	(F)	(G)	(H)	(I)	(J)	(K)	(L)			(M)	(N)		(O)					
1 Indian																		
(a) Individuals / Hindu Undivided Family	0	0	0	0	0	0.0000	0	0	0	0.0000	0	0.0000	0	0.0000	0	0.0000	0	0.0000
Shashi Prakash Testimonial	1	1	0	0	1	0.0100	1	0	1	0.0100	0	0.0100	0	0.0000	0	0.0000	0	0.0000
Shresh Maheshwari	1	1	0	0	1	0.0100	1	0	1	0.0100	0	0.0100	0	0.0000	0	0.0000	0	0.0000
Sanjay Rangrao Gadgil	1	1	0	0	1	0.0100	1	0	1	0.0100	0	0.0100	0	0.0000	0	0.0000	0	0.0000
Deepak Navinshankar Tanna	1	1	0	0	1	0.0100	1	0	1	0.0100	0	0.0100	0	0.0000	0	0.0000	0	0.0000
Vijendra Manojkumar Sawant	1	1	0	0	1	0.0100	1	0	1	0.0100	0	0.0100	0	0.0000	0	0.0000	0	0.0000
Sumit E. Dhone	1	1	0	0	1	0.0100	1	0	1	0.0100	0	0.0100	0	0.0000	0	0.0000	0	0.0000
(b) Central Government / State Government(s)	0	0	0	0	0	0.0000	0	0	0	0.0000	0	0.0000	0	0.0000	0	0.0000	0	0.0000
(c) Financial Institutions / Banks	0	0	0	0	0	0.0000	0	0	0	0.0000	0	0.0000	0	0.0000	0	0.0000	0	0.0000
(d) Any Other (Specify)	0	0	0	0	0	0.0000	0	0	0	0.0000	0	0.0000	0	0.0000	0	0.0000	0	0.0000
(e) Public Companies	1	9994	0	0	0	0.0000	9994	0	9994	99.9900	0.0000	0.0000	0	0.0000	0	0.0000	0	0.0000
Hemantbhar Joshi Limited	1	9994	0	0	0	0.0000	0	0	0	0.0000	0	0.0000	0	0.0000	0	0.0000	0	0.0000
Sub Total (A)(1)	7	10000	0	0	0	0.0000	10000	0	10000	100.0000	0	0.0000	0	0.0000	0	0.0000	0	0.0000
2 Foreign																		
(a) Individuals (Non-Resident Individuals / Foreign Individuals)	0	0	0	0	0	0.0000	0	0	0	0.0000	0	0.0000	0	0.0000	0	0.0000	0	0.0000
(b) Governments	0	0	0	0	0	0.0000	0	0	0	0.0000	0	0.0000	0	0.0000	0	0.0000	0	0.0000
(c) Institutions	0	0	0	0	0	0.0000	0	0	0	0.0000	0	0.0000	0	0.0000	0	0.0000	0	0.0000
(d) Foreign Corporations / Investor	0	0	0	0	0	0.0000	0	0	0	0.0000	0	0.0000	0	0.0000	0	0.0000	0	0.0000
(e) Any Other (Specify)	0	0	0	0	0	0.0000	0	0	0	0.0000	0	0.0000	0	0.0000	0	0.0000	0	0.0000
Sub Total (A)(2)	0	0	0	0	0	0.0000	0	0	0	0.0000	0	0.0000	0	0.0000	0	0.0000	0	0.0000
Total Shareholding Of Promoter And Promoter Group (A)-(A)(1)-(A)(2)	7	10000	0	0	0	0.0000	10000	0	10000	100.0000	0	0.0000	0	0.0000	0	0.0000	0	0.0000

Data B of 2(a) to 2(c) remains undiluted may be given here along with details such as number of shareholders, outstanding shares held in dematerialized suspense account, voting rights which are frozen etc.

Note:
 (1) PAN would not be displayed on website of Stock Exchange(s).
 (2) The term "encumbered" has the same meaning as assigned under regulation 2(67) of ICR (Schemes for Acquisition of Shares and Takeovers) Regulations, 2011.

For Nice Textcot Trading & Agency Private Limited

 Authorised Signatory / Director



Sl. No.	Category & Name of the Shareholder	No. of shares held	No. of fully paid up equity shares held	Partly paid up equity shares held	No. of shares underlying Depository Receipts	Total nos. shares held	Percentage calculated as per SCRR, 1957 as a % of (2+3+5)	Number of Voting Rights held in each class of securities			No. of Shares Underlying Outstanding Depository Receipts (including Warrants)	Shareholding as a % considering full conversion of convertible securities (as a percentage of diluted share capital)	Number of Locked-in shares		Number of Shares pledged or otherwise encumbered		Number of equity shares held in dematerialized form	
								No. of Voting Rights					Total no. of (2+3+5)	No. (I)	As a % of total Shares held	No. (II)		As a % of total Shares held
								Class up to	Class up to	Total								
		(I)	(II)	(III)	(IV)	(V)	(VI) = (I)+(II)+(III)+(IV)+(V)	(VII) as a % of (VI)	(VIII)	(IX) = (VII) x (A) x % of (VI)	(X)	(XI)	(XII)	(XIII)				
1	Institutions																	
(a)	Mutual Funds	0	0	0	0	0	0.000	0	0	0	0.000	0	0.000	0	0.000	0	0	
(b)	Foreign Corporate Bodies	0	0	0	0	0	0.000	0	0	0	0.000	0	0.000	0	0.000	0	0	
(c)	Insurance Companies	0	0	0	0	0	0.000	0	0	0	0.000	0	0.000	0	0.000	0	0	
(d)	Foreign Venture Capital Investors	0	0	0	0	0	0.000	0	0	0	0.000	0	0.000	0	0.000	0	0	
(e)	Foreign Portfolio Investors	0	0	0	0	0	0.000	0	0	0	0.000	0	0.000	0	0.000	0	0	
(f)	Foreign Institutional Investors	0	0	0	0	0	0.000	0	0	0	0.000	0	0.000	0	0.000	0	0	
(g)	Foreign Corporate Bodies	0	0	0	0	0	0.000	0	0	0	0.000	0	0.000	0	0.000	0	0	
(h)	Foreign Venture Capital Investors	0	0	0	0	0	0.000	0	0	0	0.000	0	0.000	0	0.000	0	0	
(i)	Foreign Institutional Investors	0	0	0	0	0	0.000	0	0	0	0.000	0	0.000	0	0.000	0	0	
(j)	Foreign Corporate Bodies	0	0	0	0	0	0.000	0	0	0	0.000	0	0.000	0	0.000	0	0	
(k)	Foreign Venture Capital Investors	0	0	0	0	0	0.000	0	0	0	0.000	0	0.000	0	0.000	0	0	
(l)	Foreign Institutional Investors	0	0	0	0	0	0.000	0	0	0	0.000	0	0.000	0	0.000	0	0	
(m)	Foreign Corporate Bodies	0	0	0	0	0	0.000	0	0	0	0.000	0	0.000	0	0.000	0	0	
(n)	Foreign Venture Capital Investors	0	0	0	0	0	0.000	0	0	0	0.000	0	0.000	0	0.000	0	0	
(o)	Foreign Institutional Investors	0	0	0	0	0	0.000	0	0	0	0.000	0	0.000	0	0.000	0	0	
(p)	Foreign Corporate Bodies	0	0	0	0	0	0.000	0	0	0	0.000	0	0.000	0	0.000	0	0	
(q)	Foreign Venture Capital Investors	0	0	0	0	0	0.000	0	0	0	0.000	0	0.000	0	0.000	0	0	
(r)	Foreign Institutional Investors	0	0	0	0	0	0.000	0	0	0	0.000	0	0.000	0	0.000	0	0	
(s)	Foreign Corporate Bodies	0	0	0	0	0	0.000	0	0	0	0.000	0	0.000	0	0.000	0	0	
(t)	Foreign Venture Capital Investors	0	0	0	0	0	0.000	0	0	0	0.000	0	0.000	0	0.000	0	0	
(u)	Foreign Institutional Investors	0	0	0	0	0	0.000	0	0	0	0.000	0	0.000	0	0.000	0	0	
(v)	Foreign Corporate Bodies	0	0	0	0	0	0.000	0	0	0	0.000	0	0.000	0	0.000	0	0	
(w)	Foreign Venture Capital Investors	0	0	0	0	0	0.000	0	0	0	0.000	0	0.000	0	0.000	0	0	
(x)	Foreign Institutional Investors	0	0	0	0	0	0.000	0	0	0	0.000	0	0.000	0	0.000	0	0	
(y)	Foreign Corporate Bodies	0	0	0	0	0	0.000	0	0	0	0.000	0	0.000	0	0.000	0	0	
(z)	Foreign Venture Capital Investors	0	0	0	0	0	0.000	0	0	0	0.000	0	0.000	0	0.000	0	0	
(aa)	Foreign Institutional Investors	0	0	0	0	0	0.000	0	0	0	0.000	0	0.000	0	0.000	0	0	
(ab)	Foreign Corporate Bodies	0	0	0	0	0	0.000	0	0	0	0.000	0	0.000	0	0.000	0	0	
(ac)	Foreign Venture Capital Investors	0	0	0	0	0	0.000	0	0	0	0.000	0	0.000	0	0.000	0	0	
(ad)	Foreign Institutional Investors	0	0	0	0	0	0.000	0	0	0	0.000	0	0.000	0	0.000	0	0	
(ae)	Foreign Corporate Bodies	0	0	0	0	0	0.000	0	0	0	0.000	0	0.000	0	0.000	0	0	
(af)	Foreign Venture Capital Investors	0	0	0	0	0	0.000	0	0	0	0.000	0	0.000	0	0.000	0	0	
(ag)	Foreign Institutional Investors	0	0	0	0	0	0.000	0	0	0	0.000	0	0.000	0	0.000	0	0	
(ah)	Foreign Corporate Bodies	0	0	0	0	0	0.000	0	0	0	0.000	0	0.000	0	0.000	0	0	
(ai)	Foreign Venture Capital Investors	0	0	0	0	0	0.000	0	0	0	0.000	0	0.000	0	0.000	0	0	
(aj)	Foreign Institutional Investors	0	0	0	0	0	0.000	0	0	0	0.000	0	0.000	0	0.000	0	0	
(ak)	Foreign Corporate Bodies	0	0	0	0	0	0.000	0	0	0	0.000	0	0.000	0	0.000	0	0	
(al)	Foreign Venture Capital Investors	0	0	0	0	0	0.000	0	0	0	0.000	0	0.000	0	0.000	0	0	
(am)	Foreign Institutional Investors	0	0	0	0	0	0.000	0	0	0	0.000	0	0.000	0	0.000	0	0	
(an)	Foreign Corporate Bodies	0	0	0	0	0	0.000	0	0	0	0.000	0	0.000	0	0.000	0	0	
(ao)	Foreign Venture Capital Investors	0	0	0	0	0	0.000	0	0	0	0.000	0	0.000	0	0.000	0	0	
(ap)	Foreign Institutional Investors	0	0	0	0	0	0.000	0	0	0	0.000	0	0.000	0	0.000	0	0	
(aq)	Foreign Corporate Bodies	0	0	0	0	0	0.000	0	0	0	0.000	0	0.000	0	0.000	0	0	
(ar)	Foreign Venture Capital Investors	0	0	0	0	0	0.000	0	0	0	0.000	0	0.000	0	0.000	0	0	
(as)	Foreign Institutional Investors	0	0	0	0	0	0.000	0	0	0	0.000	0	0.000	0	0.000	0	0	
(at)	Foreign Corporate Bodies	0	0	0	0	0	0.000	0	0	0	0.000	0	0.000	0	0.000	0	0	
(au)	Foreign Venture Capital Investors	0	0	0	0	0	0.000	0	0	0	0.000	0	0.000	0	0.000	0	0	
(av)	Foreign Institutional Investors	0	0	0	0	0	0.000	0	0	0	0.000	0	0.000	0	0.000	0	0	
(aw)	Foreign Corporate Bodies	0	0	0	0	0	0.000	0	0	0	0.000	0	0.000	0	0.000	0	0	
(ax)	Foreign Venture Capital Investors	0	0	0	0	0	0.000	0	0	0	0.000	0	0.000	0	0.000	0	0	
(ay)	Foreign Institutional Investors	0	0	0	0	0	0.000	0	0	0	0.000	0	0.000	0	0.000	0	0	
(az)	Foreign Corporate Bodies	0	0	0	0	0	0.000	0	0	0	0.000	0	0.000	0	0.000	0	0	
(ba)	Foreign Venture Capital Investors	0	0	0	0	0	0.000	0	0	0	0.000	0	0.000	0	0.000	0	0	
(bb)	Foreign Institutional Investors	0	0	0	0	0	0.000	0	0	0	0.000	0	0.000	0	0.000	0	0	
(bc)	Foreign Corporate Bodies	0	0	0	0	0	0.000	0	0	0	0.000	0	0.000	0	0.000	0	0	
(bd)	Foreign Venture Capital Investors	0	0	0	0	0	0.000	0	0	0	0.000	0	0.000	0	0.000	0	0	
(be)	Foreign Institutional Investors	0	0	0	0	0	0.000	0	0	0	0.000	0	0.000	0	0.000	0	0	
(bf)	Foreign Corporate Bodies	0	0	0	0	0	0.000	0	0	0	0.000	0	0.000	0	0.000	0	0	
(bg)	Foreign Venture Capital Investors	0	0	0	0	0	0.000	0	0	0	0.000	0	0.000	0	0.000	0	0	
(bh)	Foreign Institutional Investors	0	0	0	0	0	0.000	0	0	0	0.000	0	0.000	0	0.000	0	0	
(bi)	Foreign Corporate Bodies	0	0	0	0	0	0.000	0	0	0	0.000	0	0.000	0	0.000	0	0	
(bj)	Foreign Venture Capital Investors	0	0	0	0	0	0.000	0	0	0	0.000	0	0.000	0	0.000	0	0	
(bk)	Foreign Institutional Investors	0	0	0	0	0	0.000	0	0	0	0.000	0	0.000	0	0.000	0	0	
(bl)	Foreign Corporate Bodies	0	0	0	0	0	0.000	0	0	0	0.000	0	0.000	0	0.000	0	0	
(bm)	Foreign Venture Capital Investors	0	0	0	0	0	0.000	0	0	0	0.000	0	0.000	0	0.000	0	0	
(bn)	Foreign Institutional Investors	0	0	0	0	0	0.000	0	0	0	0.000	0	0.000	0	0.000	0	0	
(bo)	Foreign Corporate Bodies	0	0	0	0	0	0.000	0	0	0	0.000	0	0.000	0	0.000	0	0	
(bp)	Foreign Venture Capital Investors	0	0	0	0	0	0.000	0	0	0	0.000	0	0.000	0	0.000	0	0	
(bq)	Foreign Institutional Investors	0	0	0	0	0	0.000	0	0	0	0.000	0	0.000	0	0.000	0	0	
(br)	Foreign Corporate Bodies	0	0	0	0	0	0.000	0	0	0	0.000	0	0.000	0	0.000	0	0	
(bs)	Foreign Venture Capital Investors	0	0	0	0	0	0.000	0	0	0	0.000	0	0.000	0	0.000	0	0	
(bt)	Foreign Institutional Investors	0	0	0	0	0	0.000	0	0	0	0.000	0	0.000	0	0.000	0	0	
(bu)	Foreign Corporate Bodies	0	0	0	0	0	0.000	0	0	0	0.000	0	0.000	0	0.000	0	0	
(bv)	Foreign Venture Capital Investors	0	0	0	0	0	0.000	0	0	0	0.000	0	0.000	0	0.000	0	0	
(bv)	Foreign Institutional Investors	0	0	0	0	0	0.000	0	0	0	0.000	0	0.000	0	0.000	0	0	
(bv)	Foreign Corporate Bodies	0	0	0	0	0	0.000	0	0	0	0.000	0	0.000	0	0.000	0	0	
(bv)	Foreign Venture Capital Investors	0	0	0	0	0	0.000	0	0	0	0.000	0	0.000	0	0.000	0	0	
(bv)	Foreign Institutional Investors	0	0	0	0													

Nice Textcot Trading & Agency Private Limited

Table IV - Statement showing shareholding pattern of the Non Promoter Non Public shareholder

Category & Name of the shareholder	Nos. of shares held	No. of fully paid up equity shares held	Partly paid up equity shares held	No. of shares underlying Depository Receipts	Total nos. shares held	Shareholding % calculated as per SCNS, 2017 As a % of (A+B+C2)	Number of voting rights held in each class of securities			No. of Shares Underlying Outstanding convertible securities (including Warrants)	Shareholding as a % assuming full conversion of convertible securities (as a percentage of diluted share capital)	Number of Locked in shares		Number of Shares pledged or otherwise encumbered		Number of equity shares held in dematerialized form
							No of Voting Rights		Total as a % of (A+B+C)			No. (A)	As a % of total shares held(B)	No. (C)	As a % of Total Shares held(D)	
							Class eq. X	Class eq. y/Total								
	(B)	(C)	(D)	(E)	(F)	(G) As a % of (A+B+C2)	(I)			(J)	(K)	(L)	(M)	(N)	(O)	
1. Custodian/DR holder	0	0	0	0	0	0	0	0	0	0	0	0	0	0	0	0
2. Employee Benefit Trust (under SCB) (Share based Employee Benefit) Regulations, 2014)	0	0	0	0	0	0.0000	0	0	0	0	0	0	0	0	0	0
3. Total Non Promoter Non Public Shareholding (3): (C1)+(C2)	0	0	0	0	0	0	0	0	0	0	0	0	0	0	0	0

Note :
 (1) PAN would not be displayed on website of Stock Exchange(s).
 (2) The above form needs to disclose name of all holders holding more than 1% of total number of shares.
 (3) W.r.t. the information pertaining to Depository Receipts, the same may be disclosed in the respective columns to the extent information is available and the balance to be disclosed as held by custodian.

For Nice Textcot Trading & Agency Private Limited

[Signature]
 Authorised Signatory / Director



Sr. No.	Details of the SBO				Details of the registered owner				Details of holding/ exercise of right of the SBO in the					Date of creation / acquisition of significant beneficial interest
	Name	Passport No. in case of a foreign national	Nationality	Nationality (Applicable in case of Any other is selected)	Name	Passport No. in case of a foreign national	Nationality	Nationality (Applicable in case of Any other is selected)	Whether by virtue of:					
								Shares	Voting rights	Rights on distributable dividend or any other distribution	Exercise of control	Exercise of significant influence		
1	Kishore Biyani		Indian				Indian	0			No	Yes	29/08/2020	

For Nice Textcot Trading & Agency Private Limited


 Authorised Signatory / Director



Pre-Merger Shareholding Pattern

Shareholding Pattern under Regulation 31 of SEBI (Listing Obligations and Disclosure Requirements) Regulations, 2015		
1	Name of Listed Entity: Nishta Mall Management Company Private Limited	
2	Scrip Code/Name of Scrip/Class of Security: Equity shares	
3	Share Holding Pattern Filed under: Reg. 31(1)(a)/Reg. 31(1)(b)/Reg.31(1)(c)	
a.	If under 31(1)(b) then indicate the report for Quarter ending	29-Aug-20
b.	If under 31(1)(c) then indicate date of allotment/extinguishment	
4	Declaration: The Listed entity is required to submit the following declaration to the extent of submission of information:-	

Sl. No.	Particulars	Yes*	No*
1	Whether the Listed Entity has issued any partly paid up shares?		No
2	Whether the Listed Entity has issued any Convertible Securities or Warrants?		No
3	Whether the Listed Entity has any shares against which depository receipts are issued?		No
4	Whether the Listed Entity has any shares in locked-in?		No
5	Whether any shares held by promoters are pledge or otherwise encumbered?		No
6	Whether Company has equity shares with differential voting rights?		No
7	Whether Listed Entity has any significant beneficial owner?		No

NOTE: Post merger shareholding pattern is not applicable as the company will be merged with Future Enterprises Limited

* If the Listed Entity selects the option 'No' for the questions above, the columns for the partly paid up shares, Outstanding Convertible Securities/Warrants, depository receipts, locked-in shares, No of shares pledged or otherwise encumbered by promoters, as applicable, shall not be displayed at the time of dissemination on the Stock Exchange website. Also wherever there is 'No' declared by Listed Entity in above table the values will be considered as 'Zero' by default on submission of the format of holding of specified securities.

For Nishta Mall Management Company Private Limited



(Signature)

Director/Authorised Signatory

Nishta Mall Management Company Private Limited

Table 1 - Summary Statement holding of specified securities

Category	Category of shareholder	Number of shares held	No. of fully paid up equity shares held	No. of partly paid up equity shares held	No. of shares underlying Depository Receipts	Total nos. shares held	Shareholding as a % of total no. of shares (calculated as per SCRR, 2003)	Number of Voting Rights held in each class of securities			No. of Shares Underlying Outstanding convertible securities (Including Warrants)	Shareholding as a % assuming full conversion of convertible securities (as a percentage of diluted share capital)	Number of Locked in shares		Number of Shares pledged or otherwise encumbered		Number of equity shares held in dematerialized form	
								No. of Voting Rights					Total as a % of (A+B+C)	No. (A)	As a % of total shares held (A)	No. (B)		As a % of total shares held (B)
								Class no. X	Class no. Y	Total								
(E)	(F)	(G)	(H)	(I)	(J)	(K) = (H)+(I)+(J)	(L) as a % of (A+B+C)	(M)			(N)	(O) = (M)/(N) As a % of (A+B+C)	(P)	(Q)	(R)	(S)		
(A)	Promoter & Promoter Group	1	417118	0	0	417118	100.0000	417118	0	417118	100.0000	0	0.0000	0	0.0000	0	0.0000	417118
(B)	Public	0	0	0	0	0	0.0000	0	0	0.0000	0	0.0000	0	0.0000	0	0.0000	0	
(C)	Non Promoter - Non Public	0	0	0	0	0	0.0000	0	0	0.0000	0	0.0000	0	0.0000	0	0.0000	0	
(D1)	Shares Underlying DRs	0	0	0	0	0	0.0000	0	0	0.0000	0	0.0000	0	0.0000	0	0.0000	0	
(D2)	Shares Held By Employee Trust	0	0	0	0	0	0.0000	0	0	0.0000	0	0.0000	0	0.0000	0	0.0000	0	
	Total	1	417118	0	0	417118	100.0000	417118	0	417118	100.0000	0	0.0000	0	0.0000	0	0.0000	417118

For Nishta Mall Management Company Private Limited



Donal K. Kurian
Director/Authorised Signatory

Nishta Mail Management Company Private Limited

Table 3 - Statement showing shareholding pattern of the Promoter and Promoter Group

Category & Name of the shareholder	No. of shares held	No. of fully paid up shares held	Partly paid-up equity shares held	No. of shares underlying Depository Receipts	Total nos. shares held	Shareholding % calculated as per SCRR, 1957 As a % of (A+B+C)	Number of voting rights held in each class of securities			No. of shares Underlying Outstanding convertible securities (including Warrants)	Shareholding, as a % assuming full conversion of convertible securities [as a percentage of diluted share capital]	Number of locked in shares		Number of shares pledged or otherwise encumbered**		Number of equity shares held in dematerialized form	
							No. of Voting Rights					Total as a % of (A+B+C)	No. (a)	As a % of total Shares held (b)	No. (a)		As a % of total Shares held (b)
							Class (a)	Class (b)	Total								
(A)	(B)	(C)	(D)	(E) = (A)+(B)+(C)+(D)	(F) As a % of (A+B+C+D)	(G)			(H)	(I)		(J)					
1 Indian																	
(a) Individuals / Hindu Undivided Family	8	0	0	0	8	0.0014	8	0	0	0.0014	0	0.0000	0	0.0000	0	0.0000	
Khanji Prakash Redhwal	3	0	0	0	3	0.0005	3	0	0	0.0005	0	0.0000	0	0.0000	0	0.0000	
Bheshi Saksheer	3	0	0	0	3	0.0005	3	0	0	0.0005	0	0.0000	0	0.0000	0	0.0000	
Sangeeta Pragnesh Saini	2	0	0	0	2	0.0003	2	0	0	0.0003	0	0.0000	0	0.0000	0	0.0000	
Deepak Harishchandra Tanna	0	0	0	0	0	0.0000	0	0	0	0.0000	0	0.0000	0	0.0000	0	0.0000	
Vijay & Manojkumar Tanna	3	0	0	0	3	0.0005	3	0	0	0.0005	0	0.0000	0	0.0000	0	0.0000	
Vimal & Dhruva	0	0	0	0	0	0.0000	0	0	0	0.0000	0	0.0000	0	0.0000	0	0.0000	
(b) Central Government / State Government(s)	0	0	0	0	0	0.0000	0	0	0	0.0000	0	0.0000	0	0.0000	0	0.0000	
(c) Financial Institutions / Banks	0	0	0	0	0	0.0000	0	0	0	0.0000	0	0.0000	0	0.0000	0	0.0000	
(d) Any Other (Specify)	0	0	0	0	0	0.0000	0	0	0	0.0000	0	0.0000	0	0.0000	0	0.0000	
Bonded Corporate	0	427913	0	0	427913	99.9986	427913	0	427913	99.9986	0.0000	99.9986	0	0.0000	0	0.0000	
Lafargeholzer India Limited	0	427913	0	0	427913	99.9986	427913	0	427913	99.9986	0	99.9986	0	0.0000	0	0.0000	
Sub Total (A+B)	8	427913	0	0	427913	100.0000	427921	0	427921	100.0000	0	99.9986	0	0.0000	0	0.0000	
2 Foreign																	
(a) Individuals (Non-Resident Individuals / Foreign Individuals)	0	0	0	0	0	0.0000	0	0	0	0.0000	0	0.0000	0	0.0000	0	0.0000	
(b) Government	0	0	0	0	0	0.0000	0	0	0	0.0000	0	0.0000	0	0.0000	0	0.0000	
(c) Institutions	0	0	0	0	0	0.0000	0	0	0	0.0000	0	0.0000	0	0.0000	0	0.0000	
(d) Foreign Portfolio Investor	0	0	0	0	0	0.0000	0	0	0	0.0000	0	0.0000	0	0.0000	0	0.0000	
(e) Any Other (Specify)	0	0	0	0	0	0.0000	0	0	0	0.0000	0	0.0000	0	0.0000	0	0.0000	
Sub Total (A+C)	0	0	0	0	0	0.0000	0	0	0	0.0000	0	0.0000	0	0.0000	0	0.0000	
Total Shareholding Of Promoter And Promoter Group (A+B+C+D)	8	427913	0	0	427913	100.0000	427921	0	427921	100.0000	0	99.9986	0	0.0000	0	0.0000	

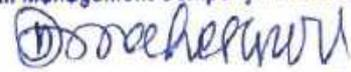
Details of Shares which remain unclaimed may be given here along with details such as number of shares, names of shareholders, outstanding shares held in dematerialized form, unclaimed dividend account, voting rights which are frozen etc.

Note:

(1) PAN would not be disclosed in website of Stock Exchange(s).

(2) The term "Shareholders" has the same meaning as assigned under regulation 2A(1) of SEBI (Substantial Acquisition of Shares and Takeovers) Regulations, 2011.

For Nishta Mail Management Company Private Limited



Director/Authorised Signatory



Sl. No.	Category & Name of the shareholder	Nos. of shares held	No. of fully paid up equity shares held	Family or Group equity share title	No. of shares Underlying Depository Receipts	Particulars share held	Shareholding % (As at 30.06.2023)	Number of Voting Rights held in each class of share			No. of shares Underlying Depository Receipts (including Depository Receipts)	Shareholding % as a percentage of Issued Share Capital	Number of Locked in the shares		Number of shares pledged as mortgage or otherwise		Number of equity shares held in dematerialized form	
								No. of Voting Rights					Total as a % of (2+3+7)	No. (i)	As a % of total shares held (ii)	No. (iii)		As a % of total shares held (iv)
								Class eq. I	Class eq. II	Total								
7	Subscribers																	
14	Mahesh Patel	1	1				0.001	1	0	1	0.001	0	0	0	0	0	0	
15	Atyasha Gupta (Wife)	1	1				0.001	1	0	1	0.001	0	0	0	0	0	0	
16	Aditya Patel (Wife)	1	1				0.001	1	0	1	0.001	0	0	0	0	0	0	
17	Prachi Patel (Wife)	1	1				0.001	1	0	1	0.001	0	0	0	0	0	0	
18	Prachi Patel (Wife)	1	1				0.001	1	0	1	0.001	0	0	0	0	0	0	
19	Prachi Patel (Wife)	1	1				0.001	1	0	1	0.001	0	0	0	0	0	0	
20	Prachi Patel (Wife)	1	1				0.001	1	0	1	0.001	0	0	0	0	0	0	
21	Prachi Patel (Wife)	1	1				0.001	1	0	1	0.001	0	0	0	0	0	0	
22	Prachi Patel (Wife)	1	1				0.001	1	0	1	0.001	0	0	0	0	0	0	
23	Prachi Patel (Wife)	1	1				0.001	1	0	1	0.001	0	0	0	0	0	0	
24	Prachi Patel (Wife)	1	1				0.001	1	0	1	0.001	0	0	0	0	0	0	
25	Prachi Patel (Wife)	1	1				0.001	1	0	1	0.001	0	0	0	0	0	0	
26	Prachi Patel (Wife)	1	1				0.001	1	0	1	0.001	0	0	0	0	0	0	
27	Prachi Patel (Wife)	1	1				0.001	1	0	1	0.001	0	0	0	0	0	0	
28	Prachi Patel (Wife)	1	1				0.001	1	0	1	0.001	0	0	0	0	0	0	
29	Prachi Patel (Wife)	1	1				0.001	1	0	1	0.001	0	0	0	0	0	0	
30	Prachi Patel (Wife)	1	1				0.001	1	0	1	0.001	0	0	0	0	0	0	
31	Prachi Patel (Wife)	1	1				0.001	1	0	1	0.001	0	0	0	0	0	0	
32	Prachi Patel (Wife)	1	1				0.001	1	0	1	0.001	0	0	0	0	0	0	
33	Prachi Patel (Wife)	1	1				0.001	1	0	1	0.001	0	0	0	0	0	0	
34	Prachi Patel (Wife)	1	1				0.001	1	0	1	0.001	0	0	0	0	0	0	
35	Prachi Patel (Wife)	1	1				0.001	1	0	1	0.001	0	0	0	0	0	0	
36	Prachi Patel (Wife)	1	1				0.001	1	0	1	0.001	0	0	0	0	0	0	
37	Prachi Patel (Wife)	1	1				0.001	1	0	1	0.001	0	0	0	0	0	0	
38	Prachi Patel (Wife)	1	1				0.001	1	0	1	0.001	0	0	0	0	0	0	
39	Prachi Patel (Wife)	1	1				0.001	1	0	1	0.001	0	0	0	0	0	0	
40	Prachi Patel (Wife)	1	1				0.001	1	0	1	0.001	0	0	0	0	0	0	
41	Prachi Patel (Wife)	1	1				0.001	1	0	1	0.001	0	0	0	0	0	0	
42	Prachi Patel (Wife)	1	1				0.001	1	0	1	0.001	0	0	0	0	0	0	
43	Prachi Patel (Wife)	1	1				0.001	1	0	1	0.001	0	0	0	0	0	0	
44	Prachi Patel (Wife)	1	1				0.001	1	0	1	0.001	0	0	0	0	0	0	
45	Prachi Patel (Wife)	1	1				0.001	1	0	1	0.001	0	0	0	0	0	0	
46	Prachi Patel (Wife)	1	1				0.001	1	0	1	0.001	0	0	0	0	0	0	
47	Prachi Patel (Wife)	1	1				0.001	1	0	1	0.001	0	0	0	0	0	0	
48	Prachi Patel (Wife)	1	1				0.001	1	0	1	0.001	0	0	0	0	0	0	
49	Prachi Patel (Wife)	1	1				0.001	1	0	1	0.001	0	0	0	0	0	0	
50	Prachi Patel (Wife)	1	1				0.001	1	0	1	0.001	0	0	0	0	0	0	
51	Prachi Patel (Wife)	1	1				0.001	1	0	1	0.001	0	0	0	0	0	0	
52	Prachi Patel (Wife)	1	1				0.001	1	0	1	0.001	0	0	0	0	0	0	
53	Prachi Patel (Wife)	1	1				0.001	1	0	1	0.001	0	0	0	0	0	0	
54	Prachi Patel (Wife)	1	1				0.001	1	0	1	0.001	0	0	0	0	0	0	
55	Prachi Patel (Wife)	1	1				0.001	1	0	1	0.001	0	0	0	0	0	0	
56	Prachi Patel (Wife)	1	1				0.001	1	0	1	0.001	0	0	0	0	0	0	
57	Prachi Patel (Wife)	1	1				0.001	1	0	1	0.001	0	0	0	0	0	0	
58	Prachi Patel (Wife)	1	1				0.001	1	0	1	0.001	0	0	0	0	0	0	
59	Prachi Patel (Wife)	1	1				0.001	1	0	1	0.001	0	0	0	0	0	0	
60	Prachi Patel (Wife)	1	1				0.001	1	0	1	0.001	0	0	0	0	0	0	
61	Prachi Patel (Wife)	1	1				0.001	1	0	1	0.001	0	0	0	0	0	0	
62	Prachi Patel (Wife)	1	1				0.001	1	0	1	0.001	0	0	0	0	0	0	
63	Prachi Patel (Wife)	1	1				0.001	1	0	1	0.001	0	0	0	0	0	0	
64	Prachi Patel (Wife)	1	1				0.001	1	0	1	0.001	0	0	0	0	0	0	
65	Prachi Patel (Wife)	1	1				0.001	1	0	1	0.001	0	0	0	0	0	0	
66	Prachi Patel (Wife)	1	1				0.001	1	0	1	0.001	0	0	0	0	0	0	
67	Prachi Patel (Wife)	1	1				0.001	1	0	1	0.001	0	0	0	0	0	0	
68	Prachi Patel (Wife)	1	1				0.001	1	0	1	0.001	0	0	0	0	0	0	
69	Prachi Patel (Wife)	1	1				0.001	1	0	1	0.001	0	0	0	0	0	0	
70	Prachi Patel (Wife)	1	1				0.001	1	0	1	0.001	0	0	0	0	0	0	
71	Prachi Patel (Wife)	1	1				0.001	1	0	1	0.001	0	0	0	0	0	0	
72	Prachi Patel (Wife)	1	1				0.001	1	0	1	0.001	0	0	0	0	0	0	
73	Prachi Patel (Wife)	1	1				0.001	1	0	1	0.001	0	0	0	0	0	0	
74	Prachi Patel (Wife)	1	1				0.001	1	0	1	0.001	0	0	0	0	0	0	
75	Prachi Patel (Wife)	1	1				0.001	1	0	1	0.001	0	0	0	0	0	0	
76	Prachi Patel (Wife)	1	1				0.001	1	0	1	0.001	0	0	0	0	0	0	
77	Prachi Patel (Wife)	1	1				0.001	1	0	1	0.001	0	0	0	0	0	0	
78	Prachi Patel (Wife)	1	1				0.001	1	0	1	0.001	0	0	0	0	0	0	
79	Prachi Patel (Wife)	1	1				0.001	1	0	1	0.001	0	0	0	0	0	0	
80	Prachi Patel (Wife)	1	1				0.001	1	0	1	0.001	0	0	0	0	0	0	
81	Prachi Patel (Wife)	1	1				0.001	1	0	1	0.001	0	0	0	0	0	0	
82	Prachi Patel (Wife)	1	1				0.001	1	0	1	0.001	0	0	0	0	0	0	
83	Prachi Patel (Wife)	1	1				0.001	1	0	1	0.001	0	0	0	0	0	0	
84	Prachi Patel (Wife)	1	1				0.001	1	0	1	0.001	0	0	0	0	0	0	
85	Prachi Patel (Wife)	1	1				0.001	1	0	1	0.001	0	0	0	0	0	0	
86	Prachi Patel (Wife)	1	1				0.001	1	0	1	0.001	0	0	0	0	0	0	
87	Prachi Patel (Wife)	1	1				0.001	1	0	1	0.001	0	0	0	0	0	0	
88	Prachi Patel (Wife)	1	1				0.001	1	0	1	0.001	0	0	0	0	0	0	
89	Prachi Patel (Wife)	1	1				0.001	1	0	1	0.001	0	0	0	0	0	0	
90	Prachi Patel (Wife)	1	1				0.001	1	0	1	0.001	0	0	0	0	0	0	
91	Prachi Patel (Wife)	1	1				0.001	1	0	1	0.001	0	0	0	0	0	0	
92	Prachi Patel (Wife)	1	1				0.001	1	0	1	0.001	0	0	0	0	0	0	
93	Prachi Patel (Wife)	1	1				0.001	1	0	1	0.001	0	0	0	0	0	0	
94	Prachi Patel (Wife)	1	1				0.001	1	0	1	0.001	0	0	0	0	0	0	
95	Prachi Patel (Wife)	1	1				0.001	1	0	1	0.001	0	0	0	0	0	0	
96	Prachi Patel (Wife)	1	1				0.001	1	0	1	0.001	0	0	0	0	0	0	
97	Prachi Patel (Wife)	1	1				0.001	1	0	1	0.001	0	0	0	0	0	0	

Nishta Mall Management Company Private Limited

Table IV - Statement showing shareholding pattern of the Non Promoter- Non Public shareholder

Category & Name of the shareholders	Nos. of sharehold-ers	No. of fully paid up equity shares held	Partly paid-up equity shares held	No. of Shares Underlying Depository Receipts	Total nos. shares held	Shareholding % calculated as per SCRR, 1957 As a % of (A+B+C)	Number of Voting Rights held in each class of securities			Nos. of Shares Underlying Outstanding convertible securities (including warrants)	Shareholding as a % assuming full conversion of convertible securities (as a percentage of diluted share capital)	Number of Locked In shares		Number of Shares pledged or otherwise encumbered		Number of equity shares held in dematerialized form	
							No. of Voting Rights:					Total as a % of (A+B+C)	No. (X)	As a % of total Shares held (Y)	No. (Z)		As a % of total Shares held (3)
							Class eq. A	Class eq. Y	Total								
(A)	(B)	(C)	(D)	(E)	(B)+(C)+(D)	(F) As a % of (A+B+C)	(G)			(H)	(I)+(J)+(K) as a % of (A+B+C)	(L)	(M)	(N)	(O)		
Custodian/DH Holder	4	0	0	0	0	0	0	0	0	0	0	0	0	0	0	0	
Employee Benefit Trust (under SEBI Share based Employee Benefit Regu. (Amend. 2014)	4	0	0	0	0	0.0000	0	0	0	0	0	0	0	0	0	0	
Total Non-Promoter- Non Public Shareholding (C)-(E)+(I)+(J)	4	0	0	0	0	0	0	0	0	0	0	0	0	0	0	0	

Note:
 (1) PAN need not be displayed on website of Stock Exchange(s).
 (2) The above format needs to disclose name of all holders holding more than 1% of total number of shares.
 (3) Where the information pertaining to Depository Receipts, the same may be disclosed in the respective columns to the extent information available and the balance to be disclosed as held by custodian.



For Nishta Mall Management Company Private Limited

Doochehwar
 Director/Authorised Signatory

Sr. No.	Details of the SBO				Details of the registered owner				Details of holding/ exercise of right of the SBO in the					Date of creation / acquisition of significant beneficial interest
	Name	Passport No. in case of a foreign national	Nationality	Nationality (Applicable in case of Any other is selected)	Name	Passport No. in case of a foreign national	Nationality	Nationality (Applicable in case of Any other is selected)	Whether by virtue of:					
								Shares	Voting rights	Rights on distributable dividend or any other distribution	Exercise of control	Exercise of significant influence		
1	Kishore Biyani		Indian				Indian	0			No	Yes	29/08/2020	

For Nishta Mall Management Company Private Limited



Dona Redwan

Director/Authorised Signatory

Pre-Merger Shareholding Pattern

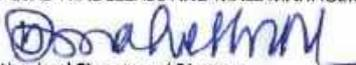
Shareholding Pattern under Regulation 31 of SEBI (Listing Obligations and Disclosure Requirements) Regulations, 2015		
1	Name of Entity: OJAS TRADELEASE AND MALL MANAGEMENT PRIVATE LIMITED	
2	Scrip Code/Name of Scrip/Class of Security: Equity shares	
3	Share Holding Pattern Filed under: Reg. 31(1)(a)/Reg. 31(1)(b)/Reg. 31(1)(c)	
a.	If under 31(1)(b) then indicate the report for Quarter ending	29-Aug-20
b.	If under 31(1)(c) then indicate date of allotment/extinguishment	
4	Declaration: The Listed entity is required to submit the following declaration to the extent of submission of information:-	

Sl. No.	Particulars	Yes*	No*
1	Whether the Listed Entity has issued any partly paid up shares?		No
2	Whether the Listed Entity has issued any Convertible Securities or Warrants?		No
3	Whether the Listed Entity has any shares against which depository receipts are issued?		No
4	Whether the Listed Entity has any shares in locked-in?		No
5	Whether any shares held by promoters are pledged or otherwise encumbered?	Yes	
6	Whether Company has equity shares with differential voting rights?		No
7	Whether Listed Entity has any significant beneficial owner?		No

NOTE: Post merger shareholding pattern is not applicable as the company will be merged with Future Enterprises Limited

* If the Listed Entity selects the option 'No' for the questions above, the columns for the partly paid up shares, Outstanding Convertible Securities/Warrants, depository receipts, locked-in shares, No of shares pledged or otherwise encumbered by promoters, as applicable, shall not be displayed at the time of dissemination on the Stock Exchange website. Also wherever there is 'No' declared by Listed Entity in above table the values will be considered as 'Zero' by default on submission of the format of holding of specified securities.

For OJAS TRADELEASE AND MALL MANAGEMENT PRIVATE LIMITED


Authorized Signatory / Director



QJAS TRADELEASE AND MAIL MANAGEMENT

Table 1 - Summary Statement holding of specified securities

Category	Category of shareholder	Number of shares held	No. of fully paid up equity shares held	No. of Partly paid up equity shares held	No. of shares underlying Depository Receipts	Total nos. shares held	Shareholding as a % of total no. of shares (Subscribed as per SCRR, 1957)	Number of Voting Rights held in each class of securities			No. of Shares Underlying Outstanding convertible securities (Including Warrants)	Shareholding, as a % assuming full conversion of convertible securities (as a percentage of diluted share capital)	Number of Locked in Shares		Number of Shares pledged or otherwise encumbered		Number of equity shares held in dematerialized form	
								No. of Voting Rights					Total as a % of (A+B+C)	No. (A)	As a % of total shares held (B)	No. (A)		As a % of total shares held (C)
								Class No. 1	Class No. 2	Total								
II	III	III	IV	V	VI	VII = VIII + IX + X + XI	VIII + XI + XII + XIII + XIV	XV			XX	XXI = XXII + XXIII + XXIV	XXV	XXVI	XXVII	XXVIII	XXIX	
III	Promoter & Promoter Group	1	2441204	0	0	2441204	100.0000	2441204	0	2441204	100.0000	0	0.0000	0	0.0000	2441204	2441204	2441204
III	Public	0	0	0	0	0	0.0000	0	0	0.0000	0	0.0000	0	0.0000	0	0.0000	0	
III	Non Promoter - Non Public	0	0	0	0	0	0.0000	0	0	0.0000	0	0.0000	0	0.0000	0	0.0000	0	
III	Shares Underlying ESOP	0	0	0	0	0	0.0000	0	0	0.0000	0	0.0000	0	0.0000	0	0.0000	0	
III	Shares Held by Employee Trust	0	0	0	0	0	0.0000	0	0	0.0000	0	0.0000	0	0.0000	0	0.0000	0	
	Total	1	2441204	0	0	2441204	100.0000	2441204	0	2441204	100.0000	0	0.0000	2441204	2441204	2441204	2441204	



FOR QJAS TRADELEASE AND MAIL MANAGEMENT PRIVATE LIMITED

 Authorized Signatory / DIRECTOR

GLS TRADESAFE AND MAIL MANAGEMENT PRIVATE LIMITED

Table 1 - Statement showing shareholding pattern of the Promoter and Promoter Group

Category & Name of the shareholder	Nos. of shares held	Pr. of fully paid up shares held	Partly paid up shares held	Nos. of shares underlying Depository Receipts	Total nos. shares held	Shareholding % (calculated as per SCRR, 1957 As a % of (a-b+c))	Number of Voting Rights held in each class of securities				No. of Shares Underlying outstanding convertible securities (including warrants)	Shareholding, as a % assuming full conversion of convertible securities as a percentage of total shares held	Number of Locked in shares		Number of Shares pledged or otherwise encumbered		Number of equity shares held by promoter/ group
							No. of Voting Rights			Total as a % of (d+e+f)			No. (g)	As a % of total Shares held(h)	No. (i)	As a % of total Shares held (j)	
							Class up to 5	Class up to 10	Total								
(a)	(b)	(c)	(d)	(e)	(f)	(g)	(h)	(i)	(j)	(k)	(l)	(m)	(n)	(o)	(p)	(q)	
I Indian																	
(a) Individuals / Hindu Undivided Family	0	0	0	0	0	0.0000	0	0	0	0.0000	0	0.0000	0	0.0000	0	0.0000	0
(b) Charitable Institutions	0	0	0	0	0	0.0000	0	0	0	0.0000	0	0.0000	0	0.0000	0	0.0000	0
(c) Trusts	0	0	0	0	0	0.0000	0	0	0	0.0000	0	0.0000	0	0.0000	0	0.0000	0
(d) Mutual Funds	0	0	0	0	0	0.0000	0	0	0	0.0000	0	0.0000	0	0.0000	0	0.0000	0
(e) Insurance Companies	0	0	0	0	0	0.0000	0	0	0	0.0000	0	0.0000	0	0.0000	0	0.0000	0
(f) Banks	0	0	0	0	0	0.0000	0	0	0	0.0000	0	0.0000	0	0.0000	0	0.0000	0
(g) Financial Institutions	0	0	0	0	0	0.0000	0	0	0	0.0000	0	0.0000	0	0.0000	0	0.0000	0
(h) Central Government / State Government(s)	0	0	0	0	0	0.0000	0	0	0	0.0000	0	0.0000	0	0.0000	0	0.0000	0
(i) Foreign Institutions / Banks	0	0	0	0	0	0.0000	0	0	0	0.0000	0	0.0000	0	0.0000	0	0.0000	0
(j) Any Other Entity	0	0	0	0	0	0.0000	0	0	0	0.0000	0	0.0000	0	0.0000	0	0.0000	0
II Foreign																	
(a) Individuals (Non Resident Individuals / Foreign Nationals)	0	0	0	0	0	0.0000	0	0	0	0.0000	0	0.0000	0	0.0000	0	0.0000	0
(b) Government	0	0	0	0	0	0.0000	0	0	0	0.0000	0	0.0000	0	0.0000	0	0.0000	0
(c) Institutions	0	0	0	0	0	0.0000	0	0	0	0.0000	0	0.0000	0	0.0000	0	0.0000	0
(d) Foreign Portfolio Investor	0	0	0	0	0	0.0000	0	0	0	0.0000	0	0.0000	0	0.0000	0	0.0000	0
(e) Any Other Entity	0	0	0	0	0	0.0000	0	0	0	0.0000	0	0.0000	0	0.0000	0	0.0000	0
Sub Total (A+B)	0	0	0	0	0	0.0000	0	0	0	0.0000	0	0.0000	0	0.0000	0	0.0000	0
Total Shareholding of Promoter and Promoter Group (As on 30/06/2023)	0	0	0	0	0	0.0000	0	0	0	0.0000	0	0.0000	0	0.0000	0	0.0000	0

Details of Shares which remain encumbered may be given here along with details such as number of shares/units, and the name of the lender/lien holder/chargee/pledgee account, vesting rights with or without etc.

Note:
 (1) FPIs would not be displayed on website of Stock Exchange(s).
 (2) The term "Investor" has the same meaning as assigned under regulation 2(a)(1) of SEBI (Disclosure of Acquisition of Shares and Takeovers) Regulations, 2011.

GLS TRADESAFE AND MAIL MANAGEMENT PRIVATE LIMITED
 Director



SIC	Category & Name of the shareholder	Type of shares held	No. of fully paid or partly paid shares held	Partly paid up equity shares held	No. of shares underlying Depository Receipts	Total no. shares held	Shareholding % calculated as on 31.03.2017 As % of (141426)	Number of Voting Rights held in each class of securities			No. of Shares Underlying Depository Receipts (including shares)	Shareholding, as a % assuming full conversion of convertible securities (As a percentage of other shares held)	Number of Locked in shares		Number of Shares pledged or otherwise encumbered		Number of equity shares held by public shareholders
								No. of Voting Rights					No. (A)	No. (B)	No. (C)	As a % of total Shares held (D)	
								Class up to	Class up to	Total							
	(I)	(II)	(III)	(IV)	(V)	(VI) & (VII) + (VIII)	(IX) As a % of (X+Y+Z)	(X)	(Y)	(Z)	(A)	(B)	(C)	(D)	(E)		
1	Individuals																
101	Mahesh Jadhav	0	0	0	0	0	0.000	0	0	0	0.000	0	0	0	0	0	
102	Shrihari Capital Trust	0	0	0	0	0	0.000	0	0	0	0.000	0	0	0	0	0	
103	Shrihari Investment Fund	0	0	0	0	0	0.000	0	0	0	0.000	0	0	0	0	0	
104	Shrihari Venture Capital Partners	0	0	0	0	0	0.000	0	0	0	0.000	0	0	0	0	0	
105	Shrihari Private Investor	0	0	0	0	0	0.000	0	0	0	0.000	0	0	0	0	0	
106	Shrihari Investment Funds	0	0	0	0	0	0.000	0	0	0	0.000	0	0	0	0	0	
107	Shrihari Investment	0	0	0	0	0	0.000	0	0	0	0.000	0	0	0	0	0	
108	Shrihari Investment	0	0	0	0	0	0.000	0	0	0	0.000	0	0	0	0	0	
109	Shrihari Investment	0	0	0	0	0	0.000	0	0	0	0.000	0	0	0	0	0	
110	Shrihari Investment	0	0	0	0	0	0.000	0	0	0	0.000	0	0	0	0	0	
111	Shrihari Investment	0	0	0	0	0	0.000	0	0	0	0.000	0	0	0	0	0	
112	Shrihari Investment	0	0	0	0	0	0.000	0	0	0	0.000	0	0	0	0	0	
113	Shrihari Investment	0	0	0	0	0	0.000	0	0	0	0.000	0	0	0	0	0	
114	Shrihari Investment	0	0	0	0	0	0.000	0	0	0	0.000	0	0	0	0	0	
115	Shrihari Investment	0	0	0	0	0	0.000	0	0	0	0.000	0	0	0	0	0	
116	Shrihari Investment	0	0	0	0	0	0.000	0	0	0	0.000	0	0	0	0	0	
117	Shrihari Investment	0	0	0	0	0	0.000	0	0	0	0.000	0	0	0	0	0	
118	Shrihari Investment	0	0	0	0	0	0.000	0	0	0	0.000	0	0	0	0	0	
119	Shrihari Investment	0	0	0	0	0	0.000	0	0	0	0.000	0	0	0	0	0	
120	Shrihari Investment	0	0	0	0	0	0.000	0	0	0	0.000	0	0	0	0	0	
121	Shrihari Investment	0	0	0	0	0	0.000	0	0	0	0.000	0	0	0	0	0	
122	Shrihari Investment	0	0	0	0	0	0.000	0	0	0	0.000	0	0	0	0	0	
123	Shrihari Investment	0	0	0	0	0	0.000	0	0	0	0.000	0	0	0	0	0	
124	Shrihari Investment	0	0	0	0	0	0.000	0	0	0	0.000	0	0	0	0	0	
125	Shrihari Investment	0	0	0	0	0	0.000	0	0	0	0.000	0	0	0	0	0	
126	Shrihari Investment	0	0	0	0	0	0.000	0	0	0	0.000	0	0	0	0	0	
127	Shrihari Investment	0	0	0	0	0	0.000	0	0	0	0.000	0	0	0	0	0	
128	Shrihari Investment	0	0	0	0	0	0.000	0	0	0	0.000	0	0	0	0	0	
129	Shrihari Investment	0	0	0	0	0	0.000	0	0	0	0.000	0	0	0	0	0	
130	Shrihari Investment	0	0	0	0	0	0.000	0	0	0	0.000	0	0	0	0	0	
131	Shrihari Investment	0	0	0	0	0	0.000	0	0	0	0.000	0	0	0	0	0	
132	Shrihari Investment	0	0	0	0	0	0.000	0	0	0	0.000	0	0	0	0	0	
133	Shrihari Investment	0	0	0	0	0	0.000	0	0	0	0.000	0	0	0	0	0	
134	Shrihari Investment	0	0	0	0	0	0.000	0	0	0	0.000	0	0	0	0	0	
135	Shrihari Investment	0	0	0	0	0	0.000	0	0	0	0.000	0	0	0	0	0	
136	Shrihari Investment	0	0	0	0	0	0.000	0	0	0	0.000	0	0	0	0	0	
137	Shrihari Investment	0	0	0	0	0	0.000	0	0	0	0.000	0	0	0	0	0	
138	Shrihari Investment	0	0	0	0	0	0.000	0	0	0	0.000	0	0	0	0	0	
139	Shrihari Investment	0	0	0	0	0	0.000	0	0	0	0.000	0	0	0	0	0	
140	Shrihari Investment	0	0	0	0	0	0.000	0	0	0	0.000	0	0	0	0	0	
141	Shrihari Investment	0	0	0	0	0	0.000	0	0	0	0.000	0	0	0	0	0	
142	Shrihari Investment	0	0	0	0	0	0.000	0	0	0	0.000	0	0	0	0	0	
143	Shrihari Investment	0	0	0	0	0	0.000	0	0	0	0.000	0	0	0	0	0	
144	Shrihari Investment	0	0	0	0	0	0.000	0	0	0	0.000	0	0	0	0	0	
145	Shrihari Investment	0	0	0	0	0	0.000	0	0	0	0.000	0	0	0	0	0	
146	Shrihari Investment	0	0	0	0	0	0.000	0	0	0	0.000	0	0	0	0	0	
147	Shrihari Investment	0	0	0	0	0	0.000	0	0	0	0.000	0	0	0	0	0	
148	Shrihari Investment	0	0	0	0	0	0.000	0	0	0	0.000	0	0	0	0	0	
149	Shrihari Investment	0	0	0	0	0	0.000	0	0	0	0.000	0	0	0	0	0	
150	Shrihari Investment	0	0	0	0	0	0.000	0	0	0	0.000	0	0	0	0	0	
151	Shrihari Investment	0	0	0	0	0	0.000	0	0	0	0.000	0	0	0	0	0	
152	Shrihari Investment	0	0	0	0	0	0.000	0	0	0	0.000	0	0	0	0	0	
153	Shrihari Investment	0	0	0	0	0	0.000	0	0	0	0.000	0	0	0	0	0	
154	Shrihari Investment	0	0	0	0	0	0.000	0	0	0	0.000	0	0	0	0	0	
155	Shrihari Investment	0	0	0	0	0	0.000	0	0	0	0.000	0	0	0	0	0	
156	Shrihari Investment	0	0	0	0	0	0.000	0	0	0	0.000	0	0	0	0	0	
157	Shrihari Investment	0	0	0	0	0	0.000	0	0	0	0.000	0	0	0	0	0	
158	Shrihari Investment	0	0	0	0	0	0.000	0	0	0	0.000	0	0	0	0	0	
159	Shrihari Investment	0	0	0	0	0	0.000	0	0	0	0.000	0	0	0	0	0	
160	Shrihari Investment	0	0	0	0	0	0.000	0	0	0	0.000	0	0	0	0	0	
161	Shrihari Investment	0	0	0	0	0	0.000	0	0	0	0.000	0	0	0	0	0	
162	Shrihari Investment	0	0	0	0	0	0.000	0	0	0	0.000	0	0	0	0	0	
163	Shrihari Investment	0	0	0	0	0	0.000	0	0	0	0.000	0	0	0	0	0	
164	Shrihari Investment	0	0	0	0	0	0.000	0	0	0	0.000	0	0	0	0	0	
165	Shrihari Investment	0	0	0	0	0	0.000	0	0	0	0.000	0	0	0	0	0	
166	Shrihari Investment	0	0	0	0	0	0.000	0	0	0	0.000	0	0	0	0	0	
167	Shrihari Investment	0	0	0	0	0	0.000	0	0	0	0.000	0	0	0	0	0	
168	Shrihari Investment	0	0	0	0	0	0.000	0	0	0	0.000	0	0	0	0	0	
169	Shrihari Investment	0	0	0	0	0	0.000	0	0	0	0.000	0	0	0	0	0	
170	Shrihari Investment	0	0	0	0	0	0.000	0	0	0	0.000	0	0	0	0	0	
171	Shrihari Investment	0	0	0	0	0	0.000	0	0	0	0.000	0	0	0	0	0	
172	Shrihari Investment	0	0	0	0	0	0.000	0	0	0	0.000	0	0	0	0	0	
173	Shrihari Investment	0	0	0	0	0	0.000	0	0	0	0.000	0	0	0	0	0	
174	Shrihari Investment	0	0	0	0	0	0.000	0	0	0	0.000	0	0	0	0	0	
175	Shrihari Investment	0	0	0	0	0	0.000	0	0	0	0.000	0	0	0	0	0	
176	Shrihari Investment	0	0	0	0	0	0.000	0	0	0	0.000	0	0	0	0	0	
177	Shrihari Investment	0	0	0	0	0	0.000	0	0	0	0.000	0	0	0	0	0	
178	Shrihari Investment	0	0	0	0	0	0.000	0	0	0	0.000	0	0	0	0	0	
179	Shrihari Investment	0	0	0	0	0	0.000	0	0	0	0.000	0	0	0	0	0	
180	Shrihari Investment	0	0	0	0	0	0.000	0	0	0	0.000	0	0	0	0	0	
181	Shrihari Investment	0	0	0	0	0	0.000	0	0	0	0.000	0	0	0	0	0	
182	Shrihari Investment	0	0	0	0	0	0.000	0	0	0	0.000	0	0	0	0	0	
183	Shrihari Investment	0	0	0	0	0	0.000	0	0	0	0.000	0	0	0	0	0	
184	Shrihari Investment	0	0	0	0	0	0.000	0	0	0	0.000	0	0	0	0	0	
185	Shrihari Investment	0	0	0													

QJAS TRADELEASE AND MALL MANAGEMENT PRIVATE LIMITED

Table IV - Statement showing shareholding pattern of the Non Promoter- Non Public shareholder

Category & Name of the shareholders	No. of shareholders	No. of fully paid up equity shares held	Partly paid up equity shares held	No. of shares underpin & Depository Receipts	Total nos. shares held	Shareholding % calculated as per SCRR, 1957 As a % of (A+B+C)	Number of Voting Rights held in each class of securities			No. of Shares Underlying Outstanding convertible securities (including Warrants)	Shareholding as a % assuming full conversion of convertible securities (as a percentage of diluted share capital)	Number of Locked in shares		Number of Shares pledged or otherwise encumbered		Number of equity shares held in dematerialized form	
							No of Voting Rights					Total as a % of (A+B+C)	No. (a)	As a % of total shares held (b)	No. (c)		As a % of total shares held (d)
							Class eq. X	Class eq. Y	Total								
	(ii)	(iv)	(v)	(vi)	(vii) = (iv)+(v)+(vi)	(viii) As a % of (A+B+C)	(ix)			(x)	(xi) = (x)/(A+B+C)	(xii)	(xiii)	(xiv)	(xv)	(xvi)	
1. Custodian/DR holder	0	0	0	0	0	0.0000	0	0	0	0	0	0	0	0	0	0	
Employee Benefit Trust (under SEBI Share based Employee Benefit Regulations, 2014)	0	0	0	0	0	0.0000	0	0	0	0	0	0	0	0	0	0	
Total Non-Promoter- Non Public Shareholding (C) = (X)+(Y)+(Z)	0	0	0	0	0	0.0000	0	0	0	0	0	0	0	0	0	0	

- Notes :
- (1) PAN would not be displayed on website of Stock Exchange(s).
 - (2) This above format needs to disclose name of all holders holding more than 1% of total number of shares.
 - (3) W.r.t. the information pertaining to Depository Receipts, the same may be disclosed in the respective columns to the extent information available and the balance to be disclosed as held by custodian.

For QJAS TRADELEASE AND MALL MANAGEMENT PRIVATE LIMITED

Doneshopika
Authorized Signatory / Director



Sr. No.	Details of the SBO				Details of the registered owner				Details of holding/ exercise of right of the SBO in the					Date of creation / acquisition of significant beneficial interest
	Name	Passport No. in case of a foreign national	Nationality	Nationality (Applicable in case of Any other is selected)	Name	Passport No. in case of a foreign national	Nationality	Nationality (Applicable in case of Any other is selected)	Whether by virtue of:					
								Shares	Voting rights	Rights on distributable dividend or any other distribution	Exercise of control	Exercise of significant influence		
1	Kishore Biyani		Indian				Indian	0			No	Yes	29/08/2020	

For OJAS TRADELEASE AND MALL MANAGEMENT PRIVATE LIMITED

[Signature]
 Authorised Signatory / Director



Pre-Merger Shareholding Pattern

Shareholding Pattern under Regulation 31 of SEBI (Listing Obligations and Disclosure Requirements) Regulations, 2015		
1	Name of Entity: Precision Realty Developers Private Limited	
2	Scrip Code/Name of Scrip/Class of Security: Equity shares	
3	Share Holding Pattern Filed under: Reg. 31(1)(a)/Reg. 31(1)(b)/Reg.31(1)(c)	
a.	If under 31(1)(b) then indicate the report for Quarter ending	29-Aug-20
b.	If under 31(1)(c) then indicate date of allotment/extinguishment	
4	Declaration: The Listed entity is required to submit the following declaration to the extent of submission of information:-	

Sl. No.	Particulars	Yes*	No*
1	Whether the Listed Entity has issued any partly paid up shares?		No
2	Whether the Listed Entity has issued any Convertible Securities or Warrants?		No
3	Whether the Listed Entity has any shares against which depository receipts are issued?		No
4	Whether the Listed Entity has any shares in locked-in?		No
5	Whether any shares held by promoters are pledge or otherwise encumbered?		No
6	Whether Company has equity shares with differential voting rights?		No
7	Whether Listed Entity has any significant beneficial owner?		No

NOTE: Post merger shareholding pattern is not applicable as the company will be merged with Future Enterprises Limited

* If the Listed Entity selects the option 'No' for the questions above, the columns for the partly paid up shares, Outstanding Convertible Securities/Warrants, depository receipts, locked-in shares, No of shares pledged or otherwise encumbered by promoters, as applicable, shall not be displayed at the time of dissemination on the Stock Exchange website. Also wherever there is 'No' declared by Listed Entity in above table the values will be considered as 'Zero' by default on submission of the format of holding of specified securities.

Precision Realty Developers Private Limited


Authorized Signatory / Director



Precision Realty Developers Private Limited

Table 1 - Summary Statement holding of specified securities

Category	Category of shareholder	Number of shares held	No. of fully paid up equity shares held	No. of partly paid up equity shares held	No. of shares underlying depositary receipts	Total nos. shares held	Shareholding as a % of total no. of shares (as calculated as per SCRR, 1957)	Number of Voting Rights held in each class of securities			No. of Shares Underlying Outstanding convertible securities (including Warrants)	Shareholding as a % assuming full conversion of convertible securities (as a percentage of diluted share capital)	Number of locked in shares		Number of shares pledged or otherwise encumbered		Number of equity shares held in dematerialized form	
								No of Voting Rights					Total as a % of (i)+(ii)	No. (a)	As a % of total shares held (b)	No. (c)		As a % of total shares held (d)
								Class No. (i)	Class No. (ii)	Total								
(A)	FD	(A1)	(A2)	(A3)	(A4)	(A5) = (A1)+(A2)+(A3)+(A4)	(A6) as a % of (A5+(A7))	(A8)			(A9)	(A10)	(A11)	(A12)	(A13)			
(A)	Promoter & Promoter Group	7	3333333	0	0	3333333	33.33333	0	0	3333333	33.33333	0	0.0000	0	0.0000	0		
(B)	Public	0	0	0	0	0	0.0000	0	0	0	0.0000	0	0.0000	0	0.0000	0		
(C)	Non Promoter - Non Public	0	0	0	0	0	0.0000	0	0	0	0.0000	0	0.0000	0	0.0000	0		
(D)	Shares Underlying DRs	0	0	0	0	0	0.0000	0	0	0	0.0000	0	0.0000	0	0.0000	0		
(E)	Shares Held By Employee Trust	0	0	0	0	0	0.0000	0	0	0	0.0000	0	0.0000	0	0.0000	0		
	Total	7	3333333	0	0	3333333	33.33333	0	0	3333333	33.33333	0	0.0000	0	0.0000	0		

Precision Realty Developers Private Limited

Boorakopam
Authorised Signatory / Director



Precision Realty Developers Private Limited

Table II - Statement showing shareholding pattern of the Promoter and Promoter Group

Category & Name of the shareholder	No. of shares held	No. of fully paid up equity shares held	Partly paid up equity shares held	No. of shares underlying Depository Receipts	Total no. shares held	Shareholding % Calculated as per SCRA, 1957 As a % of (A+B+C)	Number of Voting Rights held in each class of securities			No. of Shares Underlying Outstanding convertible securities (including Warrants)	Shareholding, as a % assuming full conversion of convertible securities (as a percentage of diluted share capital)	Number of Locked in shares		Number of Shares pledged or otherwise encumbered**		Balance of equity shares held in dematerialized form	
							No. of Voting Rights					Total	No. (a)	As a % of total Shares (A+B+C)	No. (a)		As a % of total Shares held (A)
							Class (a)	Class (b)	Class (c)								
(I)	(II)	(III)	(IV)	(V)	(VI) = (V)+(VI)	(VII) As a % of (A+B+C)	(VIII)			(IX)	(X) (Y)+(Z) As a % of (A+B+C)	(XI)	(XII)	(XIII)			
1 Indian																	
(a) Individuals / Hindu Undivided Family	6	6	0	0	6	0.0000	6	0	0	0.0000	0	0.0000	0	0.0000	0	0.0000	
Chandra Prakash Dastanwal	1	1	0	0	1	0.0000	1	0	0	0.0000	0	0.0000	0	0.0000	0	0.0000	
Dhruv Maheshwari	1	1	0	0	1	0.0000	1	0	0	0.0000	0	0.0000	0	0.0000	0	0.0000	
Sakshi Ramprasad Kato	1	1	0	0	1	0.0000	1	0	0	0.0000	0	0.0000	0	0.0000	0	0.0000	
Deepak Pravin Prakash Tanna	1	1	0	0	1	0.0000	1	0	0	0.0000	0	0.0000	0	0.0000	0	0.0000	
Vinod Maheshwari Sankar	1	1	0	0	1	0.0000	1	0	0	0.0000	0	0.0000	0	0.0000	0	0.0000	
Vinod J. Chitambar	1	1	0	0	1	0.0000	1	0	0	0.0000	0	0.0000	0	0.0000	0	0.0000	
(b) Central Government / State Government(s)	0	0	0	0	0	0.0000	0	0	0	0.0000	0	0.0000	0	0.0000	0	0.0000	
(c) Financial Institutions / Banks	0	0	0	0	0	0.0000	0	0	0	0.0000	0	0.0000	0	0.0000	0	0.0000	
(d) Any Other (Specify)																	
Bodies Corporate	1	33859524	0	0	33859524	100.0000	33859524	0	33859524	100.0000	0.0000	100.0000	0	0.0000	0	0.0000	
Futura Bharat Hubs Limited	1	33859524	0	0	33859524	100.0000	33859524	0	33859524	100.0000	0	100.0000	0	0.0000	0	0.0000	
Sub Total (A)(1)	7	33859530	0	0	33859530	100.0000	33859530	0	33859530	100.0000	0	100.0000	0	0.0000	0	0.0000	
2 Foreign																	
(a) Individuals (Non-Resident Individuals / Foreign Individuals)	0	0	0	0	0	0.0000	0	0	0	0.0000	0	0.0000	0	0.0000	0	0.0000	
(b) Government	0	0	0	0	0	0.0000	0	0	0	0.0000	0	0.0000	0	0.0000	0	0.0000	
(c) Institutions	0	0	0	0	0	0.0000	0	0	0	0.0000	0	0.0000	0	0.0000	0	0.0000	
(d) Foreign Portfolio Investor	0	0	0	0	0	0.0000	0	0	0	0.0000	0	0.0000	0	0.0000	0	0.0000	
(e) Any Other (Specify)	0	0	0	0	0	0.0000	0	0	0	0.0000	0	0.0000	0	0.0000	0	0.0000	
Sub Total (A)(2)	0	0	0	0	0	0.0000	0	0	0	0.0000	0	0.0000	0	0.0000	0	0.0000	
Total Shareholding of Promoter and Promoter Group (A) = (A)(1)+(A)(2)	7	33859530	0	0	33859530	100.0000	33859530	0	33859530	100.0000	0	100.0000	0	0.0000	0	0.0000	

Details of Shares which remain unclaimed may be given here along with details such as number of shareholders, outstanding shares held in annual/unclaimed suspense account, voting rights which are frozen etc.

Note:
 (1) DPAP work is not displayed on website of Stock Exchange(s)
 (2) The term "this reference" has the same meaning as assigned under regulation 28(3) of SEBI (Disclosure of Share and) Investors) Regulations, 2011.

Precision Realty Developers Private Limited

[Signature]
 Authorised Signatory / Director



Table III - Statement showing shareholding pattern of the Public Shareholder																
Sl. No.	Company Name of the Shareholder	Type of Shareholder	No. of fully paid up equity shares held	Partly paid up equity shares held	No. of shares underlying Depository Receipts	Total Shares held	Shareholding % (including shares held by the Shareholder's spouse/children)	Number of Voting Rights held in respect of each class			No. of Shares Underlying Outstanding Convertible Securities (including Warrants)	Shareholding, as a percentage of ownership of the company (including the convertible securities)	Number of Shares in shares		Number of Shares held in dematerialized form	
								No. of Voting Rights					No. of Shares	No. of Shares	No. of Shares	No. of Shares
								Class (a)	Class (b)	Total						
(I)	(II)	(III)	(IV)	(V)	(VI) = (IV) + (V) + (VI)	(VII) = (VI) + (VII)	(VIII)	(IX)	(X)	(XI) = (X) + (XI)	(XII)	(XIII)	(XIV)	(XV)		
1	Investor															
2	Investor															
3	Investor															
4	Investor															
5	Investor															
6	Investor															
7	Investor															
8	Investor															
9	Investor															
10	Investor															
11	Investor															
12	Investor															
13	Investor															
14	Investor															
15	Investor															
16	Investor															
17	Investor															
18	Investor															
19	Investor															
20	Investor															
21	Investor															
22	Investor															
23	Investor															
24	Investor															
25	Investor															
26	Investor															
27	Investor															
28	Investor															
29	Investor															
30	Investor															
31	Investor															
32	Investor															
33	Investor															
34	Investor															
35	Investor															
36	Investor															
37	Investor															
38	Investor															
39	Investor															
40	Investor															
41	Investor															
42	Investor															
43	Investor															
44	Investor															
45	Investor															
46	Investor															
47	Investor															
48	Investor															
49	Investor															
50	Investor															
51	Investor															
52	Investor															
53	Investor															
54	Investor															
55	Investor															
56	Investor															
57	Investor															
58	Investor															
59	Investor															
60	Investor															
61	Investor															
62	Investor															
63	Investor															
64	Investor															
65	Investor															
66	Investor															
67	Investor															
68	Investor															
69	Investor															
70	Investor															
71	Investor															
72	Investor															
73	Investor															
74	Investor															
75	Investor															
76	Investor															
77	Investor															
78	Investor															
79	Investor															
80	Investor															
81	Investor															
82	Investor															
83	Investor															
84	Investor															
85	Investor															
86	Investor															
87	Investor															
88	Investor															
89	Investor															
90	Investor															
91	Investor															
92	Investor															
93	Investor															
94	Investor															
95	Investor															
96	Investor															
97	Investor															
98	Investor															
99	Investor															
100	Investor															

Name of Public Shareholder:

Date of the report:

- 1. Information not to be disclosed on website of stock exchange.
- 2. The above information is to be disclosed along with the name of the issuing person/institution/financial institution holding more than 1% of total number of shares.
- 3. If the above information is pertaining to Depository Receipts, the same may be disclosed in the respective reference to the current information available and the balance is to be disclosed as held to custody.

Precision Realty Developers Private Limited
(Signature)
 Authorised Signatory / Director




Precision Realty Developers Private Limited

Table IV - Statement showing shareholding pattern of the Non-Promoter-Non-Public shareholder

Category & Name of the shareholders	No. of shareholders	No. of fully paid up equity shares held	Partly paid up equity shares held	No. of shares underlying Depository Receipts	Total nos. shares held	Shareholding % calculated as per SCRR, 1957 As a % of (A+B+C)	Number of Voting Rights held in each class of securities			No. of Shares Underlying Outstanding convertible securities (excluding warrants)	Overriding as a % assuming full conversion of convertible securities (as a percentage of diluted share capital)	Number of Locked in shares		Number of Shares pledged or otherwise encumbered		Number of equity shares held in dematerialized form	
							No of Voting Rights					Total as a % of (A+B+C)	No. (a)	As a % of total shares held (b)	No. (a)		As a % of total shares held (b)
							Class eg. K	Class eg. Y	Total								
(B)	(B)	(C)	(D)	(E)	(B) + (C) + (D) + (E)	(F) As a % of (A+B+C)				(G)	(H) = (G)/(F) As a % of (A+B+C)	(I)	(J)	(K)	(L)	(M)	
1. Custodian/DP Holder	0	0	0	0	0	0	0	0	0	0	0	0	0	0	0	0	
2. Employee Benefit Trust (under SEBI (Share Based Employee Benefit) Regulations, 2024)	0	0	0	0	0	0.0000	0	0	0	0	0	0	0	0	0	0	
Total Non-Promoter-Non-Public Shareholding (C)-(1)-(2)	0	0	0	0	0	0	0	0	0	0	0	0	0	0	0	0	

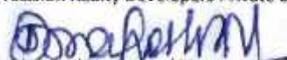
Note:
 (1) PAN would not be displayed on website of Stock Exchange(s).
 (2) The above format needs to disclose name of all holders holding more than 1% of total number of shares.
 (3) Wherever the information pertaining to Depository Receipts, the same may be disclosed in the respective columns to the extent information available and the balance to be disclosed as held by custodian.

Precision Realty Developers Private Limited

 Authorised Signatory / Director



Sr. No.	Details of the SBO				Details of the registered owner				Details of holding/ exercise of right of the SBO in the					Date of creation / acquisition of significant beneficial interest
	Name	Passport No. in case of a foreign national	Nationality	Nationality (Applicable in case of Any other is selected)	Name	Passport No. in case of a foreign national	Nationality	Nationality (Applicable in case of Any other is selected)	Whether by virtue of:					
									Shares	Voting rights	Rights on distributable dividend or any other distribution	Exercise of control	Exercise of significant influence	
1	Kishore Biyani		Indian				Indian		0			No	Yes	29/08/2020

Precision Realty Developers Private Limited


 Authorised Signatory / Director



Pre-Merger Shareholding Pattern

Shareholding Pattern under Regulation 31 of SEBI (Listing Obligations and Disclosure Requirements) Regulations, 2015		
1	Name of Entity: RIVAAZ TRADE VENTURES PRIVATE LIMITED	
2	Scrip Code/Name of Scrip/Class of Security: Equity shares	
3	Share Holding Pattern Filed under: Reg. 31(1)(a)/Reg. 31(1)(b)/Reg.31(1)(c)	
a.	If under 31(1)(b) then indicate the report for Quarter ending	29-Aug-20
b.	If under 31(1)(c) then indicate date of allotment/extinguishment	
4	Declaration: The Listed entity is required to submit the following declaration to the extent of submission of information:-	

Sl. No.	Particulars	Yes*	No*
1	Whether the Listed Entity has issued any partly paid up shares?		No
2	Whether the Listed Entity has issued any Convertible Securities or Warrants?		No
3	Whether the Listed Entity has any shares against which depository receipts are issued?		No
4	Whether the Listed Entity has any shares in locked-in?		No
5	Whether any shares held by promoters are pledge or otherwise encumbered?		No
6	Whether Company has equity shares with differential voting rights?		No
7	Whether Listed Entity has any significant beneficial owner?		No

NOTE: Post merger shareholding pattern is not applicable as the company will be merged with Future Enterprises Limited

* If the Listed Entity selects the option 'No' for the questions above, the columns for the partly paid up shares, Outstanding Convertible Securities/Warrants, depository receipts, locked-in shares, No of shares pledged or otherwise encumbered by promoters, as applicable, shall not be displayed at the time of dissemination on the Stock Exchange website. Also wherever there is 'No' declared by Listed Entity in above table the values will be considered as 'Zero' by default on submission of the format of holding of specified securities.



For Rivaaz Trade Ventures Private Limited

Donabehram

Director/Authorised Signatory

RIVAAZ TRADE VENTURES PRIVATE LIMITED

Table 1 - Summary Statement holding of specified securities

Category	Category of shareholder	Number of shareholders	No. of fully paid up equity shares held	No. of Partly paid-up equity shares held	No. of shares subject to Depository Receipts	Total nos. shares held	Underlying as a % of total no. of shares (calculated as per SCRR, 1957)	Number of Voting Rights held in each class of securities			No. of Shares Underlying Convertible Securities (including Warrants)	Underlying as a % assuming full conversion of convertible securities (as a percentage of listed share capital)	Number of Locked in shares		Number of Shares pledged or otherwise encumbered		Number of equity shares held in dematerialized form	
								No. of Voting Rights					Total as a % of (A+B+C)	No. (a)	As a % of total Shares held (b)	No. (c)		As a % of total Shares held (d)
								Class as per	Class as per	Total								
(I)	(II)	(III)	(IV)	(V)	(VI)	(VII) = (IV)+(V) + (VI)	(VIII) = % of (A+B+C)	(IX)			(X) = (VI)+(VII) As a % of (A+B+C)	(XI)	(XII)	(XIII)	(XIV)	(XV)		
(A)	Promoter & Promoter Group	7	484013	0	0	484013	100.0000	484013	0	0	0	0.0000	0	0.0000	0	0.0000	0	0.0000
(B)	Public	0	0	0	0	0	0.0000	0	0	0	0.0000	0	0.0000	0	0.0000	0	0.0000	
(C)	Non-Promoter - Non Public	0	0	0	0	0	0.0000	0	0	0	0.0000	0	0.0000	0	0.0000	0	0.0000	
(D)	Shares Underlying DRs	0	0	0	0	0	0.0000	0	0	0	0.0000	0	0.0000	0	0.0000	0	0.0000	
(E)	Shares held by Depository (Total)	0	0	0	0	0	0.0000	0	0	0	0.0000	0	0.0000	0	0.0000	0	0.0000	
	Total	7	484013	0	0	484013	100.0000	484013	0	0	0.0000	0	0.0000	0	0.0000	0	0.0000	

FOR RIVAAZ TRADE VENTURES PRIVATE LIMITED

DIRECTOR



For Rivaaz Trade Ventures Private Limited

(Handwritten Signature)

Director/Authorised Signatory

RIVAAZ TRADE VENTURES PRIVATE LIMITED

Table II - Statement showing shareholding pattern of the Promoter and Promoter Group

Category & Name of the Shareholder	Nos. of shares held	No. of fully paid up equity shares held	Fully paid up equity shares held	No. of shares underlying Depository Receipts	Total nos. shares held	Shareholding % (calculated as per SCRR, 2009 As a % of (VII+G))	Number of Voting Rights held in each class of securities			No. of Shares Underlying Outstanding convertible securities (Including Warrants)	Shareholding, as a % assuming full conversion of convertible securities as a percentage of diluted share capital	Number of Locked in shares		Number of Shares pledged or otherwise encumbered**		Number of equity shares held in dematerialized form	
							No. of Voting Rights					Total As a % of (VII+G)	No. (I)	As a % of total Shares held (I)	No. (II)		As a % of total Shares held (II)
							Class EQ-X	Class EQ-Y	Total								
(I)	(II)	(III)	(IV)	(V)	(VI) = (II)+(IV)+(V)	(VII) As a % of (VI+G)	(VIII)			(IX) = (VII)+(X) As a % of (VII+G)	(X)		(XI)				
A. Indian																	
(a) Individuals / Hindu Undivided Family	0	0	0	0	0	0.00%	0	0	0	0.00%	0	0.00%	0	0.00%	0	0.00%	
Chandra Prakash Toshniwal	1	1	0	0	1	0.00%	1	0	1	0.00%	0	0.00%	0	0.00%	0	0.00%	
Dinesh Mehrotra	1	1	0	0	1	0.00%	1	0	1	0.00%	0	0.00%	0	0.00%	0	0.00%	
Sanjay Chandra Lalit	1	1	0	0	1	0.00%	1	0	1	0.00%	0	0.00%	0	0.00%	0	0.00%	
Sanjay Kishan Kumar Tanna	1	1	0	0	1	0.00%	1	0	1	0.00%	0	0.00%	0	0.00%	0	0.00%	
Niravka Mansukhani Varma	1	1	0	0	1	0.00%	1	0	1	0.00%	0	0.00%	0	0.00%	0	0.00%	
Nirav K Dhyani	1	1	0	0	1	0.00%	1	0	1	0.00%	0	0.00%	0	0.00%	0	0.00%	
(b) Central Government / State Government(s)	0	0	0	0	0	0.00%	0	0	0	0.00%	0	0.00%	0	0.00%	0	0.00%	
(c) Financial Institutions / Banks	0	0	0	0	0	0.00%	0	0	0	0.00%	0	0.00%	0	0.00%	0	0.00%	
(d) Any Other (Specify)	1	40402	0	0	40402	99.99%	40402	0	40402	99.99%	0.00%	99.99%	0	0.00%	0	0.00%	
Rivalax Corporate	1	40402	0	0	40402	99.99%	40402	0	40402	99.99%	0.00%	99.99%	0	0.00%	0	0.00%	
Rivalax Investor India Limited	1	40402	0	0	40402	99.99%	40402	0	40402	99.99%	0.00%	99.99%	0	0.00%	0	0.00%	
Sub Total (A)(I)	2	40403	0	0	40403	100.00%	40403	0	40403	100.00%	0	100.00%	0	0.00%	0	0.00%	
B. Foreign																	
(a) Individuals (Non-Resident Individuals / Foreign Individuals)	0	0	0	0	0	0.00%	0	0	0	0.00%	0	0.00%	0	0.00%	0	0.00%	
(b) Government	0	0	0	0	0	0.00%	0	0	0	0.00%	0	0.00%	0	0.00%	0	0.00%	
(c) Institutions	0	0	0	0	0	0.00%	0	0	0	0.00%	0	0.00%	0	0.00%	0	0.00%	
(d) Foreign Portfolio Investor	0	0	0	0	0	0.00%	0	0	0	0.00%	0	0.00%	0	0.00%	0	0.00%	
(e) Any Other (Specify)	0	0	0	0	0	0.00%	0	0	0	0.00%	0	0.00%	0	0.00%	0	0.00%	
Sub Total (B)(I)	0	0	0	0	0	0.00%	0	0	0	0.00%	0	0.00%	0	0.00%	0	0.00%	
Total Shareholding Of Promoter And Promoter Group (A + B)(I)+(B)(I)	2	40403	0	0	40403	100.00%	40403	0	40403	100.00%	0	100.00%	0	0.00%	0	0.00%	

Details of Shares which remain unclaimed may be given here along with details such as a holder of shareholders, according shares held to debar/undebared a suspense account, voting rights which are held are etc.

Note:

(I) PAN would not be displayed on website of Stock Exchange(s).

(II) The term "Encumbered" has the same meaning as assigned under regulation 2(2)(g) of SEBI (Share and Allotment of Shares and Takeovers) Regulations, 2011.



For Rivaaz Trade Ventures Private Limited

Donabehram
Director/Authorised Signatory

Table 10 - Statement showing shareholding pattern of the Public Shareholder																
Sl. No.	Category & Name of the Shareholders	No. of shares held	No. of fully paid up equity shares held	Partly paid up equity shares held	No. of shares underlying Depository Receipts	Total no. shares held	Shareholding % based on face value of (A+B+C+D+E+F)	No. of Voting Rights held in each class of securities			No. of Shares Underlying Depository Receipts (including Shares)	Shareholding % based on number of shares (as a percentage of total shares (A+B+C+D+E+F))	Number of Locked In Shares		Number of Shares pledged or otherwise encumbered	Number of equity shares held by inter-related bodies
								No. of Voting Rights					No. (G)	As a % of Total Shares Held		
								Class A (i)	Class B (ii)	Total						
(A)	(B)	(C)	(D)	(E)	(F)	(G)	(H)	(I)	(J)	(K)	(L)	(M)				
1.	Investors															
1a.	Mutual Funds	0	0	0	0	0	0.000	0	0	0	0.000	0	0.000	0	0.000	0
1b.	Insurance Co. Mutual Funds	0	0	0	0	0	0.000	0	0	0	0.000	0	0.000	0	0.000	0
1c.	SEI Funds to Investment Funds	0	0	0	0	0	0.000	0	0	0	0.000	0	0.000	0	0.000	0
1d.	Non-Mutual Funds Capital Investment	0	0	0	0	0	0.000	0	0	0	0.000	0	0.000	0	0.000	0
1e.	Non-Mutual Funds Venture Capital	0	0	0	0	0	0.000	0	0	0	0.000	0	0.000	0	0.000	0
1f.	Mutual of India Govt / Sectors	0	0	0	0	0	0.000	0	0	0	0.000	0	0.000	0	0.000	0
1g.	Insurance Companies	0	0	0	0	0	0.000	0	0	0	0.000	0	0.000	0	0.000	0
1h.	Investment of Public Deposits (NPA)	0	0	0	0	0	0.000	0	0	0	0.000	0	0.000	0	0.000	0
1i.	Other (Other than Govt)	0	0	0	0	0	0.000	0	0	0	0.000	0	0.000	0	0.000	0
1j.	Sub Total (Mutual)	0	0	0	0	0	0.000	0	0	0	0.000	0	0.000	0	0.000	0
2.	General Investors of Share Development / Investors of India	0	0	0	0	0	0.000	0	0	0	0.000	0	0.000	0	0.000	0
2a.	Sub Total (General)	0	0	0	0	0	0.000	0	0	0	0.000	0	0.000	0	0.000	0
3.	Non-resident Indians	0	0	0	0	0	0.000	0	0	0	0.000	0	0.000	0	0.000	0
3a.	Individuals	0	0	0	0	0	0.000	0	0	0	0.000	0	0.000	0	0.000	0
3b.	Individuals who are holding securities in demat. as per SEBI	0	0	0	0	0	0.000	0	0	0	0.000	0	0.000	0	0.000	0
3c.	Individuals who are holding securities in demat. in name of the holder	0	0	0	0	0	0.000	0	0	0	0.000	0	0.000	0	0.000	0
3d.	Individuals who are holding securities in demat. in name of the holder	0	0	0	0	0	0.000	0	0	0	0.000	0	0.000	0	0.000	0
3e.	Individuals who are holding securities in demat. in name of the holder	0	0	0	0	0	0.000	0	0	0	0.000	0	0.000	0	0.000	0
3f.	Individuals who are holding securities in demat. in name of the holder	0	0	0	0	0	0.000	0	0	0	0.000	0	0.000	0	0.000	0
3g.	Individuals who are holding securities in demat. in name of the holder	0	0	0	0	0	0.000	0	0	0	0.000	0	0.000	0	0.000	0
3h.	Individuals who are holding securities in demat. in name of the holder	0	0	0	0	0	0.000	0	0	0	0.000	0	0.000	0	0.000	0
3i.	Individuals who are holding securities in demat. in name of the holder	0	0	0	0	0	0.000	0	0	0	0.000	0	0.000	0	0.000	0
3j.	Individuals who are holding securities in demat. in name of the holder	0	0	0	0	0	0.000	0	0	0	0.000	0	0.000	0	0.000	0
3k.	Individuals who are holding securities in demat. in name of the holder	0	0	0	0	0	0.000	0	0	0	0.000	0	0.000	0	0.000	0
3l.	Individuals who are holding securities in demat. in name of the holder	0	0	0	0	0	0.000	0	0	0	0.000	0	0.000	0	0.000	0
3m.	Individuals who are holding securities in demat. in name of the holder	0	0	0	0	0	0.000	0	0	0	0.000	0	0.000	0	0.000	0
3n.	Individuals who are holding securities in demat. in name of the holder	0	0	0	0	0	0.000	0	0	0	0.000	0	0.000	0	0.000	0
3o.	Individuals who are holding securities in demat. in name of the holder	0	0	0	0	0	0.000	0	0	0	0.000	0	0.000	0	0.000	0
3p.	Individuals who are holding securities in demat. in name of the holder	0	0	0	0	0	0.000	0	0	0	0.000	0	0.000	0	0.000	0
3q.	Individuals who are holding securities in demat. in name of the holder	0	0	0	0	0	0.000	0	0	0	0.000	0	0.000	0	0.000	0
3r.	Individuals who are holding securities in demat. in name of the holder	0	0	0	0	0	0.000	0	0	0	0.000	0	0.000	0	0.000	0
3s.	Individuals who are holding securities in demat. in name of the holder	0	0	0	0	0	0.000	0	0	0	0.000	0	0.000	0	0.000	0
3t.	Individuals who are holding securities in demat. in name of the holder	0	0	0	0	0	0.000	0	0	0	0.000	0	0.000	0	0.000	0
3u.	Individuals who are holding securities in demat. in name of the holder	0	0	0	0	0	0.000	0	0	0	0.000	0	0.000	0	0.000	0
3v.	Individuals who are holding securities in demat. in name of the holder	0	0	0	0	0	0.000	0	0	0	0.000	0	0.000	0	0.000	0
3w.	Individuals who are holding securities in demat. in name of the holder	0	0	0	0	0	0.000	0	0	0	0.000	0	0.000	0	0.000	0
3x.	Individuals who are holding securities in demat. in name of the holder	0	0	0	0	0	0.000	0	0	0	0.000	0	0.000	0	0.000	0
3y.	Individuals who are holding securities in demat. in name of the holder	0	0	0	0	0	0.000	0	0	0	0.000	0	0.000	0	0.000	0
3z.	Individuals who are holding securities in demat. in name of the holder	0	0	0	0	0	0.000	0	0	0	0.000	0	0.000	0	0.000	0
4.	Sub Total (Non-resident Indians)	0	0	0	0	0	0.000	0	0	0	0.000	0	0.000	0	0.000	0
5.	Total Public Shareholding (B + C + D + E + F + G + H + I + J + K + L + M + N + O + P + Q + R + S + T + U + V + W + X + Y + Z)	0	0	0	0	0	0.000	0	0	0	0.000	0	0.000	0	0.000	0

Details of the shareholders holding securities in demat. account (including their Shareholding (B, C, D, E, F, G, H, I, J, K, L, M, N, O, P, Q, R, S, T, U, V, W, X, Y, Z))

Name of Public Shareholder: _____ % holding: _____

Details of Shares which remain unlisted (as to class) along with details such as number of shares held, nature of the shares held to demat. account, including the nature of the securities.

No. of Shares: _____

Notes:
 1. Full name not displayed as website of stock exchange.
 2. The nature of the securities to be disclosed along with the name of the holding person or the holding company shall be disclosed if more than 1% of total number of shares.
 3. If it is the intention of the Depository Receipts, the same may be disclosed in the respective column to the extent information available and the balance to be disclosed as held by company.



For Rivaaz Trade Ventures Private Limited
Doreesh Kumar
 Director/Authorised Signatory

RIVAAZ TRADE VENTURES PRIVATE LIMITED

Table IV - Statement showing shareholding pattern of the Non Promoter/ Non Public shareholder

Category & Name of the shareholders	No. of sharehold-ers	No. of fully paid up shares held	Partly paid up shares held	No. of shares underlie of Depository Receipts	Total nos. shares held	Shareholding % calculated as per SCRA, 1957 as a % of (A+B+C2)	Number of Voting Rights held in each class of securities:			No. of Shares Underlying Outstanding convertible securities (excluding warrants)	Shareholding % as a % assuming full conversion of convertible securities (as a percentage of diluted share capital)	Number of Locked in shares		Number of Shares pledged or otherwise encumbered		Number of equity shares held in dematerialised form	
							No of Voting Rights:					Total as a % of (A+B+C)	No. (X)	As a % of total shares held (Y)	No. (Z)		As a % of total shares held (Q)
							Class eq. X	Class eq. Y	Total								
(I)	(II)	(III)	(IV)	(V)	(VI) = (IV)+(V)	(VII) As a % of (A+B+C2)	(X)			(VIII)	(IX)	(X)	(XI)	(XII)			
1. Custodian/DH Holder:	0	0	0	0	0	0	0	0	0	0	0	0	0	0	0	0	
Employee Benefit Trust (under SSBI (Share based Employee Benefit) Regulations, 2014)	0	0	0	0	0	0.00%	0	0	0	0	0	0	0	0	0	0	
Total Non-Promoter/ Non Public Shareholding (C2) (H1)+(H2)	0	0	0	0	0	0	0	0	0	0	0	0	0	0	0	0	

Note :
 (1) PAN would not be displayed on website of Stock Exchange(s).
 (2) The above format needs to disclose name of all holders holding more than 1% of total number of shares.
 (3) Where the information pertaining to Depository Receipts, the same may be disclosed in the respective columns to the extent information available and the balance to be disclosed as held by custodian.



For Rivaaz Trade Ventures Private Limited

Dooncherry

Director/Authorised Signatory

Sr. No.	Details of the SBO				Details of the registered owner				Details of holding/ exercise of right of the SBO in the					Date of creation / acquisition of significant beneficial interest
	Name	Passport No. in case of a foreign national	Nationality	Nationality (Applicable in case of Any other is selected)	Name	Passport No. in case of a foreign national	Nationality	Nationality (Applicable in case of Any other is selected)	Whether by virtue of:					
									Shares	Voting rights	Rights on distributable dividend or any other distribution	Exercise of control	Exercise of significant influence	
1	Kishore Blyani		Indian				Indian		0			No	Yes	29/08/2020



For Rivaaz Trade Ventures Private Limited

Donal Khetani

Director/Authorised Signatory

Pre-Merger Shareholding Pattern

Shareholding Pattern under Regulation 31 of SEBI (Listing Obligations and Disclosure Requirements) Regulations, 2015		
1	Name of Listed Entity: SYNTEX TRADING & AGENCY PRIVATE LIMITED	
2	Scrip Code/Name of Scrip/Class of Security: Equity shares	
3	Share Holding Pattern Filed under: Reg. 31(1)(a)/Reg. 31(1)(b)/Reg.31(1)(c)	29/08/2020
a.	If under 31(1)(b) then indicate the report for Quarter ending	
b.	If under 31(1)(c) then indicate date of allotment/extinguishment	
4	Declaration: The Listed entity is required to submit the following declaration to the extent of submission of information:-	

Sl. No.	Particulars	Yes*	No*
1	Whether the Listed Entity has issued any partly paid up shares?		No
2	Whether the Listed Entity has issued any Convertible Securities or Warrants?		No
3	Whether the Listed Entity has any shares against which depository receipts are issued?		No
4	Whether the Listed Entity has any shares in locked-in?		No
5	Whether any shares held by promoters are pledge or otherwise encumbered?		No
6	Whether Company has equity shares with differential voting rights?		No
7	Whether Listed Entity has any significant beneficial owner?		No

NOTE: Post merger shareholding pattern is not applicable as the company will be merged with Future Enterprises Limited

* If the Listed Entity selects the option 'No' for the questions above, the columns for the partly paid up shares, Outstanding Convertible Securities/Warrants, depository receipts, locked-in shares, No of shares pledged or otherwise encumbered by promoters, as applicable, shall not be displayed at the time of dissemination on the Stock Exchange website. Also wherever there is 'No' declared by Listed Entity in above table the values will be considered as 'Zero' by default on submission of the format of holding of specified securities.



For Syntex Trading and Agency Private Limited.

Donachetru

Director/Authorised Signatory

SYNTEX TRADING & AGENCY PRIVATE LIMITED

Table 1 - Summary Statement holding of specified securities

Category	Category of shareholder	Number of shares/units	No. of fully paid up equity shares held	No. of fully paid up equity shares held	No. of shares underlien & Depository Receipts	Total nos. shares held	Shareholding as a % of total no. of shares (in column no. 6) (to be taken as per SCRR, 1957)	Number of Voting Rights held in each class of securities			No. of Shares Underlying Outstanding convertible securities (including Warrants)	Shareholding as a % assuming full conversion of convertible securities (at a percentage of diluted share capital) (where applicable)	Number of Locked in shares		Number of shares pledged or otherwise encumbered		Number of equity shares held in dematerialised form	
								No. of Voting Rights					Total as a % of (100-3)	No. (B)	As a % of total shares (100)	No. (D)		As a % of total shares (100)
								Class no. 1	Class no. 2	Total								
(1)	(2)	(3)	(4)	(5)	(6)	(7)	(8)	(9)			(10)	(11)	(12)	(13)	(14)	(15)		
(A)	Promoter & Promoter Group	3	2000	0	0	2003	200.00%	10000	0	10000	0	200.00%	0	0	0	0	0	
(B)	Public	0	0	0	0	0	0.00%	0	0	0	0.00%	0	0	0	0	0	0	
(C)	Non Promoter - Non Public	0	0	0	0	0	0.00%	0	0	0	0.00%	0	0	0	0	0	0	
(D)	Share Underlying DRs	0	0	0	0	0	0.00%	0	0	0	0.00%	0	0	0	0	0	0	
(E)	Shares held by Employee Trust	0	0	0	0	0	0.00%	0	0	0	0.00%	0	0	0	0	0	0	
Total		3	2000	0	0	2003	200.00%	10000	0	10000	0	200.00%	0	0	0	0	0	

FOR SYNTEX TRADING & AGENCY PRIVATE LIMITED:

DIRECTOR

For Syntex Trading and Agency Private Limited.



Donna Peterson
Director/Authorised Signatory

SYNTAX TRADING & AGENCY PRIVATE LIMITED

Table 8 - Statement showing shareholding pattern of the Promoter and Promoter Group

Category & Name of the Shareholder	No. of Shares Held	No. of fully paid up equity shares held	Rights paid-up equity shares held	No. of shares underlying Depository Receipts	Total nos. shares held	Shareholding % calculated as per SCSP, 2017 As a % of (A+B+C)	Number of Voting Rights held in each class of securities			No. of Shares Underlying Outstanding convertible Securities (Including Warrants)	Shareholding, as a % assuming full conversion of convertible securities (as a percentage of diluted share capital)	Number of Locked in Shares		Number of Shares pledged or otherwise encumbered**		Number of equity shares held in dematerialized form	
							No. of Voting Rights					Total as a % of (A+B+C)	No. (a)	As a % of total Shares held (b)	No. (x)		As a % of total Shares held (y)
							Class as per X	Class as per Y	Total								
(I)	(II)	(III)	(IV)	(V)	(VI) = (II)+(III)+(IV)+(V)	(VII) = (VI) X % of (A+B+C)	(VIII)			(IX) = (VII) X % of (A+B+C)	(X)		(XI)				
1. Indian																	
(a) Individuals / Hindu Undivided Family																	
Chandru Prakash Kothariwal	1	1	0	0	1	0.0100	1	0	1	0.0100	0	0.0000	0	0.0000	0	0.0000	0
Dhresh Maheshwari	1	1	0	0	1	0.0100	1	0	1	0.0100	0	0.0000	0	0.0000	0	0.0000	0
Sanjay Sampat Kulkarni	1	1	0	0	1	0.0100	1	0	1	0.0100	0	0.0000	0	0.0000	0	0.0000	0
Sanjay Subramanian Tanna	1	1	0	0	1	0.0100	1	0	1	0.0100	0	0.0000	0	0.0000	0	0.0000	0
Srinivasa Murthy Sankar	1	1	0	0	1	0.0100	1	0	1	0.0100	0	0.0000	0	0.0000	0	0.0000	0
Vinod Chitave	1	1	0	0	1	0.0100	1	0	1	0.0100	0	0.0000	0	0.0000	0	0.0000	0
(b) Central Government / State Government (S)																	
(c) Financial Institutions / Banks																	
(d) Any Other (Specify)																	
Bodhis Corporate	1	9994	0	0	9994	99.9900	9994	0	9994	99.9900	0.0000	99.9900	0	0.0000	0	0.0000	0
Punjabkanya India Limited	1	9994	0	0	9994	99.9900	9994	0	9994	99.9900	0	99.9900	0	0.0000	0	0.0000	0
Sub Total (A) (I)	7	10000	0	0	10000	100.0000	10000	0	10000	100.0000	0	100.0000	0	0.0000	0	0.0000	0
2. Foreign																	
(a) Individuals (Non-Resident Individuals / Foreign Individual)																	
(b) Government																	
(c) Institutions																	
(d) Foreign Portfolio Investor																	
(e) Any Other (Specify)																	
Sub Total (B) (I)	0	0	0	0	0	0.0000	0	0	0	0.0000	0	0.0000	0	0.0000	0	0.0000	0
Total Shareholding Of Promoter And Promoter Group (A+ B) (I)+(II)	7	10000	0	0	10000	100.0000	10000	0	10000	100.0000	0	100.0000	0	0.0000	0	0.0000	0

Details of Shares which remain unallotted may be given here along with details such as number of shareholders, outstanding shares held is given/financial expense amount, voting rights which are loaned etc.

Note:

(1) FOM will not be displayed on website of Stock Exchange(s).

(2) The term 'Encumbrance' has the same meaning as assigned under regulation 2(2) of SEBI (Substantial Acquisition of Shares and Takeover) Regulations, 2011.



For Syntax Trading and Agency Private Limited.

Dooreh Khan

Director/Authorised Signatory

Table 3: Statement showing the holding pattern of the Public shareholder

(A)	Category & Name of the shareholder	No. of shares held	No. of fully paid up equity shares held	Fully paid up equity shares held	No. of shares underlying Depository Receipts	Total nos. shares held	Shareholding % (as per SCRR, 1957) As a % of (B+C+D)	Number of Voting Rights held for each class of securities			No. of Shares Underlying Outstanding Convertible Securities (including Warrants)	Shareholding, as a % including full conversion of convertible securities and exercise of all shares (including Warrants)	Number of Locked in shares		Number of shares pledged or otherwise encumbered		Number of shares that are held in dematerialized form	
								No. of Voting Rights					Total	No. (A)	As a % of total shares held (B)	No. (E)		As a % of total shares held (D)
								Class No. (1)	Class No. (2)	Total								
	(B)	(C)	(D)	(E)	(F)	(G)	(H)	(I)	(J)	(K)	(L)	(M)	(N)	(O)				
1	Individuals																	
1A	M/s. J.P. Associates	1	1	1	1	1	0.000	1	0	0	0.000	1	0.000	1	0.000	0.000	0.000	0
1B	M/s. J.P. Associates	1	1	1	1	1	0.000	1	0	0	0.000	1	0.000	1	0.000	0.000	0.000	0
1C	M/s. J.P. Associates	1	1	1	1	1	0.000	1	0	0	0.000	1	0.000	1	0.000	0.000	0.000	0
1D	M/s. J.P. Associates	1	1	1	1	1	0.000	1	0	0	0.000	1	0.000	1	0.000	0.000	0.000	0
1E	M/s. J.P. Associates	1	1	1	1	1	0.000	1	0	0	0.000	1	0.000	1	0.000	0.000	0.000	0
1F	M/s. J.P. Associates	1	1	1	1	1	0.000	1	0	0	0.000	1	0.000	1	0.000	0.000	0.000	0
1G	M/s. J.P. Associates	1	1	1	1	1	0.000	1	0	0	0.000	1	0.000	1	0.000	0.000	0.000	0
1H	M/s. J.P. Associates	1	1	1	1	1	0.000	1	0	0	0.000	1	0.000	1	0.000	0.000	0.000	0
1I	M/s. J.P. Associates	1	1	1	1	1	0.000	1	0	0	0.000	1	0.000	1	0.000	0.000	0.000	0
1J	M/s. J.P. Associates	1	1	1	1	1	0.000	1	0	0	0.000	1	0.000	1	0.000	0.000	0.000	0
1K	M/s. J.P. Associates	1	1	1	1	1	0.000	1	0	0	0.000	1	0.000	1	0.000	0.000	0.000	0
1L	M/s. J.P. Associates	1	1	1	1	1	0.000	1	0	0	0.000	1	0.000	1	0.000	0.000	0.000	0
1M	M/s. J.P. Associates	1	1	1	1	1	0.000	1	0	0	0.000	1	0.000	1	0.000	0.000	0.000	0
1N	M/s. J.P. Associates	1	1	1	1	1	0.000	1	0	0	0.000	1	0.000	1	0.000	0.000	0.000	0
1O	M/s. J.P. Associates	1	1	1	1	1	0.000	1	0	0	0.000	1	0.000	1	0.000	0.000	0.000	0
1P	M/s. J.P. Associates	1	1	1	1	1	0.000	1	0	0	0.000	1	0.000	1	0.000	0.000	0.000	0
1Q	M/s. J.P. Associates	1	1	1	1	1	0.000	1	0	0	0.000	1	0.000	1	0.000	0.000	0.000	0
1R	M/s. J.P. Associates	1	1	1	1	1	0.000	1	0	0	0.000	1	0.000	1	0.000	0.000	0.000	0
1S	M/s. J.P. Associates	1	1	1	1	1	0.000	1	0	0	0.000	1	0.000	1	0.000	0.000	0.000	0
1T	M/s. J.P. Associates	1	1	1	1	1	0.000	1	0	0	0.000	1	0.000	1	0.000	0.000	0.000	0
1U	M/s. J.P. Associates	1	1	1	1	1	0.000	1	0	0	0.000	1	0.000	1	0.000	0.000	0.000	0
1V	M/s. J.P. Associates	1	1	1	1	1	0.000	1	0	0	0.000	1	0.000	1	0.000	0.000	0.000	0
1W	M/s. J.P. Associates	1	1	1	1	1	0.000	1	0	0	0.000	1	0.000	1	0.000	0.000	0.000	0
1X	M/s. J.P. Associates	1	1	1	1	1	0.000	1	0	0	0.000	1	0.000	1	0.000	0.000	0.000	0
1Y	M/s. J.P. Associates	1	1	1	1	1	0.000	1	0	0	0.000	1	0.000	1	0.000	0.000	0.000	0
1Z	M/s. J.P. Associates	1	1	1	1	1	0.000	1	0	0	0.000	1	0.000	1	0.000	0.000	0.000	0
2	Corporate Bodies																	
2A	M/s. J.P. Associates	1	1	1	1	1	0.000	1	0	0	0.000	1	0.000	1	0.000	0.000	0.000	0
2B	M/s. J.P. Associates	1	1	1	1	1	0.000	1	0	0	0.000	1	0.000	1	0.000	0.000	0.000	0
2C	M/s. J.P. Associates	1	1	1	1	1	0.000	1	0	0	0.000	1	0.000	1	0.000	0.000	0.000	0
2D	M/s. J.P. Associates	1	1	1	1	1	0.000	1	0	0	0.000	1	0.000	1	0.000	0.000	0.000	0
2E	M/s. J.P. Associates	1	1	1	1	1	0.000	1	0	0	0.000	1	0.000	1	0.000	0.000	0.000	0
2F	M/s. J.P. Associates	1	1	1	1	1	0.000	1	0	0	0.000	1	0.000	1	0.000	0.000	0.000	0
2G	M/s. J.P. Associates	1	1	1	1	1	0.000	1	0	0	0.000	1	0.000	1	0.000	0.000	0.000	0
2H	M/s. J.P. Associates	1	1	1	1	1	0.000	1	0	0	0.000	1	0.000	1	0.000	0.000	0.000	0
2I	M/s. J.P. Associates	1	1	1	1	1	0.000	1	0	0	0.000	1	0.000	1	0.000	0.000	0.000	0
2J	M/s. J.P. Associates	1	1	1	1	1	0.000	1	0	0	0.000	1	0.000	1	0.000	0.000	0.000	0
2K	M/s. J.P. Associates	1	1	1	1	1	0.000	1	0	0	0.000	1	0.000	1	0.000	0.000	0.000	0
2L	M/s. J.P. Associates	1	1	1	1	1	0.000	1	0	0	0.000	1	0.000	1	0.000	0.000	0.000	0
2M	M/s. J.P. Associates	1	1	1	1	1	0.000	1	0	0	0.000	1	0.000	1	0.000	0.000	0.000	0
2N	M/s. J.P. Associates	1	1	1	1	1	0.000	1	0	0	0.000	1	0.000	1	0.000	0.000	0.000	0
2O	M/s. J.P. Associates	1	1	1	1	1	0.000	1	0	0	0.000	1	0.000	1	0.000	0.000	0.000	0
2P	M/s. J.P. Associates	1	1	1	1	1	0.000	1	0	0	0.000	1	0.000	1	0.000	0.000	0.000	0
2Q	M/s. J.P. Associates	1	1	1	1	1	0.000	1	0	0	0.000	1	0.000	1	0.000	0.000	0.000	0
2R	M/s. J.P. Associates	1	1	1	1	1	0.000	1	0	0	0.000	1	0.000	1	0.000	0.000	0.000	0
2S	M/s. J.P. Associates	1	1	1	1	1	0.000	1	0	0	0.000	1	0.000	1	0.000	0.000	0.000	0
2T	M/s. J.P. Associates	1	1	1	1	1	0.000	1	0	0	0.000	1	0.000	1	0.000	0.000	0.000	0
2U	M/s. J.P. Associates	1	1	1	1	1	0.000	1	0	0	0.000	1	0.000	1	0.000	0.000	0.000	0
2V	M/s. J.P. Associates	1	1	1	1	1	0.000	1	0	0	0.000	1	0.000	1	0.000	0.000	0.000	0
2W	M/s. J.P. Associates	1	1	1	1	1	0.000	1	0	0	0.000	1	0.000	1	0.000	0.000	0.000	0
2X	M/s. J.P. Associates	1	1	1	1	1	0.000	1	0	0	0.000	1	0.000	1	0.000	0.000	0.000	0
2Y	M/s. J.P. Associates	1	1	1	1	1	0.000	1	0	0	0.000	1	0.000	1	0.000	0.000	0.000	0
2Z	M/s. J.P. Associates	1	1	1	1	1	0.000	1	0	0	0.000	1	0.000	1	0.000	0.000	0.000	0
3	Government Bodies																	
3A	M/s. J.P. Associates	1	1	1	1	1	0.000	1	0	0	0.000	1	0.000	1	0.000	0.000	0.000	0
3B	M/s. J.P. Associates	1	1	1	1	1	0.000	1	0	0	0.000	1	0.000	1	0.000	0.000	0.000	0
3C	M/s. J.P. Associates	1	1	1	1	1	0.000	1	0	0	0.000	1	0.000	1	0.000	0.000	0.000	0
3D	M/s. J.P. Associates	1	1	1	1	1	0.000	1	0	0	0.000	1	0.000	1	0.000	0.000	0.000	0
3E	M/s. J.P. Associates	1	1	1	1	1	0.000	1	0	0	0.000	1	0.000	1	0.000	0.000	0.000	0
3F	M/s. J.P. Associates	1	1	1	1	1	0.000	1	0	0	0.000	1	0.000	1	0.000	0.000	0.000	0
3G	M/s. J.P. Associates	1	1	1	1	1	0.000	1	0	0	0.000	1	0.000	1	0.000	0.000	0.000	0
3H	M/s. J.P. Associates	1	1	1	1	1	0.000	1	0	0	0.000	1	0.000	1	0.000	0.000	0.000	0
3I	M/s. J.P. Associates	1	1	1	1	1	0.000	1	0	0	0.000	1	0.000	1	0.000	0.000	0.000	0
3J	M/s. J.P. Associates	1	1	1	1	1	0.000	1	0	0	0.000	1	0.000	1	0.000	0.000	0.000	0
3K	M/s. J.P. Associates	1	1	1	1	1	0.000	1	0	0	0.000	1	0.000	1	0.000	0.000	0.000	0
3L	M/s. J.P. Associates	1	1	1	1	1	0.000	1	0	0	0.000	1	0.000	1	0.000	0.000	0.000	0
3M	M/s. J.P. Associates	1	1	1	1	1	0.000	1	0	0	0.000	1	0.000	1	0.000	0.000	0.000	0
3N	M/s. J.P. Associates	1	1	1	1	1	0.000	1	0	0	0.000	1	0.000	1	0.000	0.000	0.000	0
3O	M/s. J.P. Associates	1	1	1	1	1	0.000	1	0	0	0.000	1	0.000	1	0.000	0.000	0.000	0
3P	M/s. J.P. Associates	1	1	1	1	1	0.000	1	0	0	0.000							

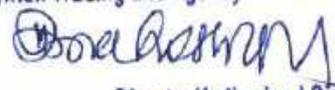
SYNTAX TRADING & AGENCY PRIVATE LIMITED

Table IV - Statement showing shareholding pattern of the Non Promoter- Non Public Shareholder

Category & Name of the shareholders	Nos. of shareholders	No. of fully paid up shares held	Partly paid up equity shares held	No. of shares underlying Depository Receipts	Total nos. shares held	Shareholding % (calculated as per SEBI, 1957 As a % of (A+B+C))	Number of Voting Rights held in each class of securities			No. of Shares Underlying Outstanding convertible securities (including Warrants)	Shareholding, as a % (assuming full conversion of convertible securities) as a percentage of stated share capital (A+D)	Number of Locked In shares		Number of Shares pledged or otherwise encumbered		Number of equity shares held in dematerialized form	
							No. of Voting Rights					Total as a % of (A+B+C)	No. (A)	As a % of total shares held (B)	No. (A)		As a % of total Shares held (B)
							Class eg. E	Class eg. F	Total								
(1)	(2)	(3)	(4)	(5)	(6) = (3)+(4)+(5)	(7) As a % of (A+B+C)	(8)			(9)	(10) = (8)+(9)	(11)	(12)	(13)	(14)	(15)	
1. Custodian/DR Holder	0	0	0	0	0	0	0	0	0	0	0	0	0	0	0	0	
Employee Benefit Trust (under SEBI (Share based Employee Benefit) Regulations, 2006)	0	0	0	0	0	0.0000	0	0	0	0	0	0	0	0	0	0	
Total Non-Promoter- Non Public Shareholding (C)-(1)+(2)+(3)	0	0	0	0	0	0	0	0	0	0	0	0	0	0	0	0	

Note:
 (1) PAN would not be displayed on website of Stock Exchange(s).
 (2) The above format needs to disclose name of all holders holding more than 1% of total number of shares.
 (3) Where the information pertaining to Depository Receipts, the same may be disclosed in the respective columns to the extent information available and the balance to be disclosed as held by custodian.



For Syntax Trading and Agency Private Limited.

 Director/Authorised Signatory

Sr. No.	Details of the SBO				Details of the registered owner				Details of holding/ exercise of right of the SBO in the					Date of creation / acquisition of significant beneficial interest
	Name	Passport No. in case of a foreign national	Nationality	Nationality (Applicable in case of Any other is selected)	Name	Passport No. in case of a foreign national	Nationality	Nationality (Applicable in case of Any other is selected)	Whether by virtue of:					
									Shares	Voting rights	Rights on distributable dividend or any other distribution	Exercise of control	Exercise of significant influence	
1	Kishore Biyani		Indian				Indian		0			No	Yes	29/08/2020



For Syntex Trading and Agency Private Limited.

(Handwritten Signature)

Director/Authorised Signatory

Pre-Merger Shareholding Pattern

Shareholding Pattern under Regulation 31 of SEBI (Listing Obligations and Disclosure Requirements) Regulations, 2015		
1	Name of Listed Entity: SYNTEX TRADING & AGENCY PRIVATE LIMITED	
2	Scrip Code/Name of Scrip/Class of Security: Preference Equity shares	
3	Share Holding Pattern Filed under: Reg. 31(1)(a)/Reg. 31(1)(b)/Reg.31(1)(c)	
a.	If under 31(1)(b) then indicate the report for Quarter ending	29-Aug-20
b.	If under 31(1)(c) then indicate date of allotment/extinguishment	
4	Declaration: The Listed entity is required to submit the following declaration to the extent of submission of information:-	

Sl. No.	Particulars	Yes*	No*
1	Whether the Listed Entity has issued any partly paid up shares?		No
2	Whether the Listed Entity has issued any Convertible Securities or Warrants?		No
3	Whether the Listed Entity has any shares against which depository receipts are issued?		No
4	Whether the Listed Entity has any shares in locked-in?		No
5	Whether any shares held by promoters are pledge or otherwise encumbered?		No
6	Whether Company has preference shares with differential voting rights?		No
7	Whether Listed Entity has any significant beneficial owner?		No

NOTE: Post merger shareholding pattern is not applicable as the company will be merged with Future Enterprises Limited

* If the Listed Entity selects the option 'No' for the questions above, the columns for the partly paid up shares, Outstanding Convertible Securities/Warrants, depository receipts, locked-in shares, No of shares pledged or otherwise encumbered by promoters, as applicable, shall not be displayed at the time of dissemination on the Stock Exchange website. Also wherever there is 'No' declared by Listed Entity in above table the values will be considered as 'Zero' by default on submission of the format of holding of specified securities.

For SYNTEX TRADING & AGENCY PRIVATE LIMITED

Authorised Signatory



SYNTEX TRADING & AGENCY PRIVATE LIMITED

Table I - Summary Statement holding of specified securities

Category	Category of shareholder	Number of shareholders	No. of fully paid up preference shares held	No. of Partly paid-up preference shares held	No. of shares underlying Depository Receipts	Total nos. shares held	Shareholding as a % of total no. of shares (calculated as per SCRR, 1957)	Number of Voting Rights held in each class of securities				No. of Shares Underlying Outstanding convertible securities (including Warrants)	Shareholding as a % assuming full conversion of convertible securities (as a percentage of diluted share capital)	Number of Locked in shares		Number of Shares pledged or otherwise encumbered		Number of preference shares held in dematerialised form
								No of Voting Rights			Total as a % of (A+B+C)			No. (a)	As a % of total Shares held(b)	No. (a)	As a % of total Shares held(b)	
								Class eg: X	Class eg: y	Total								
(I)	(II)	(III)	(IV)	(V)	(VI)	(VII) = (IV)+(V)+ (VI)	(VIII)As a % of (A+B+C2)	(IX)				(X)	(XI)= (VII)+(X) As a % of (A+B+C2)	(XII)		(XIII)		(XIV)
(A)	Promoter & Promoter Group	0	0	0	0	0	0.0000	0	0	0	0.0000	0	0.0000	0	0.0000	0	0.0000	0
(B)	Public	2	6574537	0	0	6574537	100.0000	6574537	0	6574537	100.0000	0	100.0000	0	0.0000	0	0.0000	0
(C)	Non Promoter - Non Public	0	0	0	0	0	0.0000	0	0	0	0.0000	0	0.0000	0	0.0000	0	0.0000	0
(C1)	Shares Underlying DRs	0	0	0	0	0	0.0000	0	0	0	0.0000	0	0.0000	0	0.0000	0	0.0000	0
(C2)	Shares Held By Employee Trust	0	0	0	0	0	0.0000	0	0	0	0.0000	0	0.0000	0	0.0000	0	0.0000	0
	Total	2	6574537	0	0	6574537	100.0000	6574537	0	6574537	100.00	0	100.0000	0	0.0000	0	0.0000	0

For SYNTEX TRADING & AGENCY PRIVATE LIMITED

Authorized Signatory



SYNTEX TRADING & AGENCY PRIVATE LIMITED

Table II - Statement showing shareholding pattern of the Promoter and Promoter Group

	Category & Name of the shareholders	Nos. of shareholders	No. of fully paid up preference shares held	Partly paid-up preference shares held	No. of shares underlying Depository Receipts	Total nos. shares held	Shareholding % calculated as per SCRR, 1957 As a % of (A+B+C2)	Number of Voting Rights held in each class of securities				No. of Shares Underlying Outstanding convertible securities (including Warrants)	Shareholding, as a % assuming full conversion of convertible securities (as a percentage of diluted share capital)	Number of Locked in shares		Number of Shares pledged or otherwise encumbered**		Number of preference shares held in dematerialised form
								No of Voting Rights			Total as a % of (A+B+C)			No. (a)	As a % of total Shares held(b)	No. (a)	As a % of total Shares held (b)	
								Class eg: X	Class eg: y	Total								
	(I)	(III)	(IV)	(V)	(VI)	(VII) = (IV)+(V)+(VI)	(VIII) As a % of (A+B+C2)	(IX)				(X)	(XI)= (VII)+(X) As a % of (A+B+C2)	(XII)		(XIII)		(XIV)
1	Indian																	
(a)	Individuals / Hindu Undivided Family	0	0	0	0	0	0.0000	0	0	0	0.0000	0	0.0000	0	-	0	0.0000	0
		0	0	0	0	0	0.0000	0	0	0	0.0000	0	0.0000	0	0.0000	0	0.0000	0
		0	0	0	0	0	0.0000	0	0	0	0.0000	0	0.0000	0	0.0000	0	0.0000	0
		0	0	0	0	0	0.0000	0	0	0	0.0000	0	0.0000	0	0.0000	0	0.0000	0
		0	0	0	0	0	0.0000	0	0	0	0.0000	0	0.0000	0	0.0000	0	0.0000	0
		0	0	0	0	0	0.0000	0	0	0	0.0000	0	0.0000	0	0.0000	0	0.0000	0
(b)	Central Government / State Government(s)	0	0	0	0	0	0.0000	0	0	0	0.0000	0	0.0000	0	0.0000	0	0.0000	0
(c)	Financial Institutions / Banks	0	0	0	0	0	0.0000	0	0	0	0.0000	0	0.0000	0	0.0000	0	0.0000	0
(d)	Any Other (Specify)																	
	Bodies Corporate	0	0	0	0	0	0.0000	0	0	0	0.0000	0.0000	0.0000	0	0.0000	0	0.0000	0
		0	0	0	0	0	0.0000	0	0	0	0.0000	0	0.0000	0	0.0000	0	0.0000	0
	Sub Total (A)(1)	0	0	0	0	0	0.0000	0	0	0	0.0000	0	0.0000	0	0.0000	0	0.0000	0
2	Foreign																	
(a)	Individuals (Non-Resident Individuals / Foreign Individuals)	0	0	0	0	0	0.0000	0	0	0	0.0000	0	0.0000	0	0.0000	0	0.0000	0
(b)	Government	0	0	0	0	0	0.0000	0	0	0	0.0000	0	0.0000	0	0.0000	0	0.0000	0
(c)	Institutions	0	0	0	0	0	0.0000	0	0	0	0.0000	0	0.0000	0	0.0000	0	0.0000	0
(d)	Foreign Portfolio Investor	0	0	0	0	0	0.0000	0	0	0	0.0000	0	0.0000	0	0.0000	0	0.0000	0
(e)	Any Other (Specify)	0	0	0	0	0	0.0000	0	0	0	0.0000	0	0.0000	0	0.0000	0	0.0000	0
	Sub Total (A)(2)	0	0	0	0	0	0.0000	0	0	0	0.0000	0	0.0000	0	0.0000	0	0.0000	0
	Total Shareholding Of Promoter And Promoter Group (A)= (A)(1)+(A)(2)	0	0	0	0	0	0.0000	0	0	0	0.0000	0	0.0000	0	0.0000	0	0.0000	0

Details of Shares which remain unclaimed may be given hear along with details such as number of shareholders, outstanding shares held in demat/unclaimed suspense account, voting rights which are frozen etc.

Note:
 (1) PAN would not be displayed on website of Stock Exchange(s).
 (2) The term 'Encumbrance' has the same meaning as assigned under regulation 28(3) of SEBI (Substantial Acquisition of Shares and Takeovers) Regulations, 2011.

For SYNTEX TRADING & AGENCY PRIVATE LIMITED

Authorised Signatory



Table III - Statement showing shareholding pattern of the Public shareholder																		
Sl.No.	Category & Name of the shareholders	Nos. of shareholders	No. of fully paid up preference shares held	Partly paid-up preference shares held	No. of shares underlying Depository Receipts	Total nos. shares held	Shareholding % calculated as per SCRR, 1957 As a % of (A+B+C2)	Number of Voting Rights held in each class of securities			No. of Shares Underlying convertible securities (including Warrants)	Shareholding, as a % assuming full conversion of convertible securities (as a percentage of diluted share capital)	Number of Locked in shares		Number of Shares pledged or otherwise encumbered		Number of preference shares held in dematerialised form	
								No of Voting Rights					Total as a % of (A+B+C)	No. (a)	As a % of total Shares held (b)	No. (a)		As a % of total Shares held(b)
								Class eg: X	Class eg: y	Total								
	(I)	(III)	(IV)	(V)	(VI)	(VII) = (IV)+(V)+(VI)	(VIII) As a % of (A+B+C2)	(IX)			(X)	(XI) = (VII)+(X) As a % of (A+B+C2)	(XII)		(XIII)		(XIV)	
1	Institutions																	
(a)	Mutual Fund	0	0	0	0	0	0.000	0	0	0	0.000	0	0.000	0	0.000	NA	NA	0
(b)	Venture Capital Funds	0	0	0	0	0	0.000	0	0	0	0.000	0	0.000	0	0.000	NA	NA	0
(c)	Alternate Investment Funds	0	0	0	0	0	0.000	0	0	0	0.000	0	0.000	0	0.000	NA	NA	0
(d)	Foreign Venture Capital Investors	0	0	0	0	0	0.000	0	0	0	0.000	0	0.000	0	0.000	NA	NA	0
(e)	Foreign Portfolio Investor	0	0	0	0	0	0.000	0	0	0	0.000	0	0.000	0	0.000	NA	NA	0
(f)	Financial Institutions / Banks	0	0	0	0	0	0.000	0	0	0	0.000	0	0.000	0	0.000	NA	NA	0
(g)	Insurance Companies	0	0	0	0	0	0.000	0	0	0	0.000	0	0.000	0	0.000	NA	NA	0
(h)	Provident Funds/ Pension Funds	0	0	0	0	0	0.000	0	0	0	0.000	0	0.000	0	0.000	NA	NA	0
(i)	Any Other (Specify)	0	0	0	0	0	0.000	0	0	0	0.000	0	0.000	0	0.000	NA	NA	0
	Sub Total (B)(1)	0	0	0	0	0	0.000	0	0	0	0.000	0	0.000	0	0.000	NA	NA	0
	Central Government/ State Government(s)/ President of India	0	0	0	0	0	0.000	0	0	0	0.000	0	0.000	0	0.000	NA	NA	0
	Sub Total (B)(2)	0	0	0	0	0	0.000	0	0	0	0.000	0	0.000	0	0.000	NA	NA	0
3	Non-institutions	0	0	0	0	0	0.000	0	0	0	0.000	0	0.000	0	0.000	NA	NA	0
(a)	Individuals	0	0	0	0	0	0.000	0	0	0	0.000	0	0.000	0	0.000	NA	NA	0
	i. Individual shareholders holding nominal share capital up to Rs. 2 lakhs.	0	0	0	0	0	0.000	0	0	0	0.000	0	0.000	0	0.000	NA	NA	0
	ii. Individual shareholders holding nominal share capital in excess of Rs. 2 lakhs.	0	0	0	0	0	0.000	0	0	0	0.000	0	0.000	0	0.000	NA	NA	0
(b)	NBFCs registered with RBI	0	0	0	0	0	0.000	0	0	0	0.000	0	0.000	0	0.000	NA	NA	0
(c)	Employee Trusts	0	0	0	0	0	0.000	0	0	0	0.000	0	0.000	0	0.000	NA	NA	0
(d)	Overseas Depositories(holding DRs) (balancing figure)	0	0	0	0	0	0.000	0	0	0	0.000	0	0.000	0	0.000	NA	NA	0
(e)	Any Other (Specify)	0	6574537	0	0	6574537	100.000	6574537	0	6574537	100.000	0	100.000	0	0.000	NA	NA	0
	Trusts	0	0	0	0	0	0.000	0	0	0	0.000	0	0.000	0	0.000	NA	NA	0
	Foreign Nationals	0	0	0	0	0	0.000	0	0	0	0.000	0	0.000	0	0.000	NA	NA	0
	Hindu Undivided Family	0	0	0	0	0	0.000	0	0	0	0.000	0	0.000	0	0.000	NA	NA	0
	Non Resident Indians (Non Repat)	0	0	0	0	0	0.000	0	0	0	0.000	0	0.000	0	0.000	NA	NA	0
	Non Resident Indians (Repat)	0	0	0	0	0	0.000	0	0	0	0.000	0	0.000	0	0.000	NA	NA	0
	Clearing Member	0	0	0	0	0	0.000	0	0	0	0.000	0	0.000	0	0.000	NA	NA	0
	Bodies Corporate	2	6574537	0	0	6574537	100.000	6574537	0	6574537	100.000	0	100.000	0	0.000	NA	NA	0
	Rivaaz Trade Ventures Private Limited		4769877			4769877	72.550	4769877		4769877	72.550	0	72.550	0	0.000	NA	NA	0
	Ojas Tradelease and Mall Management Private Limited		1804660			1804660	27.450	1804660		1804660	27.450	0	27.450	0	0.000	NA	NA	0
	Directors and Directors' Relatives	0	0	0	0	0	0.000	0	0	0	0.000	0	0.000	0	0.000	NA	NA	0
	Sub Total (B)(3)	0	6574537	0	0	6574537	100.000	6574537	0	6574537	100.000	0	100.000	0	0.000	NA	NA	0
	Total Public Shareholding (B)= (B)(1)+(B)(2)+(B)(3)	0	6574537	0	0	6574537	100.000	6574537	0	6574537	100.000	0	100.000	0	0.000	NA	NA	0

Details of the shareholders acting as persons in Concert including their Shareholding (No. and %):

Name of Public Shareholder	% holding
-	-

6574537

Details of Shares which remain unclaimed may be given hear along with details such as number of shareholders, outstanding shares held in demat/unclaimed suspense account, voting rights which are frozen etc.

No. of shareholders
0

Notes:

- PAN would not be displayed on website of Stock Exchange(s).
- The above format needs to be disclosed along with the name of following persons:Institutions/Non Institutions holding more than 1% of total number of shares
- W.r.t. the information pertaining to Depository Receipts, the same may be disclosed in the respective columns to the extent information available and the balance to be disclosed as held by custodian.

For SYNTAX TRADING & AGENCY PRIVATE LIMITED

Dona Hetharu

Authorised Signatory



SYNTEX TRADING & AGENCY PRIVATE LIMITED

Table IV - Statement showing shareholding pattern of the Non Promoter- Non Public shareholder

	Category & Name of the shareholders	Nos. of shareholders	No. of fully paid up preference shares held	Partly paid-up preference shares held	No. of shares underlying Depository Receipts	Total nos. shares held	Shareholding % calculated as per SCRR, 1957 As a % of (A+B+C2)	Number of Voting Rights held in each class of securities			No. of Shares Underlying Outstanding convertible securities (including Warrants)	Shareholding , as a % assuming full conversion of convertible securities (as a percentage of diluted share capital)	Number of Locked in shares		Number of Shares pledged or otherwise encumbered		Number of preference shares held in dematerialised form	
								No of Voting Rights					Total as a % of (A+B+C)	No. (a)	As a % of total Shares held(b)	No. (a)		As a % of total Shares held(b)
								Class eg: X	Class eg: y	Total								
	(i)	(iii)	(iv)	(v)	(vi)	(vii) = (iv)+(v)+(vi)	(viii) As a % of (A+B+C2)	(ix)			(x)	(xi)= (vii)+(x) As a % of (A+B+C2)	(xii)		(xiii)		(xiv)	
1	Custodian/DR Holder	0	0	0	0	0	0	0	0	0	0	0	0	0	0	0	0	0
2	Employee Benefit Trust (under SEBI (Share based Employee Benefit) Regulations, 2014)	0	0	0	0	0	0.0000	0	0	0	0	0	0	0	0	0	0	0
	Total Non-Promoter- Non Public Shareholding (C)= (C)(1)+(C)(2)	0	0	0	0	0	0	0	0	0	0	0	0	0	0	0	0	0

Note :

(1) PAN would not be displayed on website of Stock Exchange(s).

(2) The above format needs to disclose name of all holders holding more than 1% of total number of shares

(3) W.r.t. the information pertaining to Depository Receipts, the same may be disclosed in the respective columns to the extent information available and the balance to be disclosed as held by custodian.

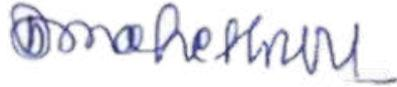
For SYNTEX TRADING & AGENCY PRIVATE LIMITED

Authorised Signatory



Sr. No.	Details of the SBO				Details of the registered owner				Details of holding/ exercise of right of the SBO in the reporting company, whether direct or indirect*:					Date of creation / acquisition of significant beneficial interest
	Name	Passport No. in case of a foreign national	Nationality	Nationality (Applicable in case of Any other is selected)	Name	Passport No. in case of a foreign national	Nationality	Nationality (Applicable in case of Any other is selected)	Whether by virtue of:					
									Shares	Voting rights	Rights on distributable dividend or any other distribution	Exercise of control	Exercise of significant influence	
1	Kishore Biyani		Indian				Indian		0			No	Yes	29/08/2020

For SYNTEX TRADING & AGENCY PRIVATE LIMITED



Authorised Signatory



Pre-Merger Shareholding Pattern

Shareholding Pattern under Regulation 31 of SEBI (Listing Obligations and Disclosure Requirements) Regulations, 2015		
1	Name of Entity: Taquito Lease Operators Private Limited	
2	Scrip Code/Name of Scrip/Class of Security: Equity shares	
3	Share Holding Pattern Filed under: Reg. 31(1)(a)/Reg. 31(1)(b)/Reg.31(1)(c)	
a.	If under 31(1)(b) then indicate the report for Quarter ending	29-Aug-20
b.	If under 31(1)(c) then indicate date of allotment/extinguishment	
4	Declaration: The Listed entity is required to submit the following declaration to the extent of submission of information:-	

Sl. No.	Particulars	Yes*	No*
1	Whether the Listed Entity has issued any partly paid up shares?		No
2	Whether the Listed Entity has issued any Convertible Securities or Warrants?		No
3	Whether the Listed Entity has any shares against which depository receipts are issued?		No
4	Whether the Listed Entity has any shares in locked-in?		No
5	Whether any shares held by promoters are pledge or otherwise encumbered?	Yes	
6	Whether Company has equity shares with differential voting rights?		No
7	Whether Listed Entity has any significant beneficial owner?		No

NOTE: Post merger shareholding pattern is not applicable as the company will be merged with Future Enterprises Limited

* If the Listed Entity selects the option 'No' for the questions above, the columns for the partly paid up shares, Outstanding Convertible Securities/Warrants, depository receipts, locked-in shares, No of shares pledged or otherwise encumbered by promoters, as applicable, shall not be displayed at the time of dissemination on the Stock Exchange website. Also wherever there is 'No' declared by Listed Entity in above table the values will be considered as 'Zero' by default on submission of the format of holding of specified securities.



For Taquito Lease Operators Private Limited.

Donahelhu

Director/Authorised Signatory

Taquito Lease Operators Private Limited

Table 1 - Summary Statement holding of securities

Category	Category of shareholder	Number of shares in	No. of fully paid up equity shares held	No. of partly paid-up equity shares held	No. of shares underlying Depository Receipts	Total no. shares held	Shareholding as a % of total no. of shares (calculated as per SCRR, 2017)	Number of Voting Rights held in each class of securities			No. of Shares Underlying Outstanding Convertible securities (including Warrants)	Shareholding as a % assuming full conversion of convertible securities (as a percentage of total share capital)	Number of locked in shares		Number of shares pledged or otherwise encumbered		Number of equity shares held in dematerialised form	
								No. of Voting Rights					Total as a % of (share)	No. (i)	As a % of total shares held (i)	No. (ii)		As a % of total shares held (ii)
								Class eq. 1	Class eq. 2	Total								
(I)	(II)	(III)	(IV)	(V)	(VI)	(VII) = (IV)+(V) + (VI)	(VIII) as a % of (share)(7)	(IX)			(X)	(XI)	(XII)	(XIII)	(XIV)			
(A)	Promoter & Promoter Group	1	110000000	0	0	110000000	100.00%	110000000	0	110000000	100.00%	0	0.00%	110000000	0	0.00%	110000000	
(A)	Public	6	0	0	0	0	0.00%	0	0	0.00%	0	0.00%	0	0.00%	0	0.00%	0	
(C)	Non Promoter - Non Public	0	0	0	0	0	0.00%	0	0	0.00%	0	0.00%	0	0.00%	0	0.00%	0	
(D)	Shares Underlying DRs	0	0	0	0	0	0.00%	0	0	0.00%	0	0.00%	0	0.00%	0	0.00%	0	
(E)	Shares Held By Employee Trust	0	0	0	0	0	0.00%	0	0	0.00%	0	0.00%	0	0.00%	0	0.00%	0	
	Total	7	110000000	0	0	110000000	100.00%	110000000	0	110000000	100.00%	0	0.00%	110000000	0	0.00%	110000000	



For Taquito Lease Operators Private Limited.

Doreeshwar
Director/Authorised Signatory

Taquito Lease Operators Private Limited

Table 1 - Statement showing shareholding pattern of the Promoter and Promoter Group

Category & Name of the shareholders	No. of shares held	No. of fully paid up equity shares held	Partly paid up equity shares held	No. of shares underlying Depository Receipts	Total nos. shares held	Shareholding % calculated as per SCRR, 2017 As a % of (A+B+C)	Number of Voting Rights held in each class of securities			No. of Shares Underlying Outstanding convertible securities (including Warrants)	Shareholding, as a % assuming full conversion of convertible securities (as a percentage of diluted share capital)	Number of locked in shares		Number of Shares pledged or otherwise encumbered ⁽¹⁾		Number of equity shares held in dematerialized form	
							No. of Voting Rights					Total as a % of (A+B+C)	No. (A)	As a % of total Shares held (B)	No. (A)		As a % of total Shares held (B)
							Class eq:1	Class eq:2	Total								
(I)	(II)	(III)	(IV)	(V)	(VI) = (II)+(III)+(IV)+(V)	(VII) As a % of (A+B+C)	(VIII)			(IX)	(X) = (IX)+(X)	(XI)	(XII)				
1. Indian																	
(a) Individuals / Hindu Undivided Family	0	0	0	0	0	0.0000	0	0	0	0.0000	0	0	0	0	0.0000	0	
Chandni Prakash Toshmal	1	1	0	0	1	0.0000	1	0	1	0.0000	0	0	0	0.0000	0	0.0000	
Dhresh Maheshwari	1	1	0	0	1	0.0000	1	0	1	0.0000	0	0	0	0.0000	0	0.0000	
Harjay Ram prasad Hathi	1	1	0	0	1	0.0000	1	0	1	0.0000	0	0	0	0.0000	0	0.0000	
Dinesh Manikandaa Ramo	1	1	0	0	1	0.0000	1	0	1	0.0000	0	0	0	0.0000	0	0.0000	
Vinodha Sureshbabu Ramani	1	1	0	0	1	0.0000	1	0	1	0.0000	0	0	0	0.0000	0	0.0000	
Vinod K Dheghe	1	1	0	0	1	0.0000	1	0	1	0.0000	0	0	0	0.0000	0	0.0000	
(b) Central Government / State Government(s)	0	0	0	0	0	0.0000	0	0	0	0.0000	0	0	0	0.0000	0	0.0000	
(c) Financial Institutions / Banks	0	0	0	0	0	0.0000	0	0	0	0.0000	0	0	0	0.0000	0	0.0000	
(d) Any Other (Specify)	0	0	0	0	0	0.0000	0	0	0	0.0000	0	0	0	0.0000	0	0.0000	
Bodhis Corporate	1	10999994	0	0	10999994	100.0000	10999994	0	10999994	100.0000	0.0000	100.0000	0	0.0000	100.0000	10999994	
Futura Asset India Limited	1	10999994	0	0	10999994	100.0000	10999994	0	10999994	100.0000	0	100.0000	0	0.0000	100.0000	10999994	
Sub Total (A)(1)	7	11000000	0	0	11000000	100.0000	11000000	0	11000000	100.0000	0	100.0000	0	0.0000	100.0000	11000000	
2. Foreign																	
(a) Individuals (Non-Resident Individuals / Foreign Individuals)	0	0	0	0	0	0.0000	0	0	0	0.0000	0	0	0	0.0000	0	0.0000	
(b) Government	0	0	0	0	0	0.0000	0	0	0	0.0000	0	0	0	0.0000	0	0.0000	
(c) Institutions	0	0	0	0	0	0.0000	0	0	0	0.0000	0	0	0	0.0000	0	0.0000	
(d) Foreign Portfolio Investor	0	0	0	0	0	0.0000	0	0	0	0.0000	0	0	0	0.0000	0	0.0000	
(e) Any Other (Specify)	0	0	0	0	0	0.0000	0	0	0	0.0000	0	0	0	0.0000	0	0.0000	
Sub Total (A)(2)	0	0	0	0	0	0.0000	0	0	0	0.0000	0	0	0	0.0000	0	0.0000	
Total Shareholding Of Promoter And Promoter Group (A)(1)+(A)(2)	7	11000000	0	0	11000000	100.0000	11000000	0	11000000	100.0000	0	100.0000	0	0.0000	100.0000	11000000	

Details of shares which remain restricted may be given here along with details such as number of shareholders, outstanding shares held in dematerialized form, suspension account, voting rights etc. If any.

Note:
 (1) PAN would not be displayed on website of stock exchange.
 (2) The term "disclosure" has the same meaning as assigned under regulation 7B(2) of SEBI (Substantial Acquisition of Shares and Takeovers) Regulations, 2011.



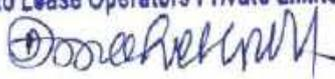
For Taquito Lease Operators Private Limited.

 Director/Authorised Signatory

Table II - Statement showing the holding pattern of the Issuer's securities

No.	Category & Name of the Shareholders	No. of Shareholders	No. of fully paid up equity shares held	Partly paid up equity shares held	No. of shares under lien or Depositor's Receipts	Total no. shares held	Shareholding % calculated as per SCRR, 2017 as % of (a-b-c-d)	Number of Voting Rights held in each class of securities			No. of Shares Underlying Outstanding E-convertible Securities (including Warrants)	Shareholding as a % assuming full conversion of convertible securities (as a percentage of share capital)	Number of Locked in shares		Number of Shares pledged or otherwise encumbered		Number of equity shares held in demerit held form
								No. of Voting Rights					No. (A)	As a % of total Shares held (A)	No. (B)	As a % of total Shares held (B)	
								Class No. 1	Class No. 2	Total							
			(A)	(B)	(C)	(D) = (A+B+C+D)	(E) = (D)/(a-b-c-d)	(F) = (E)/(100)	(G)	(H)	(I)	(J)	(K)	(L)	(M)		
0	Subtotals																
1	Minors/Trusts	0	0	0	0	0	0.000	0	0	0	0.000	0	0.000	0	0.000	0	
2	Central Government/State Government(s)/Provision of funds	0	0	0	0	0	0.000	0	0	0	0.000	0	0.000	0	0.000	0	
3	Financial Institutions	0	0	0	0	0	0.000	0	0	0	0.000	0	0.000	0	0.000	0	
4	Insurance Companies	0	0	0	0	0	0.000	0	0	0	0.000	0	0.000	0	0.000	0	
5	Foreign Venture Capital Investors	0	0	0	0	0	0.000	0	0	0	0.000	0	0.000	0	0.000	0	
6	Foreign Institutional Investors	0	0	0	0	0	0.000	0	0	0	0.000	0	0.000	0	0.000	0	
7	Foreign Portfolio Investors	0	0	0	0	0	0.000	0	0	0	0.000	0	0.000	0	0.000	0	
8	Foreign Venture Capital Investors	0	0	0	0	0	0.000	0	0	0	0.000	0	0.000	0	0.000	0	
9	Foreign Institutional Investors	0	0	0	0	0	0.000	0	0	0	0.000	0	0.000	0	0.000	0	
10	Foreign Portfolio Investors	0	0	0	0	0	0.000	0	0	0	0.000	0	0.000	0	0.000	0	
11	Foreign Venture Capital Investors	0	0	0	0	0	0.000	0	0	0	0.000	0	0.000	0	0.000	0	
12	Foreign Institutional Investors	0	0	0	0	0	0.000	0	0	0	0.000	0	0.000	0	0.000	0	
13	Foreign Portfolio Investors	0	0	0	0	0	0.000	0	0	0	0.000	0	0.000	0	0.000	0	
14	Foreign Venture Capital Investors	0	0	0	0	0	0.000	0	0	0	0.000	0	0.000	0	0.000	0	
15	Foreign Institutional Investors	0	0	0	0	0	0.000	0	0	0	0.000	0	0.000	0	0.000	0	
16	Foreign Portfolio Investors	0	0	0	0	0	0.000	0	0	0	0.000	0	0.000	0	0.000	0	
17	Foreign Venture Capital Investors	0	0	0	0	0	0.000	0	0	0	0.000	0	0.000	0	0.000	0	
18	Foreign Institutional Investors	0	0	0	0	0	0.000	0	0	0	0.000	0	0.000	0	0.000	0	
19	Foreign Portfolio Investors	0	0	0	0	0	0.000	0	0	0	0.000	0	0.000	0	0.000	0	
20	Foreign Venture Capital Investors	0	0	0	0	0	0.000	0	0	0	0.000	0	0.000	0	0.000	0	
21	Foreign Institutional Investors	0	0	0	0	0	0.000	0	0	0	0.000	0	0.000	0	0.000	0	
22	Foreign Portfolio Investors	0	0	0	0	0	0.000	0	0	0	0.000	0	0.000	0	0.000	0	
23	Foreign Venture Capital Investors	0	0	0	0	0	0.000	0	0	0	0.000	0	0.000	0	0.000	0	
24	Foreign Institutional Investors	0	0	0	0	0	0.000	0	0	0	0.000	0	0.000	0	0.000	0	
25	Foreign Portfolio Investors	0	0	0	0	0	0.000	0	0	0	0.000	0	0.000	0	0.000	0	
26	Foreign Venture Capital Investors	0	0	0	0	0	0.000	0	0	0	0.000	0	0.000	0	0.000	0	
27	Foreign Institutional Investors	0	0	0	0	0	0.000	0	0	0	0.000	0	0.000	0	0.000	0	
28	Foreign Portfolio Investors	0	0	0	0	0	0.000	0	0	0	0.000	0	0.000	0	0.000	0	
29	Foreign Venture Capital Investors	0	0	0	0	0	0.000	0	0	0	0.000	0	0.000	0	0.000	0	
30	Foreign Institutional Investors	0	0	0	0	0	0.000	0	0	0	0.000	0	0.000	0	0.000	0	
31	Foreign Portfolio Investors	0	0	0	0	0	0.000	0	0	0	0.000	0	0.000	0	0.000	0	
32	Foreign Venture Capital Investors	0	0	0	0	0	0.000	0	0	0	0.000	0	0.000	0	0.000	0	
33	Foreign Institutional Investors	0	0	0	0	0	0.000	0	0	0	0.000	0	0.000	0	0.000	0	
34	Foreign Portfolio Investors	0	0	0	0	0	0.000	0	0	0	0.000	0	0.000	0	0.000	0	
35	Foreign Venture Capital Investors	0	0	0	0	0	0.000	0	0	0	0.000	0	0.000	0	0.000	0	
36	Foreign Institutional Investors	0	0	0	0	0	0.000	0	0	0	0.000	0	0.000	0	0.000	0	
37	Foreign Portfolio Investors	0	0	0	0	0	0.000	0	0	0	0.000	0	0.000	0	0.000	0	
38	Foreign Venture Capital Investors	0	0	0	0	0	0.000	0	0	0	0.000	0	0.000	0	0.000	0	
39	Foreign Institutional Investors	0	0	0	0	0	0.000	0	0	0	0.000	0	0.000	0	0.000	0	
40	Foreign Portfolio Investors	0	0	0	0	0	0.000	0	0	0	0.000	0	0.000	0	0.000	0	
41	Foreign Venture Capital Investors	0	0	0	0	0	0.000	0	0	0	0.000	0	0.000	0	0.000	0	
42	Foreign Institutional Investors	0	0	0	0	0	0.000	0	0	0	0.000	0	0.000	0	0.000	0	
43	Foreign Portfolio Investors	0	0	0	0	0	0.000	0	0	0	0.000	0	0.000	0	0.000	0	
44	Foreign Venture Capital Investors	0	0	0	0	0	0.000	0	0	0	0.000	0	0.000	0	0.000	0	
45	Foreign Institutional Investors	0	0	0	0	0	0.000	0	0	0	0.000	0	0.000	0	0.000	0	
46	Foreign Portfolio Investors	0	0	0	0	0	0.000	0	0	0	0.000	0	0.000	0	0.000	0	
47	Foreign Venture Capital Investors	0	0	0	0	0	0.000	0	0	0	0.000	0	0.000	0	0.000	0	
48	Foreign Institutional Investors	0	0	0	0	0	0.000	0	0	0	0.000	0	0.000	0	0.000	0	
49	Foreign Portfolio Investors	0	0	0	0	0	0.000	0	0	0	0.000	0	0.000	0	0.000	0	
50	Foreign Venture Capital Investors	0	0	0	0	0	0.000	0	0	0	0.000	0	0.000	0	0.000	0	
51	Foreign Institutional Investors	0	0	0	0	0	0.000	0	0	0	0.000	0	0.000	0	0.000	0	
52	Foreign Portfolio Investors	0	0	0	0	0	0.000	0	0	0	0.000	0	0.000	0	0.000	0	
53	Foreign Venture Capital Investors	0	0	0	0	0	0.000	0	0	0	0.000	0	0.000	0	0.000	0	
54	Foreign Institutional Investors	0	0	0	0	0	0.000	0	0	0	0.000	0	0.000	0	0.000	0	
55	Foreign Portfolio Investors	0	0	0	0	0	0.000	0	0	0	0.000	0	0.000	0	0.000	0	
56	Foreign Venture Capital Investors	0	0	0	0	0	0.000	0	0	0	0.000	0	0.000	0	0.000	0	
57	Foreign Institutional Investors	0	0	0	0	0	0.000	0	0	0	0.000	0	0.000	0	0.000	0	
58	Foreign Portfolio Investors	0	0	0	0	0	0.000	0	0	0	0.000	0	0.000	0	0.000	0	
59	Foreign Venture Capital Investors	0	0	0	0	0	0.000	0	0	0	0.000	0	0.000	0	0.000	0	
60	Foreign Institutional Investors	0	0	0	0	0	0.000	0	0	0	0.000	0	0.000	0	0.000	0	
61	Foreign Portfolio Investors	0	0	0	0	0	0.000	0	0	0	0.000	0	0.000	0	0.000	0	
62	Foreign Venture Capital Investors	0	0	0	0	0	0.000	0	0	0	0.000	0	0.000	0	0.000	0	
63	Foreign Institutional Investors	0	0	0	0	0	0.000	0	0	0	0.000	0	0.000	0	0.000	0	
64	Foreign Portfolio Investors	0	0	0	0	0	0.000	0	0	0	0.000	0	0.000	0	0.000	0	
65	Foreign Venture Capital Investors	0	0	0	0	0	0.000	0	0	0	0.000	0	0.000	0	0.000	0	
66	Foreign Institutional Investors	0	0	0	0	0	0.000	0	0	0	0.000	0	0.000	0	0.000	0	
67	Foreign Portfolio Investors	0	0	0	0	0	0.000	0	0	0	0.000	0	0.000	0	0.000	0	
68	Foreign Venture Capital Investors	0	0	0	0	0	0.000	0	0	0	0.000	0	0.000	0	0.000	0	
69	Foreign Institutional Investors	0	0	0	0	0	0.000	0	0	0	0.000	0	0.000	0	0.000	0	
70	Foreign Portfolio Investors	0	0	0	0	0	0.000	0	0	0	0.000	0	0.000	0	0.000	0	
71	Foreign Venture Capital Investors	0	0	0	0	0	0.000	0	0	0	0.000	0	0.000	0	0.000	0	
72	Foreign Institutional Investors	0	0	0	0	0	0.000	0	0	0	0.000	0	0.000	0	0.000	0	
73	Foreign Portfolio Investors	0	0	0	0	0	0.000	0	0	0	0.000	0	0.000	0	0.000	0	
74	Foreign Venture Capital Investors	0	0	0	0	0	0.000	0	0	0	0.000	0	0.000	0	0.000	0	
75	Foreign Institutional Investors	0	0	0	0	0	0.000	0	0	0	0.000	0	0.000	0	0.000	0	
76	Foreign Portfolio Investors	0	0	0	0	0	0.000	0	0	0	0.000	0	0.000	0	0.000	0	
77	Foreign Venture Capital Investors	0	0	0	0	0	0.000	0	0	0	0.000	0	0.000	0	0.000	0	
78	Foreign Institutional Investors	0	0	0	0	0	0.000	0	0	0	0.000	0	0.000	0	0.000	0	
79	Foreign Portfolio Investors	0	0	0	0	0	0.000	0	0	0	0.000	0	0.000	0	0.000	0	
80	Foreign Venture Capital Investors	0	0	0	0	0	0.000	0	0	0	0.000	0	0.000	0	0.000	0	
81	Foreign Institutional Investors	0	0	0	0	0	0.000										

Taquito Lease Operators Private Limited

Table IV - Statement showing shareholding pattern of the Non Promoter- Non Public shareholder

Category & Name of the shareholders	Nos. of shares	No. of fully paid up equity shares held		No. of shares underlying Depository Receipts	Total nos. shares held	Shareholding % calculated as per SCRA, 1957 As a % of (A+B+C)	Number of Voting Rights held in each class of securities			No. of Shares Underlying Outstanding convertible securities (including Warrants)	Shareholding as a % assuming full conversion of convertible securities (as a percentage of diluted share capital)	Number of Locked in shares		Number of Shares pledged or otherwise encumbered		Number of equity shares held in dematerialised form			
		I	II				III	IV	V			VI	VII	VIII	IX		X	XI	XII
(1)	(II)	(III)	(IV)	(V)	(VI)	(VII) As a % of (A+B+C)	(IX)	(X)	(XI)	(XII) As a % of (A+B+C)	(XIII)	(XIV)	(XV)	(XVI)	(XVII)				
1. Custodian/Custodian	0	0	0	0	0	0	0	0	0	0	0	0	0	0	0	0			
2. Employee Benefit Trust (under SEBI (Share based Employee Benefit) Regulations, 2014)	0	0	0	0	0	0.0000	0	0	0	0	0	0	0	0	0	0			
3. Total Non-Promoter- Non Public Shareholding [(1)+(2)+(3)]	0	0	0	0	0	0	0	0	0	0	0	0	0	0	0	0			

Note :
 (1) PAN would not be displayed on website of stock exchange(s).
 (2) The above form needs to disclose name of all holders holding more than 1% of total number of shares.
 (3) W.r.t. the information pertaining to Depository Receipts, the same may be disclosed in the respective columns to the extent information available and the balance to be disclosed as held by custodian.



For Taquito Lease Operators Private Limited.
Doreehelwani
 Director/Authorised Signatory

Sr. No.	Details of the SBO				Details of the registered owner				Details of holding/ exercise of right of the SBO in the					Date of creation / acquisition of significant beneficial interest
	Name	Passport No. in case of a foreign national	Nationality	Nationality (Applicable in case of Any other is selected)	Name	Passport No. in case of a foreign national	Nationality	Nationality (Applicable in case of Any other is selected)	Whether by virtue of:					
									Shares	Voting rights	Rights on distributable dividend or any other distribution	Exercise of control	Exercise of significant influence	
1	Kishore Biyani		Indian				Indian		0			No	Yes	29/08/2020



For Taquito Lease Operators Private Limited.

Donahelw

Director/Authorised Signatory

Pre-Merger Shareholding Pattern

Shareholding Pattern under Regulation 31 of SEBI (Listing Obligations and Disclosure Requirements) Regulations, 2015		
1	Name of Entity: Unique Malls Private Limited	
2	Scrip Code/Name of Scrip/Class of Security: Equity Shares	
3	Share Holding Pattern Filed under: Reg. 31(1)(a)/Reg. 31(1)(b)/Reg.31(1)(c)	
a.	If under 31(1)(b) then indicate the report for Quarter ending	29-Aug-20
b.	If under 31(1)(c) then indicate date of allotment/extinguishment	
4	Declaration: The Listed entity is required to submit the following declaration to the extent of submission of information:-	

Sl. No.	Particulars	Yes*	No*
1	Whether the Listed Entity has issued any partly paid up shares?		No
2	Whether the Listed Entity has issued any Convertible Securities or Warrants?		No
3	Whether the Listed Entity has any shares against which depository receipts are issued?		No
4	Whether the Listed Entity has any shares in locked-in?		No
5	Whether any shares held by promoters are pledge or otherwise encumbered?		No
6	Whether Company has equity shares with differential voting rights?		No
7	Whether Listed Entity has any significant beneficial owner?		No

NOTE: Post merger shareholding pattern is not applicable as the company will be merged with Future Enterprises Limited

* If the Listed Entity selects the option 'No' for the questions above, the columns for the partly paid up shares, Outstanding Convertible Securities/Warrants, depository receipts, locked-in shares, No of shares pledged or otherwise encumbered by promoters, as applicable, shall not be displayed at the time of dissemination on the Stock Exchange website. Also wherever there is 'No' declared by Listed Entity in above table the values will be considered as 'Zero' by default on submission of the format of holding of specified securities.



For Unique Malls Private Limited

(Handwritten Signature)

Director/Authorised Signatory

Unique Malls Private Limited

Table 1 - Summary Statement holding of specified securities

Category	Category of shareholder	Number of shares/units	No. of fully paid up equity shares held	No. of Equity linked shares held	No. of shares underlying Depository Receipts	Total no. shares held	Stipulating as a % of total no. of shares (calculated as per SCRR, 1957)	Number of voting rights held in each class of securities			No. of shares underlying Outstanding convertible securities (including Warrants)	Stipulating as a % according to the articles of association (as a percentage of diluted share capital)	Number of Locked in shares		Number of Shares pledged or otherwise encumbered		Number of equity shares held in dematerialized form	
								No. of Voting Rights					Total as a % of (A+B+C)	No. (a)	As a % of total (Share held)(b)	No. (c)		As a % of total Shares held(d)
								Class eq. H	Class eq. J	Total								
(E)	(G)	(H)	(I)	(J)	(K)	(L) = (H)+(J)+(K)	(M) As a % of (A+B+C)	(N)			(O)	(P) = (Q)/(L) As a % of (A+B+C)	(R)	(S)	(T)	(U)	(V)	
(A)	Promoter & Promoter Group	7	303148	0	0	303148	303.0000	303236	0	303236	100.0000	0	100.0000	0	0.0000	0	0.0000	0
(B)	Public	0	0	0	0	0	0.0000	0	0	0.0000	0	0.0000	0	0.0000	0	0.0000	0	0.0000
(C)	Non Promoter - Non Public	0	0	0	0	0	0.0000	0	0	0.0000	0	0.0000	0	0.0000	0	0.0000	0	0.0000
(D)	Shares Underlying DRs	0	0	0	0	0	0.0000	0	0	0.0000	0	0.0000	0	0.0000	0	0.0000	0	0.0000
(F)	Shares Held by Employees Trust	0	0	0	0	0	0.0000	0	0	0.0000	0	0.0000	0	0.0000	0	0.0000	0	0.0000
	Total	7	303148	0	0	303148	303.0000	303236	0	303236	100.0000	0	100.0000	0	0.0000	0	0.0000	0



For Unique Malls Private Limited

Donna Behl

Director/Authorised Signatory

Unique Malls Private Limited

Table 1 - Statement showing shareholding pattern of the Promoter and Promoter Group

Category & Name of the shareholder	No. of shares held	No. of fully paid up equity shares held	Partly paid up equity shares held	No. of shares underlying Depository Receipts	Total nos. shares held	Shareholding % calculated as per SCRR, 1957 As a % of (A+B+C)	Number of Voting Rights held in each class of securities			No. of Shares Underlying Outstanding convertible securities (including Warrants)	Shareholding, as a % assuming full conversion of convertible securities (as a percentage of total share capital)	Number of Locked In shares		Number of Shares pledged or otherwise encumbered		Number of equity shares held in dematerialized form	
							No. of Voting Rights					Total as a % of (A+B+C)	No. (a)	As a % of total shares held (b)	No. (c)		As a % of total Shares held (d)
							Class eq: X	Class eq: Y	Total								
(A)	(B)	(C)	(D)	(E)	(F)	(G)	(H)	(I)	(J)	(K)	(L)	(M)	(N)	(O)			
1. Indian																	
(a) Individuals / Hindu Undivided Family	4	4	0	0	4	0.0006	0	0	0	0.0006	0	0.0006	0	0.0006	0		
Charita Prakash Tadrolwal	1	1	0	0	1	0.0001	1	0	1	0.0001	0	0.0001	0	0.0001	0		
Devi Sh Maheshwari	1	1	0	0	1	0.0001	1	0	1	0.0001	0	0.0001	0	0.0001	0		
Deepak Rajendra Babu	1	1	0	0	1	0.0001	1	0	1	0.0001	0	0.0001	0	0.0001	0		
Deepak Narsimhan's Trust	1	1	0	0	1	0.0001	1	0	1	0.0001	0	0.0001	0	0.0001	0		
Umeshwar Nageshwar Samra	1	1	0	0	1	0.0001	1	0	1	0.0001	0	0.0001	0	0.0001	0		
Shri R Choue	1	1	0	0	1	0.0001	1	0	1	0.0001	0	0.0001	0	0.0001	0		
(b) Central Government / State Government(s)	0	0	0	0	0	0.0000	0	0	0	0.0000	0	0.0000	0	0.0000	0		
(c) Financial Institutions / Banks	0	0	0	0	0	0.0000	0	0	0	0.0000	0	0.0000	0	0.0000	0		
(d) Any Other (Specify)	1	1082240	0	0	1082240	96.9994	1082240	0	1082240	96.9994	0.0000	99.9994	0	99.9994	0		
Indus Tazari India Limited	1	1082240	0	0	1082240	96.9994	1082240	0	1082240	96.9994	0	99.9994	0	99.9994	0		
Sub-Total (A)-(E)	7	1082244	0	0	1082244	100.0000	1082244	0	1082244	100.0000	0	100.0000	0	100.0000	0		
2. Foreign																	
(a) Individuals / Non-Resident Individuals / Foreign	0	0	0	0	0	0.0000	0	0	0	0.0000	0	0.0000	0	0.0000	0		
(b) Government	0	0	0	0	0	0.0000	0	0	0	0.0000	0	0.0000	0	0.0000	0		
(c) Institutions	0	0	0	0	0	0.0000	0	0	0	0.0000	0	0.0000	0	0.0000	0		
(d) Foreign Portfolio Investor	0	0	0	0	0	0.0000	0	0	0	0.0000	0	0.0000	0	0.0000	0		
(e) Any Other (Specify)	0	0	0	0	0	0.0000	0	0	0	0.0000	0	0.0000	0	0.0000	0		
Sub-Total (A)-(E)	0	0	0	0	0	0.0000	0	0	0	0.0000	0	0.0000	0	0.0000	0		
Total Shareholding Of Promoter And Promoter Group (A)-(A)(E)	7	1082244	0	0	1082244	100.0000	1082244	0	1082244	100.0000	0	100.0000	0	100.0000	0		

Details of Shares held in certain unlisted may be given here along with details such as number of the holder's outstanding shares held in dematerialized account, voting rights which are frozen etc.

Note:

(1) PAN need not be displayed on sheets of Stock Exchange;

(2) The term "encumbrance" has the same meaning as assigned under regulation 2(b) of SEBI (Substantial Acquisition of Shares and Takeovers) Regulations, 2011.



For Unique Malls Private Limited

Omee Raghav

Director/Authorised Signatory

Table 12: Statement showing shareholding pattern of the Public Shareholder

Sl. No.	Category & Name of the Shareholder	No. of shares held	No. of fully paid up equity shares held	Partly paid up equity shares held	No. of shares under lien	Total nos. shares held	Shareholding % calculated as per SCRR, 1957 as a % of (A+B+C)	Number of Voting Rights held in each class of securities			No. of Shares Underlying Outstanding & Convertible Securities (including Warrants)	Shareholding % as a % of (A+B+C) (including full conversion of convertible securities (as a percentage of diluted share capital)	Number of Locked in shares		Number of Shares pledged as collateral security	Number of equity shares held by shareholders held from	
								No. of Voting Rights					No. (A)	No. (B)			No. (C)
								Class eq. 1	Class eq. 2	Total							
		(B)	(C)	(D)	(E)	(F)	(G)	(H)			(I)	(J)	(K)	(L)	(M)		
1	Institutions																
1A	Mutual Funds	0	0	0	0	0	0.00%	0	0	0	0.00%	0	0.00%	0	0.00%	0	
1B	Insurance Co (Mutual Funds)	0	0	0	0	0	0.00%	0	0	0	0.00%	0	0.00%	0	0.00%	0	
1C	Life Insurance Co (Mutual Funds)	0	0	0	0	0	0.00%	0	0	0	0.00%	0	0.00%	0	0.00%	0	
1D	Foreign Venture Capital Investors	0	0	0	0	0	0.00%	0	0	0	0.00%	0	0.00%	0	0.00%	0	
1E	Foreign Institutional Investors	0	0	0	0	0	0.00%	0	0	0	0.00%	0	0.00%	0	0.00%	0	
1F	Government of India	0	0	0	0	0	0.00%	0	0	0	0.00%	0	0.00%	0	0.00%	0	
1G	Insurance Companies	0	0	0	0	0	0.00%	0	0	0	0.00%	0	0.00%	0	0.00%	0	
1H	Private Equity/Fund of Funds	0	0	0	0	0	0.00%	0	0	0	0.00%	0	0.00%	0	0.00%	0	
1I	Non-Charitable Trusts	0	0	0	0	0	0.00%	0	0	0	0.00%	0	0.00%	0	0.00%	0	
1J	Trusts (Mutual)	0	0	0	0	0	0.00%	0	0	0	0.00%	0	0.00%	0	0.00%	0	
2	Central Government/State Government/Local Bodies	0	0	0	0	0	0.00%	0	0	0	0.00%	0	0.00%	0	0.00%	0	
3	Individuals	0	0	0	0	0	0.00%	0	0	0	0.00%	0	0.00%	0	0.00%	0	
3A	Promoters	0	0	0	0	0	0.00%	0	0	0	0.00%	0	0.00%	0	0.00%	0	
3B	Public Shareholders	0	0	0	0	0	0.00%	0	0	0	0.00%	0	0.00%	0	0.00%	0	
3C	Shareholders	0	0	0	0	0	0.00%	0	0	0	0.00%	0	0.00%	0	0.00%	0	
3D	Shareholders holding nominal shares	0	0	0	0	0	0.00%	0	0	0	0.00%	0	0.00%	0	0.00%	0	
3E	Shareholders holding shares in dematerialized form	0	0	0	0	0	0.00%	0	0	0	0.00%	0	0.00%	0	0.00%	0	
3F	Shareholders holding shares in physical form	0	0	0	0	0	0.00%	0	0	0	0.00%	0	0.00%	0	0.00%	0	
3G	Shareholders holding shares in physical form	0	0	0	0	0	0.00%	0	0	0	0.00%	0	0.00%	0	0.00%	0	
3H	Shareholders holding shares in physical form	0	0	0	0	0	0.00%	0	0	0	0.00%	0	0.00%	0	0.00%	0	
3I	Shareholders holding shares in physical form	0	0	0	0	0	0.00%	0	0	0	0.00%	0	0.00%	0	0.00%	0	
3J	Shareholders holding shares in physical form	0	0	0	0	0	0.00%	0	0	0	0.00%	0	0.00%	0	0.00%	0	
3K	Shareholders holding shares in physical form	0	0	0	0	0	0.00%	0	0	0	0.00%	0	0.00%	0	0.00%	0	
3L	Shareholders holding shares in physical form	0	0	0	0	0	0.00%	0	0	0	0.00%	0	0.00%	0	0.00%	0	
3M	Shareholders holding shares in physical form	0	0	0	0	0	0.00%	0	0	0	0.00%	0	0.00%	0	0.00%	0	
3N	Shareholders holding shares in physical form	0	0	0	0	0	0.00%	0	0	0	0.00%	0	0.00%	0	0.00%	0	
3O	Shareholders holding shares in physical form	0	0	0	0	0	0.00%	0	0	0	0.00%	0	0.00%	0	0.00%	0	
3P	Shareholders holding shares in physical form	0	0	0	0	0	0.00%	0	0	0	0.00%	0	0.00%	0	0.00%	0	
3Q	Shareholders holding shares in physical form	0	0	0	0	0	0.00%	0	0	0	0.00%	0	0.00%	0	0.00%	0	
3R	Shareholders holding shares in physical form	0	0	0	0	0	0.00%	0	0	0	0.00%	0	0.00%	0	0.00%	0	
3S	Shareholders holding shares in physical form	0	0	0	0	0	0.00%	0	0	0	0.00%	0	0.00%	0	0.00%	0	
3T	Shareholders holding shares in physical form	0	0	0	0	0	0.00%	0	0	0	0.00%	0	0.00%	0	0.00%	0	
3U	Shareholders holding shares in physical form	0	0	0	0	0	0.00%	0	0	0	0.00%	0	0.00%	0	0.00%	0	
3V	Shareholders holding shares in physical form	0	0	0	0	0	0.00%	0	0	0	0.00%	0	0.00%	0	0.00%	0	
3W	Shareholders holding shares in physical form	0	0	0	0	0	0.00%	0	0	0	0.00%	0	0.00%	0	0.00%	0	
3X	Shareholders holding shares in physical form	0	0	0	0	0	0.00%	0	0	0	0.00%	0	0.00%	0	0.00%	0	
3Y	Shareholders holding shares in physical form	0	0	0	0	0	0.00%	0	0	0	0.00%	0	0.00%	0	0.00%	0	
3Z	Shareholders holding shares in physical form	0	0	0	0	0	0.00%	0	0	0	0.00%	0	0.00%	0	0.00%	0	
4	Other Public Shareholders (SCRR, 1957)	0	0	0	0	0	0.00%	0	0	0	0.00%	0	0.00%	0	0.00%	0	

Details of the Shareholders holding as per SCRR, 1957 (including their interlocking shareholding)

Name of Public Shareholder: % holding:

Details of Shares which have to be disclosed may be given here along with details as to number of shareholders, controlling share held in company/linked company entities, voting rights which are to be disclosed.

No. of Shareholders:

- Notes:
1. FPO would not be disclosed in this table.
 2. The above form needs to be disclosed along with the name of holding as per SCRR, 1957 (including their interlocking shareholding more than 1% of total number of shares).
 3. If the information is to be disclosed to the Registrar, the same may be disclosed by the issuer to the investor information website and the list need to be disclosed as held by investor.



For Unique Malls Private Limited

Donna Reparam
Director/Authorised Signatory

Unique Malls Private Limited

Table W - Statement showing shareholding pattern of the Non Promoter-Non Public shareholder

Category & Name of the shareholder	Nos. of shareholders	No. of fully paid up equity shares held	Partly paid-up equity shares held	No. of shares underlying Depository Receipts	Total nos. shares held	Shareholding is calculated as per SCRR, 1957 As a % of (A+E+C2)	Number of Voting Rights held in each class of securities			No. of Shares Underlying Outstanding convertible securities (Including Warrants)	Shareholding as a % according to conversion of convertible securities (as a percentage of diluted share capital)	Number of Locked-in Shares		Number of Shares (held) or otherwise subscribed		Number of equity shares held in dematerialized form
							No. of Voting Rights					No. (a)	As a % of total Shares held (a)	No. (b)	As a % of total Shares held (b)	
							class eg. X	class eg. y	Total							
					(VI) = (IV)+(V)	(VII) As a % of (A+E+C2)			(VIII) As a % of (A+E+C2)		(IX)	(X)	(XI)	(XII)	(XIII)	
1. Custodian/DR holder	0	0	0	0	0	0	0	0	0	0	0	0	0	0	0	0
Employee Benefit Trust (under SEBI (Share Based Employee Benefit) Regulations, 2014)	0	0	0	0	0	0.6600	0	0	0	0	0	0	0	0	0	0
Total Non Promoter-Non Public Shareholding (X=Sum of 1 to 3)	0	0	0	0	0	0	0	0	0	0	0	0	0	0	0	0

Note:
 (1) PAN would not be displayed on website of Stock Exchange(s).
 (2) The above format needs to disclose name of all holders holding more than 1% of total number of shares.
 (3) Wherever the information pertaining to Depository Receipts, the same may be disclosed in the respective columns to the extent information available and the balance to be disclosed as held by custodian.



For Unique Malls Private Limited

 Director/Authorised Signatory

Sr. No.	Details of the SBO				Details of the registered owner				Details of holding/ exercise of right of the SBO in the					Date of creation / acquisition of significant beneficial interest
	Name	Passport No. in case of a foreign national	Nationality	Nationality (Applicable in case of Any other is selected)	Name	Passport No. in case of a foreign national	Nationality	Nationality (Applicable in case of Any other is selected)	Whether by virtue of:					
									Shares	Voting rights	Rights on distributable dividend or any other distribution	Exercise of control	Exercise of significant influence	
1	Kishore Biyani		Indian				Indian		0			No	Yes	29/08/2020



For Unique Malls Private Limited

[Handwritten Signature]

Director/Authorised Signatory

Shareholding Pattern under Regulation 31 of SEBI (Listing Obligations and Disclosure Requirements) Regulations, 2015

1	Name of Listed Entity : Future Enterprises Limited - Pre Scheme
2	Scrip Code/Name of Scrip/Class of Security: 523574 / FEL
3	Share Holding Pattern Filed under: Reg. 31(1)(a) / Reg. 31(1)(b) / Reg. 31(1)(c)-
	a. If under 31(1)(b) then indicate the report for Quarter ending August 29, 2020 PRE ISSUE
	b. If under 31(1)(c) then indicate date of allotment / extinguishment:

4 Declaration: The Listed entity is required to submit the following declaration to the extent of submission of information:-

Particulars	Yes*	No*
1 Whether the Listed Entity has issued any partly paid up shares?		No
2 Whether the Listed Entity has issued any Convertible Securities or Warrants?		No
3 Whether the Listed Entity has any shares against which depository receipts are issued?		No
4 Whether the Listed Entity has any shares in locked-in?		No
5 Whether any shares held by promoters are pledge or otherwise encumbered?	Yes	
6 Whether company has equity shares with differential voting rights?	Yes	
7 Whether the listed entity has any significant beneficial owner?	Yes	

* If the Listed Entity selects the option 'No' for the questions above, the columns for the partly paid up shares, Outstanding Convertible Securities/Warrants, depository receipts, locked-in shares, No of shares pledged or otherwise encumbered by promoters as applicable, shall not be displayed at the time of dissemination on the Stock Exchange website. Also wherever there is 'No' declared by Listed Entity in above table the values will be considered as 'Zero' by default on submission of the format of holding of specified securities.

Note: Note 1 - The number of shareholders under the category 'Promoter / Promoter Group' as mentioned herein shareholders, is different from the number of shareholders reflected under the said category in the beneficiary position received from the R & T Agent, since
 (1) the shareholders under 'Promoter and Promoter Group' holding Equity shares and Class B (Series 1) Shares in multiple folios have been clubbed in this Report.
 (2) Infra Trust, having indirect shareholding in the Company, but not holding any equity shares, have been included. Infra Trust holds shares in Central Departmental Stores Pvt. Ltd.

Note 2 - The shareholding pattern is based on the BENPOS of the company as on August 28, 2020. The same is subject to change on account of invocation of pledges by the lenders between August 28, 2020 and the Record Date.



Table I - Summary Statement holding of specified securities

Category	Category of shareholder	Nos. of shareholders	No. of fully paid up equity shares held	No. of Partly paid-up equity shares held	No. of shares underlying Depository Receipts	Total nos. shares held	Shareholding as a % of total no. of shares (calculated as per SCRR, 1957) As a % of (A+B+C2)	Number of Voting Rights held in each class of securities			No. of Shares Underlying Outstanding convertible securities (including Warrants)	Shareholding, as a % assuming full conversion of convertible securities (as a percentage of diluted share capital) As a % of (A+B+C2)	Number of Locked in shares		Number of Shares pledged or otherwise encumbered		Number of equity shares held in dematerialized form	
								Class: Equity Shares	No of Voting Rights Class: NIL	Total			No. (a)	As a % of total Shares held (b)	No. (a)	As a % of total Shares held (b)		
(I)	(II)	(III)	(IV)	(V)	(VI)	(VII)=(IV)+(V)+(VI)	(VIII)	(IX)			(X)	(XI)=(VII)+(X)	(XII)	(XIII)		(XIV)		
(A)	Promoter & Promoter Group	8	201518191	0	0	201518191	44.30	201518191	0	201518191	44.30	0	44.30	0	0.00	172800339	85.75	201518191
(B)	Public	62341	253412210	0	0	253412210	55.70	253412210	0	253412210	55.70	0	55.70	0	0.00	NA	NA	252949082
(C)	Non Promoter- Non Public	0	0	0	0	0	NA	0	0	0	0.00	0	NA	0	0.00	NA	NA	0
(C1)	Shares underlying DRs	0	0	0	0	0	NA	0	0	0	0.00	0	NA	0	0.00	NA	NA	0
(C2)	Shares held by Employee Trusts	0	0	0	0	0	0.00	0	0	0	0.00	0	0.00	0	0.00	NA	NA	0
	Total	62349	454930401	0	0	454930401	100.00	454930401	0	454930401	100.00	0	100.00	0	0.00	172800339	37.98	454467273



Table II - Statement showing shareholding pattern of the Promoter and Promoter Group

Category & Name of the Shareholders	No. of shareholder	No. of fully paid up equity shares held	Partly paid-up equity shares held	Nos. of shares underlying Depository Receipts	Total nos. shares held	Shareholding % calculated as per SCRR, 1957 As a % of (A+B+C2)	Number of Voting Rights held in each class of securities			No. of Shares Underlying & Outstanding convertible securities (including Warrants)	Shareholding, as a % assuming full conversion of convertible securities (as a percentage of diluted share capital) as a % of A+B+C2	Number of Locked in shares		Number of Shares pledged or otherwise encumbered		Number of equity shares held in dematerialized form	
							No of Voting Rights					Total as a % of Total Voting rights	No. (a)	As a % of total Shares held (b)	No. (a)		As a % of total Shares held (b)
							Class: Equity Shares	Class: NIL	Total								
(I)	(III)	(IV)	(V)	(VI)	(VII)=(IV)+(V)+(VI)	(VIII)	(IX)	(X)	(XI)=(VII)+(X)	(XII)	(XIII)	(XIV)					
(1) Indian																	
(a) Family	0	0	0	0	0	0.00	0	0	0	0.00	0	0.00	0	0.00	0	0.00	0
(b) Government(s)	0	0	0	0	0	0.00	0	0	0	0.00	0	0.00	0	0.00	0	0.00	0
(c) Financial Institutions/ Banks	0	0	0	0	0	0.00	0	0	0	0.00	0	0.00	0	0.00	0	0.00	0
(d) Any Other (specify)	8	201518191	0	0	201518191	44.30	201518191	0	201518191	44.30	0	44.30	0	0.00	172800339	85.75	201518191
1 Bodies Corporates	8	201518191	0	0	201518191	44.30	201518191	0	201518191	44.30	0	44.30	0	0.00	172800339	85.75	201518191
Central Departmental Stores Private Limited		173619049	0	0	173619049	38.16	173619049	0	173619049	38.16	0	38.16	0	0.00	159050339	91.61	173619049
Future Corporate Resources Private Limited		25266085	0	0	25266085	5.55	25266085	0	25266085	5.55	0	5.55	0	0.00	13750000	54.42	25266085
Pil Industries Limited		1284343	0	0	1284343	0.28	1284343	0	1284343	0.28	0	0.28	0	0.00	0	0.00	1284343
Future Corporate Resources Limited		1269980	0	0	1269980	0.28	1269980	0	1269980	0.28	0	0.28	0	0.00	0	0.00	1269980
Surplus Finvest Private Limited		77534	0	0	77534	0.02	77534	0	77534	0.02	0	0.02	0	0.00	0	0.00	77534
Akar Estate And Finance Private Limited		1000	0	0	1000	0.00	1000	0	1000	0.00	0	0.00	0	0.00	0	0.00	1000
Future Capital Investment Private Limited		100	0	0	100	0.00	100	0	100	0.00	0	0.00	0	0.00	0	0.00	100
Ryka Commercial Ventures Private Limited		100	0	0	100	0.00	100	0	100	0.00	0	0.00	0	0.00	0	0.00	100
Sub-Total (A)(1)	8	201518191	0	0	201518191	44.30	201518191	0	201518191	44.30	0	44.30	0	0.00	172800339	85.75	201518191
(2) Foreign																	
Individuals (Non-Resident)																	
(a) Individuals/ Foreign Individuals)	0	0	0	0	0	0.00	0	0	0	0.00	0	0.00	0	0.00	0	0.00	0
(b) Government	0	0	0	0	0	0.00	0	0	0	0.00	0	0.00	0	0.00	0	0.00	0
(c) Institutions	0	0	0	0	0	0.00	0	0	0	0.00	0	0.00	0	0.00	0	0.00	0
(d) Foreign Portfolio Investor	0	0	0	0	0	0.00	0	0	0	0.00	0	0.00	0	0.00	0	0.00	0
(f) Any Other (specify)	0	0	0	0	0	0.00	0	0	0	0.00	0	0.00	0	0.00	0	0.00	0
Sub-Total (A)(2)	0	0	0	0	0	0.00	0	0	0	0.00	0	0.00	0	0.00	0	0.00	0
Total Shareholding of Promoter and Promoter Group (A)= (A)(1)+(A)(2)	8	201518191	0	0	201518191	44.30	201518191	0	201518191	44.30	0	44.30	0	0.00	172800339	85.75	201518191



Table III - Statement showing shareholding pattern of the Public shareholder

Category & Name of the Shareholders	No. of shareholder	No. of fully paid up equity shares held	Partly paid-up equity shares held	Nos. of shares underlying Depository Receipts	Total nos. shares held	Shareholding % calculated as per SCRR, 1957 As a % of (A+B+C2)	Number of Voting Rights held in each class of securities			No. of Shares Underlying Outstanding convertible securities (including Warrants)	Shareholding, as a % assuming full conversion of convertible securities (as a percentage of diluted share capital) as a % of A+B+C2	Number of Locked in shares		Number of Shares pledged or otherwise encumbered		Number of equity shares held in dematerialized form		
							No of Voting Rights					Total as a % of Total Voting rights	No. (a)	As a % of total Shares held (b)	No. (a)		As a % of total Shares held (b)	
							Class: Equity Shares	Class: NIL	Total									(IX)
(I)	(III)	(IV)	(V)	(VI)	(VII)=(IV)+(V)+(VI)	(VIII)												
(1) Institutions																		
(a) Mutual Funds/	2	4797812		0	0	4797812	1.05	4797812	0	4797812	1.05	0	1.05	0	0.00	NA		4797812
Mauryan First		4797312		0	0	4797312	1.05	4797312	0	4797312	1.05	0	1.05	0	0.00	NA		4797312
(b) Venture Capital Funds	0	0		0	0	0	0.00	0	0	0	0.00	0	0.00	0	0.00	NA		0
(c) Alternate Investment Funds	0	0		0	0	0	0.00	0	0	0	0.00	0	0.00	0	0.00	NA		0
Foreign Venture Capital Investors																		
(d)	0	0		0	0	0	0.00	0	0	0	0.00	0	0.00	0	0.00	NA		0
(e) Foreign Portfolio Investors	11	2985826		0	0	2985826	0.66	2985826	0	2985826	0.66	0	0.66	0	0.00	NA		2985826
(f) Financial Institutions/ Banks	4	19323259		0	0	19323259	4.25	19323259	0	19323259	4.25	0	4.25	0	0.00	NA		19323259
RBL Bank Limited		19280500		0	0	19280500	4.24	19280500	0	19280500	4.24	0	4.24	0	0.00	NA		19280500
(g) Insurance Companies	2	7297294		0	0	7297294	1.60	7297294	0	7297294	1.60	0	1.60	0	0.00	NA		7297294
Life Insurance Corporation Of India		4681290		0	0	4681290	1.03	4681290	0	4681290	1.03	0	1.03	0	0.00	NA		4681290
(h) Provident Funds/ Pension Funds	0	0		0	0	0	0.00	0	0	0	0.00	0	0.00	0	0.00	NA		0
(i) Any Other (specify)	0	0		0	0	0	0.00	0	0	0	0.00	0	0.00	0	0.00	NA		0
Sub-Total (B)(1)	19	34404191		0	0	34404191	7.56	34404191	0	34404191	7.56	0	7.56	0	0.00	NA		34404191
(2) Government(s)/ President of India	0	0		0	0	0	0.00	0	0	0	0.00	0	0.00	0	0.00	NA		0



Sub-Total (B)(2)	0	0	0	0	0	0.00	0	0	0	0.00	0	0.00	0	0.00	NA	0
(3) Non-institutions																
Individuals																
i. Individual shareholders holding nominal share capital up to Rs. 2 lakhs.	59497	54679492	0	0	54679492	12.02	54679492	0	54679492	12.02	0	12.02	0	0.00	NA	54218973
(a) ii. Individual shareholders holding nominal share capital in excess of Rs. 2 lakhs.	74	31729662	0	0	31729662	6.97	31729662	0	31729662	6.97	0	6.97	0	0.00	NA	31729062
Madan Doulatram Bahal		5103577	0	0	5103577	1.12	5103577	0	5103577	1.12	0	1.12	0	0.00	NA	5103577
Gautam Madan Bahal		4788383	0	0	4788383	1.05	4788383	0	4788383	1.05	0	1.05	0	0.00	NA	4788383
(b) NBFCs registered with RBI	3	450718	0	0	450718	0.10	450718	0	450718	0.10	0	0.10	0	0.00	NA	450718
(c) Employee Trusts	0	0	0	0	0	0.00	0	0	0	0.00	0	0.00	0	0.00	NA	0
(d) Overseas Depositories (holding DRs) (balancing figure)	0	0	0	0	0	0.00	0	0	0	0.00	0	0.00	0	0.00	NA	0
(e) Any Other (specify)	2748	132148147	0	0	132148147	29.05	132148147	0	132148147	29.05	0	29.05	0	0.00	NA	132146138
1 Trusts	2	555	0	0	555	0.00	555	0	555	0.00	0	0.00	0	0.00	NA	555
2 Hindu Undivided Family Non Resident Indians (Non	1237	4497292	0	0	4497292	0.99	4497292	0	4497292	0.99	0	0.99	0	0.00	NA	4497283
3 Repat)	326	777330	0	0	777330	0.17	777330	0	777330	0.17	0	0.17	0	0.00	NA	777330
4 Non Resident Indians (Repat)	467	1600552	0	0	1600552	0.35	1600552	0	1600552	0.35	0	0.35	0	0.00	NA	1600552
5 Office Bearers	18	2415030	0	0	2415030	0.53	2415030	0	2415030	0.53	0	0.53	0	0.00	NA	2415030
6 Other Directors \ Relatives	2	978133	0	0	978133	0.22	978133	0	978133	0.22	0	0.22	0	0.00	NA	978133
7 IEPF	1	549800	0	0	549800	0.12	549800	0	549800	0.12	0	0.12	0	0.00	NA	549800
8 Clearing Members	204	7382756	0	0	7382756	1.62	7382756	0	7382756	1.62	0	1.62	0	0.00	NA	7382756
9 Other Bodies Corporate	491	113946699	0	0	113946699	25.05	113946699	0	113946699	25.05	0	25.05	0	0.00	NA	113944699
Bennett, Coleman And Company Limited		58909916	0	0	58909916	12.95	58909916	0	58909916	12.95	0	12.95	0	0.00	NA	58909916
Brand Equity Treaties Limited		24999999	0	0	24999999	5.50	24999999	0	24999999	5.50	0	5.50	0	0.00	NA	24999999
Sub-Total (B)(3)	62322	219008019	0	0	219008019	48.14	219008019	0	219008019	48.14	0	48.14	0	0.00	NA	218544891
Total Public Shareholding (B)= (B)(1)+(B)(2)+(B)(3)	62341	253412210	0	0	253412210	55.70	253412210	0	253412210	55.70	0	55.70	0	0.00	NA	252949082



Table IV - Statement showing shareholding pattern of the Non Promoter- Non Public shareholder

Category & Name of the Shareholders	No. of shareholder	No. of fully paid up equity shares held	Partly paid-up equity shares held	Nos. of shares underlying Depository Receipts	Total nos. shares held	Shareholding % calculated as per SCRR, 1957 As a % of (A+B+C2)	Number of Voting Rights held in each class of securities			No. of Shares Underlying Outstanding convertible securities (including Warrants)	Shareholding, as a % assuming full conversion of convertible securities (as a percentage of diluted share capital) as a % of A+B+C2	Number of Locked in shares		Number of Shares pledged or otherwise encumbered		Number of equity shares held in dematerialized form	
							No of Voting Rights					Total as a % of Total Voting rights	No. (a)	As a % of total Shares held (b)	No. (a)		As a % of total Shares held (b)
							Class: Equity Shares	Class: NIL	Total								
(I)	(III)	(IV)	(V)	(VI)	(VII)=(IV)+(V)+(VI)	(VIII)	(IX)	(X)	(XI)=(VII)+(X)	(XII)	(XIII)	(XIV)					
(1) Custodian/DR Holder	0			0	0	0.00	0	0	0	0.00	0	0.00	0	0.00	0	0.00	0
(a) Name of DR Holder (if available)																	
(2) Employee Benefit Trust (under SEBI (Share based Employee Benefit) Regulations, 2014)	0	0		0	0	0.00	0	0	0	0.00	0	0.00	0	0.00	0	0.00	0
(a)																	
Total Non-Promoter- Non Public Shareholding (C)-(C1)+(C2)	0	0		0	0	0.00	0	0	0	0.00	0	0.00	0	0.00	0	0.00	0



Table V - Statement showing details of Significant Beneficial Owners (SBOs)

Sr. No	Details of the SBO (I)		Details of the registered owner (II)			Details of holding/ exercise of right of the SBO in the reporting company, whether direct or indirect*: (III)					Date of creation / acquisition of significant beneficial interest# (IV)
	Name	Nationality	Name	PAN/ Passport No. in case of a foreign national	Nationality	Whether by virtue of:					
						Shares	Voting Rights	Rights on distributable dividend or any other distribution	Exercise of control	Exercise of significant influence	
1	Kishore Biyani	India	Central Departmental Stores Private Limited		India	0	0		No	Yes	31-03-2017



Introductory sub-table (I)(a) -
Shareholding Pattern under Regulation 31 of SEBI (Listing Obligations and Disclosure Requirements) Regulations, 2015

1	Name of Listed Entity :- Future Enterprises Limited - Post Scheme (i.e. Post Amalgamation, Preferential Allotment & Issue of Warrants)
2	Scrp Code/Name of Scrip/Class of Security: 523574 / FEL
3	Share Holding Pattern Filed under: Reg. 31(1)(b) / Reg-31(1)(d)
	a. If under 31(1)(b) then indicate the report for Quarter ending: August 29, 2020 POST ISSUE (i.e. Post Amalgamation, Preferential Allotment & Issue of Warrants)
	b. If under 31(1)(c) then indicate date of allotment / extinguishment:
4	Declaration: The Listed entity is required to submit the following declaration to the extent of submission of information:-

	Particulars	Yes*	No*
1	Whether the Listed Entity has issued any partly paid up shares?		No
2	Whether the Listed Entity has issued any Convertible Securities or Warrants?		No
3	Whether the Listed Entity has any shares against which depository receipts are issued?		No
4	Whether the Listed Entity has any shares in locked-in?		No
5	Whether any shares held by promoters are pledge or otherwise encumbered?	Yes	
6	Whether company has equity shares with differential voting rights?	Yes	
7	Whether the listed entity has any significant beneficial owner?	Yes	

* If the Listed Entity selects the option 'No' for the questions above, the columns for the partly paid up shares, Outstanding Convertible Securities/Warrants, depository receipts, locked-in shares, No of shares pledged or otherwise encumbered by promoters, as applicable, shall not be displayed at the time of dissemination on the Stock Exchange website. Also wherever there is 'No' declared by Listed Entity in above table the values will be considered as 'Zero' by default on submission of the format of holding of specified securities.

Note: Note 1 - Infra Trust, having indirect shareholding in the Company, but not holding any equity shares, have been included. Infra Trust holds shares in Central Departmental Stores Pvt. Ltd.

Note 2 - Please note that the post-scheme shareholding pattern of the Company has been calculated on a fully diluted basis after assuming the following:

- (i) Conversion of CCDs and outstanding coupon thereto in FCL
- (ii) Exercise of outstanding warrants in FCL
- (iii) Issue of equity shares to Reliance Retail and Fashion Lifestyle Ltd by way of preferential allotment pursuant to the Scheme; and
- (iv) Issue and exercise of warrants to Reliance Retail and Fashion Lifestyle Ltd by way of preferential allotment pursuant to the Scheme

Note 3 - The post-scheme shareholding pattern of the Company is based on the BENPOS of the Company and the Transferor Companies as on August 28, 2020.

Kindly note that subsequent to August 28, 2020, there has been an invocation of pledge by the lenders with respect to some of the shares held by Rivitika Trading Pvt Ltd (a subsidiary of the Company) in Future Supply Chain Solutions Ltd (FSCS) pursuant to which 1,07,50,000 shares in FSCS were transferred to the lenders. Said shares were earlier considered as cross-holding and were considered to be cancelled and no shares were to be issued against the same. However the same would now be considered for issuing shares as consideration pursuant to the Scheme. Further, subject to fluctuations in the market price of the shares in future, the possibility of further invocation of pledges in the case of FSCS cannot be ruled out and hence the number of shares considered as cross-holding may stand reduced and the number of shares to be issued as consideration pursuant to the Scheme could increase.

Further, the number of shares to be issued as consideration pursuant to the Scheme is the number based on the BENPOS of the transferor Companies as on August 28, 2020. The final consideration to be discharged by issue of equity shares may fluctuate in the circumstances mentioned above, and would be crystallised basis the shareholding pattern of the Transferor Companies on the Record Date.



Table I - Summary Statement holding of specified securities																		
Category	Category of shareholder	Nos. of shareholders	No. of fully paid up equity shares held	No. of Partly paid up equity shares held	No. of shares underlying Depository Receipts	Total nos. shares held	Shareholding as a % of total no. of shares (calculated as per SCRR, 1957) As a % of (A+B+C2)	Number of Voting Rights held in each class of securities				No. of Shares Underlying Outstanding convertible securities (including Warrants)	Shareholding as a % assuming full conversion of convertible securities (as a percentage of diluted share capital) As a % of (A+B+C2)	Number of Locked in shares		Number of Shares pledged or otherwise encumbered *		Number of equity shares held in dematerialized form
								No of Voting Rights			Total as a % of (A+B+C)			No. (a)	As a % of total Shares held (b)	No. (a)	As a % of total Shares held (b)	
								Class: Equity Shares	Class: Nil	Total								
(I)	(II)	(III)	(IV)	(V)	(VI)	(VII)=(IV)+(V)+(VI)	(VIII)	(IX)			(X)	(XI)=(VIII)+(X)	(XII)	(XIII)		(XIV)		
(A)	Promoter & Promoter Group	24	4217411065	0	0	4217411065	34.94	4217411065	0	4217411065	34.94	0	34.94	0	0.00	172800339	4.10	4217411065
(B)	Public	524965	7852780047	0	0	7852780047	65.06	7852780047	0	7852780047	65.06	0	65.06	0	0.00	NA	NA	6252134442
(C)	Non Promoter- Non Public	0	0	0	0	0	NA	0	0	0	0.00	0	NA	0	0.00	NA	NA	0
(C1)	Shares underlying DBs	0	0	0	0	0	NA	0	0	0	0.00	0	NA	0	0.00	NA	NA	0
(C2)	Shares held by Employee Trusts	0	0	0	0	0	0.00	0	0	0	0.00	0	0.00	0	0.00	NA	NA	0
	Total	524989	12070191112	0	0	12070191112	100.00	12070191112	0	12070191112	100.00	0	100.00	0	0.00	172800339	1.43	10469545507

*represents the number of shares pledged or otherwise encumbered as per the pre-scheme shareholding of Future Enterprise Limited only
The above number does not consider shares held in abeyance in some of the transferor companies



Table II - Statement showing shareholding pattern of the Promoter and Promoter Group																	
Category & Name of the Shareholders	No. of shareholder	No. of fully paid up equity shares held	Partly paid-up equity shares held	Nos. of shares underlying Depository Receipts	Total nos. shares held	Shareholding % calculated as per SCRR, 1957 As a % of (A+B+C2)	Number of Voting Rights held in each class of securities			No. of Shares Underlying Outstanding convertible securities (including Warrants)	Shareholding, as a % assuming full conversion of convertible securities [as a percentage of diluted share capital] as a % of A+B+C2	Number of Locked in shares		Number of Shares pledged or otherwise encumbered		Number of equity shares held in dematerialized form	
							No of Voting Rights					Total as a % of Total Voting rights	No. (a)	As a % of total Shares held (b)	No. (a)		As a % of total Shares held (b)
							Class: Equity Shares	Class: NL	Total								
(i)	(ii)	(iv)	(v)	(vi)	(vii)=(vi)+(v)+(vi)	(viii)	(ix)			(x)	(xi)=(vii)-(x)	(xii)	(xiii)		(xiv)		
(1) Indian																	
Individuals/Hindu undivided Family	11	1495278	0	0	1495278	0.01	1495278	0	1495278	0.01	0	0.01	0	0.00	0	0.00	1495278
ASHNI KISHORE BIYANI		973821	0	0	973821	0.01	973821	0	973821	0.01	0	0.01	0	0.00	0	0.00	973821
AVNI KISHORKUMAR BIYANI		315845	0	0	315845	0.00	315845	0	315845	0.00	0	0.00	0	0.00	0	0.00	315845
KISHORE BIYANI		26984	0	0	26984	0.00	26984	0	26984	0.00	0	0.00	0	0.00	0	0.00	26984
ANIL BIYANI		25374	0	0	25374	0.00	25374	0	25374	0.00	0	0.00	0	0.00	0	0.00	25374
GOPKISHAN BIYANI		25374	0	0	25374	0.00	25374	0	25374	0.00	0	0.00	0	0.00	0	0.00	25374
LAXMINARAYAN BANSAL BIYANI		25374	0	0	25374	0.00	25374	0	25374	0.00	0	0.00	0	0.00	0	0.00	25374
RAKESH BIYANI		25374	0	0	25374	0.00	25374	0	25374	0.00	0	0.00	0	0.00	0	0.00	25374
SUNIL BIYANI		25374	0	0	25374	0.00	25374	0	25374	0.00	0	0.00	0	0.00	0	0.00	25374
VIJAY BIYANI		25374	0	0	25374	0.00	25374	0	25374	0.00	0	0.00	0	0.00	0	0.00	25374
VIVEK BIYANI		25374	0	0	25374	0.00	25374	0	25374	0.00	0	0.00	0	0.00	0	0.00	25374
SANTOSH BIYANI		1310	0	0	1310	0.00	1310	0	1310	0.00	0	0.00	0	0.00	0	0.00	1310
(b) Central Government/ State Government(s)	0	0	0	0	0	0.00	0	0	0	0.00	0	0.00	0	0.00	0	0.00	0
(c) Financial Institutions/ Banks	0	0	0	0	0	0.00	0	0	0	0.00	0	0.00	0	0.00	0	0.00	0
(d) Any Other (specify)	13	4215915787	0	0	4215915787	34.93	4215915787	0	4215915787	34.93	0	34.93	0	0.00	172800339	4.10	4215915787
Bodies Corporate	13	4215915787	0	0	4215915787	34.93	4215915787	0	4215915787	34.93	0	34.93	0	0.00	172800339	4.10	4215915787
FUTURE CORPORATE RESOURCES PRIVATE LIMITED		1673667355	0	0	1673667355	13.87	1673667355	0	1673667355	13.87	0	13.87	0	0.00	13750000	0.82	1673667355
RIYKA COMMERCIAL VENTURES PRIVATE LIMITED		875121474	0	0	875121474	7.25	875121474	0	875121474	7.25	0	7.25	0	0.00	0	0.00	875121474
FUTURE CAPITAL INVESTMENT PRIVATE LIMITED		647909585	0	0	647909585	5.37	647909585	0	647909585	5.37	0	5.37	0	0.00	0	0.00	647909585
FUTURE COUPONS PRIVATE LIMITED		53802494	0	0	53802494	4.46	53802494	0	53802494	4.46	0	4.46	0	0.00	0	0.00	53802494
CENTRAL DEPARTMENTAL STORES PRIVATE LIMITED		173620299	0	0	173620299	1.44	173620299	0	173620299	1.44	0	1.44	0	0.00	159050339	91.61	173620299
RSL TRADING PRIVATE LIMITED		168647284	0	0	168647284	1.40	168647284	0	168647284	1.40	0	1.40	0	0.00	0	0.00	168647284
FUTURE CORPORATE RESOURCES LIMITED		74171416	0	0	74171416	0.61	74171416	0	74171416	0.61	0	0.61	0	0.00	0	0.00	74171416
SRISHTI MALL MANAGEMENT COMPANY PRIVATE LIMIT		26528815	0	0	26528815	0.22	26528815	0	26528815	0.22	0	0.22	0	0.00	0	0.00	26528815
FUTURE IDEAS COMPANY LIMITED		19877481	0	0	19877481	0.16	19877481	0	19877481	0.16	0	0.16	0	0.00	0	0.00	19877481
PII INDUSTRIES LIMITED		2317568	0	0	2317568	0.02	2317568	0	2317568	0.02	0	0.02	0	0.00	0	0.00	2317568
SURPLUS INVEST PRIVATE LIMITED		2016273	0	0	2016273	0.02	2016273	0	2016273	0.02	0	0.02	0	0.00	0	0.00	2016273
AKAR ESTATE AND FINANCE PRIVATE LIMITED		14962	0	0	14962	0.00	14962	0	14962	0.00	0	0.00	0	0.00	0	0.00	14962
Bhude Propak Private Limited		13993781	0	0	13993781	0.12	13993781	0	13993781	0.12	0	0.12	0	0.00	0	0.00	13993781
Sub-Total (A1)	24	4217411065	0	0	4217411065	34.94	4217411065	0	4217411065	34.94	0	34.94	0	0.00	172800339	4.10	4217411065
(2) Foreign																	
Individuals (Non-Resident Individuals/ Foreign Individuals)	0	0	0	0	0	0.00	0	0	0	0.00	0	0.00	0	0.00	0	0.00	0
(b) Government	0	0	0	0	0	0.00	0	0	0	0.00	0	0.00	0	0.00	0	0.00	0
(c) Institutions	0	0	0	0	0	0.00	0	0	0	0.00	0	0.00	0	0.00	0	0.00	0
(d) Foreign Portfolio Investor	0	0	0	0	0	0.00	0	0	0	0.00	0	0.00	0	0.00	0	0.00	0
(f) Any Other (specify)	0	0	0	0	0	0.00	0	0	0	0.00	0	0.00	0	0.00	0	0.00	0
Sub-Total (A2)	0	0	0	0	0	0.00	0	0	0	0.00	0	0.00	0	0.00	0	0.00	0
Total Shareholding of Promoter and Promoter Group (A)= (A1)+(A2)	24	4217411065	0	0	4217411065	34.94	4217411065	0	4217411065	34.94	0	34.94	0	0.00	172800339	4.10	4217411065

*subject to rounding off



Table III - Statement showing shareholding pattern of the Public shareholder																	
Category & Name of the Shareholders	No. of shareholder	No. of fully paid up equity shares held*	Partly paid-up equity shares held	Nos. of shares underlying Depository Receipts	Total nos. shares held	Shareholding % calculated as per SCRR, 1957 As a % of (A+B+C2)	Number of Voting Rights held in each class of securities			No. of Shares Underlying Outstanding convertible securities (including Warrants)	Shareholding, as a % assuming full conversion of convertible securities (as a percentage of diluted share capital) as a % of A+B+C2	Number of Locked in shares		Number of Shares pledged or otherwise encumbered		Number of equity shares held in dematerialized form	
							No of Voting Rights					Total Voting rights	No. (a)	As a % of total Shares held (a)	No. (a)		As a % of total Shares held (b)
							Class: Equity Shares	Class: NIL	Total								
(I)	(III)	(IV)	(V)	(VI)	(VII)=(VI)+(V)+(VI)	(VIII)	(IX)			(X)	(X)-(VII)+(X)	(XII)	(XIV)				
(1) Institutions																	
(a) Mutual Funds/	7	246698744	0	0	246698744	2.04	246698744	0	246698744	2.04	0	0.00		NA	246698744		
DFC Hybrid Equity Fund		127296802	0	0	127296802	1.05	127296802	0	127296802	1.05	0	0.00		NA	127296802		
LAnd T Mutual Fund Trustee Ltd- LAnd T Equity		113744521	0	0	113744521	0.94	113744521	0	113744521	0.94	0	0.00		NA	113744521		
(b) Venture Capital Funds	0	0	0	0	0	0.00	0	0	0	0.00	0	0.00		NA	0		
(c) Alternate Investment Funds	8	516380757	0	0	516380757	4.28	516380757	0	516380757	4.28	0	0.00		NA	516380757		
PI Opportunities Fund I		305807144	0	0	305807144	2.53	305807144	0	305807144	2.53	0	0.00		NA	305807144		
Pioneer Investment Fund		161892971	0	0	161892971	1.34	161892971	0	161892971	1.34	0	0.00		NA	161892971		
(d) Foreign Venture Capital Investors	0	0	0	0	0	0.00	0	0	0	0.00	0	0.00		NA	0		
(e) Foreign Portfolio Investors	145	1233499654	0	0	1233499654	10.22	1233499654	0	1233499654	10.22	0	0.00		NA	1233499654		
Spectacular Investments Pte Ltd		225088801	0	0	225088801	1.86	225088801	0	225088801	1.86	0	0.00		NA	225088801		
Blue Fox II Pte Ltd.		135542705	0	0	135542705	1.12	135542705	0	135542705	1.12	0	0.00		NA	135542705		
Verinvest Sa		141236612	0	0	141236612	1.17	141236612	0	141236612	1.17	0	0.00		NA	141236612		
Government Pension Fund Global		121262937	0	0	121262937	1.00	121262937	0	121262937	1.00	0	0.00		NA	121262937		
(f) Financial Institutions/ Banks	7	41059826	0	0	41059826	0.34	41059826	0	41059826	0.34	0	0.00		NA	41059826		
(g) Insurance Companies	5	179779029	0	0	179779029	1.49	179779029	0	179779029	1.49	0	0.00		NA	179779029		
Life Insurance Corporation Of India		174323246	0	0	174323246	1.44	174323246	0	174323246	1.44	0	0.00		NA	174323246		
(h) Provident Funds/ Pension Funds	0	0	0	0	0	0.00	0	0	0	0.00	0	0.00		NA	0		
(i) Any Other (specify)	0	0	0	0	0	0.00	0	0	0	0.00	0	0.00		NA	0		
Sub-Total (BI1)	172	2217418010	0	0	2217418010	18.37	2217418010	0	2217418010	18.37	0	0.00		NA	2217418010		
(2) Central Government/ State Government(s)/ President of India	0	0	0	0	0	0.00	0	0	0	0.00	0	0.00		NA	0		
Sub-Total (BI2)	0	0	0	0	0	0.00	0	0	0	0.00	0	0.00		NA	0		
(3) Non-institutions																	
Individuals																	
i. Individual shareholders holding nominal share capital up to Rs. 2 lakhs.	508915	1026221814	0	0	1026221814	8.50	1026221814	0	1026221814	8.50	0	0.00		NA	1012451535		
ii. Individual shareholders holding nominal share capital in excess of Rs. 2 lakhs.	1326	490224208	0	0	490224208	4.06	490224208	0	490224208	4.06	0	0.00		NA	489950598		
(b) NBFCs registered with RBI	9	21432529	0	0	21432529	0.18	21432529	0	21432529	0.18	0	0.00		NA	21432529		
(c) Employee Trusts	0	0	0	0	0	0.00	0	0	0	0.00	0	0.00		NA	0		
(d) Overseas Depositories (holding DRs) (Balancing figure)	0	0	0	0	0	0.00	0	0	0	0.00	0	0.00		NA	0		
(e) Any Other (specify)	14543	4097483486	0	0	4097483486	33.95	4097483486	0	4097483486	33.95	0	0.00		NA	2510881770		
1. Trusts	11	24460756	0	0	24460756	0.20	24460756	0	24460756	0.20	0	0.00		NA	24460756		
2. Non Resident Indians (Non Resident Indians (Repatriation))	6750	34513148	0	0	34513148	0.29	34513148	0	34513148	0.29	0	0.00		NA	34477804		
3. Repatriation	1683	17020219	0	0	17020219	0.14	17020219	0	17020219	0.14	0	0.00		NA	17020219		
4. Non Resident Indians (Repatriation)	3939	33152435	0	0	33152435	0.27	33152435	0	33152435	0.27	0	0.00		NA	33121654		
5. Office Bearers	18	4028626	0	0	4028626	0.03	4028626	0	4028626	0.03	0	0.00		NA	4028626		
6. Other Director's Relatives	2	1158133	0	0	1158133	0.01	1158133	0	1158133	0.01	0	0.00		NA	1158133		
7. IEPF	1	549800	0	0	549800	0.00	549800	0	549800	0.00	0	0.00		NA	549800		
8. Clearing Members	510	21477797	0	0	21477797	1.78	21477797	0	21477797	1.78	0	0.00		NA	21477797		
9. Other Bodies Corporate	1618	3395100396	0	0	3395100396	28.16	3395100396	0	3395100396	28.16	0	0.00		NA	1812567245		
Bennett, Coleman And Company Limited		538523408	0	0	538523408	4.46	538523408	0	538523408	4.46	0	0.00		NA	538523408		
Ubi Trusteeship Services Limited		408198004	0	0	408198004	3.38	408198004	0	408198004	3.38	0	0.00		NA	408198004		
Heritage Foods Limited		180258942	0	0	180258942	1.49	180258942	0	180258942	1.49	0	0.00		NA	180258942		
Brand Equity Treaties Limited		160961532	0	0	160961532	1.33	160961532	0	160961532	1.33	0	0.00		NA	160961532		
Reliance Retail and Fashion Lifestyle Limited		1586402265	0	0	1586402265	13.14	1586402265	0	1586402265	13.14	0	0.00		NA	1586402265		
10. Fraction Shares	1	101640	0	0	101640	0.00	101640	0	101640	0.00	0	0.00		NA	101640		
11. Foreign Nationals	1	1392	0	0	1392	0.00	1392	0	1392	0.00	0	0.00		NA	1392		
12. Foreign Companies	5	367170019	0	0	367170019	3.04	367170019	0	367170019	3.04	0	0.00		NA	367170019		
Black River Food 2 Pte. Ltd.		131654875	0	0	131654875	1.09	131654875	0	131654875	1.09	0	0.00		NA	131654875		
Nippon Express (South Asia & Oceania) Pte Ltd		126452007	0	0	126452007	1.05	126452007	0	126452007	1.05	0	0.00		NA	126452007		
IFC		44564038	0	0	44564038	0.01	44564038	0	44564038	0.01	0	0.00		NA	44564038		
13. Undisclosed Share Account	4	1446686	0	0	1446686	0.01	1446686	0	1446686	0.01	0	0.00		NA	1446686		
Sub-Total (BI3)	524793	5635362037	0	0	5635362037	46.69	5635362037	0	5635362037	46.69	0	0.00		NA	403716432		
Total Public Shareholding (BI)-(BI1)-(BI2)-(BI3)	524965	7852780047	0	0	7852780047	65.06	7852780047	0	7852780047	65.06	0	0.00		NA	6252134442		



Table IV - Statement showing shareholding pattern of the Non Promoter- Non Public shareholder																	
Category & Name of the Shareholders	No. of shareholder	No. of fully paid up equity shares held	Partly paid-up equity shares held	Nos. of shares underlying Depository Receipts	Total nos. shares held	Shareholding % calculated as per SCRR, 1957 As a % of (A+B+C2)	Number of Voting Rights held in each class of securities			No. of Shares Underlying & Outstanding convertible securities (including Warrants)	Shareholding, as a % assuming full conversion of convertible securities (as a percentage of diluted share capital) as a % of A+B+C2	Number of Locked in shares		Number of Shares pledged or otherwise encumbered		Number of equity shares held in dematerialized form	
							No of Voting Rights					Total as a % of Total Voting rights	No.	As a % of total Shares held (b)	No.		As a % of total Shares held (b)
							Class: Equity Shares	Class: NIL	Total								
													(IX)				(X)
(i)	(iii)	(iv)	(v)	(vi)	(vii)=(iv)+(v)+(vi)	(viii)	(ix)			(x)	(xi)	(xii)	(xiii)	(xiv)			
(1) Custodian/DR Holder	0			0	0	0.00	0	0	0	0.00	0	0.00	0	0.00	0	0.00	0
(a) Name of DR Holder (if available)																	
(2) Employee Benefit Trust (under SEBI (Share based Employee Benefit) Regulations, 2014)	0	0	0	0	0	0.00	0	0	0	0.00	0	0.00	0	0.00	0	0.00	0
(a) Total Non-Promoter- Non Public Shareholding (C)= (C1)+(C2)	0	0	0	0	0	0.00	0	0	0	0.00	0	0.00	0	0.00	0	0.00	0



Table V - Statement showing details of Significant Beneficial Owners (SBOs)											
Sr. No	Details of the SBO (i)		Details of the registered owner (ii)			Details of holding/ exercise of right of the SBO in the reporting company, whether direct or indirect*: (iii)					Date of creation / acquisition of significant beneficial interest# (iv)
	Name	Nationality	Name	PAN/ Passport No. in case of a foreign national	Nationality	Whether by virtue of:					
						Shares	Voting Rights	Rights on distributable dividend or any other distribution	Exercise of control	Exercise of significant influence	
1	Kishore Biyani	India	Central Departmental Stores Private Limited		India	0	0		No	Yes	31-03-2017



Introductory sub-table (I)(a) -
Shareholding Pattern under Regulation 31 of SEBI (Listing Obligations and Disclosure Requirements) Regulations, 2015

1	Name of Listed Entity :- Future Enterprises Limited - Post Amalgamation & Preferential Allotment
2	Scrp Code/Name of Scrip/Class of Security: 523574 / FEL
3	Share Holding Pattern Filed under: Reg. 31(1)(a), Reg. 31(1)(b) / Reg-31(1)(d)
	a. If under 31(1)(b) then indicate the report for Quarter ending: August 29, 2020 Post issue of shares under Amalgamation & Preferential Allotment
	b. If under 31(1)(c) then indicate date of allotment / extinguishment:
4	Declaration: The Listed entity is required to submit the following declaration to the extent of submission of information:-

	Particulars	Yes*	No*
1	Whether the Listed Entity has issued any partly paid up shares?		No
2	Whether the Listed Entity has issued any Convertible Securities or Warrants?		No
3	Whether the Listed Entity has any shares against which depository receipts are issued?		No
4	Whether the Listed Entity has any shares in locked-in?		No
5	Whether any shares held by promoters are pledge or otherwise encumbered?	Yes	
6	Whether company has equity shares with differential voting rights?	Yes	
7	Whether the listed entity has any significant beneficial owner?	Yes	

* If the Listed Entity selects the option 'No' for the questions above, the columns for the partly paid up shares, Outstanding Convertible Securities/Warrants, depository receipts, locked-in shares, No of shares pledged or otherwise encumbered by promoters, as applicable, shall not be displayed at the time of dissemination on the Stock Exchange website. Also wherever there is 'No' declared by Listed Entity in above table the values will be considered as 'Zero' by default on submission of the format of holding of specified securities.

Note: Note 1 - Infra Trust, having indirect shareholding in the Company, but not holding any equity shares, have been included. Infra Trust holds shares in Central Departmental Stores Pvt. Ltd.

Note 2 - Please note that the post-scheme shareholding pattern of the Company has been calculated on a fully diluted basis after assuming the following:
 (i) Conversion of CCDs and outstanding coupon thereto in FCL
 (ii) Exercise of outstanding warrants in FCL
 (iii) Issue of equity shares to Reliance Retail and Fashion Lifestyle Ltd by way of preferential allotment pursuant to the Scheme; and
 (iv) Issue and exercise of warrants to Reliance Retail and Fashion Lifestyle Ltd by way of preferential allotment pursuant to the Scheme

Note 3 - The post-scheme shareholding pattern of the Company is based on the BENPOS of the Company and the Transferor Companies as on August 28, 2020.

Kindly note that subsequent to August 28, 2020, there has been an invocation of pledge by the lenders with respect to some of the shares held by Rivitika Trading Pvt Ltd (a subsidiary of the Company) in Future Supply Chain Solutions Ltd (FSCS) pursuant to which 1,07,50,000 shares in FSCS were transferred to the lenders. Said shares were earlier considered as cross-holding and were considered to be cancelled and no shares were to be issued against the same. However the same would now be considered for issuing shares as consideration pursuant to the Scheme. Further, subject to fluctuations in the market price of the shares in future, the possibility of further invocation of pledges in the case of FSCS cannot be ruled out and hence the number of shares considered as cross-holding may stand reduced and the number of shares to be issued as consideration pursuant to the Scheme could increase.

Further, the number of shares to be issued as consideration pursuant to the Scheme is the number based on the BENPOS of the transferor Companies as on August 28, 2020. The final consideration to be discharged by issue of equity shares may fluctuate in the circumstances mentioned above, and would be crystallised basis the shareholding pattern of the Transferor Companies on the Record Date.



Table I - Summary Statement holding of specified securities																		
Category	Category of shareholder	Nos. of shareholders	No. of fully paid up equity shares held	No. of Partly paid up equity shares held	No. of shares underlying Depository Receipts	Total nos. shares held	Shareholding as a % of total no. of shares (calculated as per SCRR, 1957) As a % of (A+B+C2)	Number of Voting Rights held in each class of securities				No. of Shares Underlying Outstanding convertible securities (including Warrants)	Shareholding as a % assuming full conversion of convertible securities (as a percentage of diluted share capital) As a % of (A+B+C2)	Number of Locked in shares		Number of Shares pledged or otherwise encumbered *		Number of equity shares held in dematerialized form
								No of Voting Rights			Total as a % of (A+B+C)			No. (a)	As a % of total Shares held (b)	No. (a)	As a % of total Shares held (b)	
								Class: Equity Shares	Class: Nil	Total								
(I)	(II)	(III)	(IV)	(V)	(VI)	(VII)=(IV)+(V)+(VI)	(VIII)	(IX)			(X)	(XI)=(VII)+(X)	(XII)	(XIII)		(XIV)		
(A)	Promoter & Promoter Group	24	4217411065	0	0	4217411065	37.78	4217411065	0	4217411065	37.78	0	37.78	0	0.00	172800339	4.10	4217411065
(B)	Public	524965	6946264467	0	0	6946264467	62.22	6946264467	0	6946264467	62.22	0	62.22	0	0.00	NA	NA	6252134442
(C)	Non Promoter- Non Public	0	0	0	0	0	NA	0	0	0	0.00	0	NA	0	0.00	NA	NA	0
(C1)	Shares underlying DBs	0	0	0	0	0	NA	0	0	0	0.00	0	NA	0	0.00	NA	NA	0
(C2)	Shares held by Employee Trusts	0	0	0	0	0	0.00	0	0	0	0.00	0	0.00	0	0.00	NA	NA	0
	Total	524989	11163675532	0	0	11163675532	100.00	11163675532	0	11163675532	100.00	0	100.00	0	0.00	172800339	1.55	10469545507

*represents the number of shares pledged or otherwise encumbered as per the pre-scheme shareholding of Future Enterprise Limited only
The above number does not consider shares held in abeyance in some of the transferor companies



Table II - Statement showing shareholding pattern of the Promoter and Promoter Group																	
Category & Name of the Shareholders	No. of shareholder	No. of fully paid up equity shares held	Partly paid-up equity shares held	Nos. of shares underlying Depository Receipts	Total nos. shares held	Shareholding % calculated as per SCRR, 1957 As a % of (A+B+C2)	Number of Voting Rights held in each class of securities			No. of Shares Underlying Outstanding convertible securities (including Warrants)	Shareholding, as a % assuming full conversion of convertible securities [as a percentage of diluted share capital] as a % of A+B+C2	Number of Locked in shares		Number of Shares pledged or otherwise encumbered		Number of equity shares held in dematerialized form	
							No of Voting Rights					Total as a % of Total Voting rights	No. (a)	As a % of total Shares held (b)	No. (a)		As a % of total Shares held (b)
							Class: Equity Shares	Class: NL	Total								
(i)	(ii)	(iv)	(v)	(vi)	(vii)=(vi)+(v)+(vi)	(viii)	(ix)			(x)	(xi)=(viii)-(x)	(xii)	(xiii)		(xiv)		
(1) Indian																	
Individuals/Hindu undivided Family	11	1495278	0	0	1495278	0.01	1495278	0	1495278	0.01	0	0.01	0	0.00	0	0.00	1495278
ASHNI KISHORE BIYANI	973821	0	0	0	973821	0.01	973821	0	973821	0.01	0	0.01	0	0.00	0	0.00	973821
AVNI KISHORKUMAR BIYANI	315845	0	0	0	315845	0.00	315845	0	315845	0.00	0	0.00	0	0.00	0	0.00	315845
KISHORE BIYANI	26984	0	0	0	26984	0.00	26984	0	26984	0.00	0	0.00	0	0.00	0	0.00	26984
ANIL BIYANI	25374	0	0	0	25374	0.00	25374	0	25374	0.00	0	0.00	0	0.00	0	0.00	25374
GOPKISHAN BIYANI	25374	0	0	0	25374	0.00	25374	0	25374	0.00	0	0.00	0	0.00	0	0.00	25374
LAXMINARAYAN BANSAL BIYANI	25374	0	0	0	25374	0.00	25374	0	25374	0.00	0	0.00	0	0.00	0	0.00	25374
RAKESH BIYANI	25374	0	0	0	25374	0.00	25374	0	25374	0.00	0	0.00	0	0.00	0	0.00	25374
SUNIL BIYANI	25374	0	0	0	25374	0.00	25374	0	25374	0.00	0	0.00	0	0.00	0	0.00	25374
VIJAY BIYANI	25374	0	0	0	25374	0.00	25374	0	25374	0.00	0	0.00	0	0.00	0	0.00	25374
VIVEK BIYANI	25374	0	0	0	25374	0.00	25374	0	25374	0.00	0	0.00	0	0.00	0	0.00	25374
SANTOSH BIYANI	1310	0	0	0	1310	0.00	1310	0	1310	0.00	0	0.00	0	0.00	0	0.00	1310
(b) Central Government/ State Government(s)	0	0	0	0	0	0.00	0	0	0	0.00	0	0.00	0	0.00	0	0.00	0
(c) Financial Institutions/ Banks	0	0	0	0	0	0.00	0	0	0	0.00	0	0.00	0	0.00	0	0.00	0
(d) Any Other (specify)	13	4215915787	0	0	4215915787	37.76	4215915787	0	4215915787	37.76	0	0.00	0	0.00	172800339	4.10	4215915787
Bodies Corporate	13	4215915787	0	0	4215915787	37.76	4215915787	0	4215915787	37.76	0	0.00	0	0.00	172800339	4.10	4215915787
FUTURE CORPORATE RESOURCES PRIVATE LIMITED	1673667355	0	0	0	1673667355	14.99	1673667355	0	1673667355	14.99	0	0.00	13750000	0.82	1673667355		
RYKA COMMERCIAL VENTURES PRIVATE LIMITED	875121474	0	0	0	875121474	7.84	875121474	0	875121474	7.84	0	0.00	0	0.00	875121474		
FUTURE CAPITAL INVESTMENT PRIVATE LIMITED	647909585	0	0	0	647909585	5.80	647909585	0	647909585	5.80	0	0.00	0	0.00	647909585		
FUTURE COUPONS PRIVATE LIMITED	538029494	0	0	0	538029494	4.82	538029494	0	538029494	4.82	0	0.00	0	0.00	538029494		
CENTRAL DEPARTMENTAL STORES PRIVATE LIMITED	173620299	0	0	0	173620299	1.56	173620299	0	173620299	1.56	0	0.00	159050339	91.61	173620299		
RSL TRADING PRIVATE LIMITED	168647284	0	0	0	168647284	1.51	168647284	0	168647284	1.51	0	0.00	0	0.00	168647284		
FUTURE CORPORATE RESOURCES LIMITED	74171416	0	0	0	74171416	0.66	74171416	0	74171416	0.66	0	0.00	0	0.00	74171416		
SRISHTI MALL MANAGEMENT COMPANY PRIVATE LIMIT	26528815	0	0	0	26528815	0.24	26528815	0	26528815	0.24	0	0.00	0	0.00	26528815		
FUTURE IDEAS COMPANY LIMITED	19877481	0	0	0	19877481	0.18	19877481	0	19877481	0.18	0	0.00	0	0.00	19877481		
PI INDUSTRIES LIMITED	2317568	0	0	0	2317568	0.02	2317568	0	2317568	0.02	0	0.00	0	0.00	2317568		
SURPLUS INVST PRIVATE LIMITED	2016273	0	0	0	2016273	0.02	2016273	0	2016273	0.02	0	0.00	0	0.00	2016273		
AKAR ESTATE AND FINANCE PRIVATE LIMITED	14962	0	0	0	14962	0.00	14962	0	14962	0.00	0	0.00	0	0.00	14962		
Bhude Prods& Private Limited	13993781	0	0	0	13993781	0.13	13993781	0	13993781	0.13	0	0.00	0	0.00	13993781		
Sub-Total (A)(1)	24	4217411065	0	0	4217411065	37.78	4217411065	0	4217411065	37.78	0	0.00	172800339	4.10	4217411065		
(2) Foreign																	
Individuals (Non-Resident Individuals/ Foreign Individuals)	0	0	0	0	0	0.00	0	0	0	0.00	0	0.00	0	0.00	0	0.00	0
(b) Government	0	0	0	0	0	0.00	0	0	0	0.00	0	0.00	0	0.00	0	0.00	0
(c) Institutions	0	0	0	0	0	0.00	0	0	0	0.00	0	0.00	0	0.00	0	0.00	0
(d) Foreign Portfolio Investor	0	0	0	0	0	0.00	0	0	0	0.00	0	0.00	0	0.00	0	0.00	0
(f) Any Other (specify)	0	0	0	0	0	0.00	0	0	0	0.00	0	0.00	0	0.00	0	0.00	0
Sub-Total (A)(2)	0	0	0	0	0	0.00	0	0	0	0.00	0	0.00	0	0.00	0	0.00	0
Total Shareholding of Promoter and Promoter Group (A)= (A)(1)+(A)(2)	24	4217411065	0	0	4217411065	37.78	4217411065	0	4217411065	37.78	0	0.00	172800339	4.10	4217411065		



Table III - Statement showing shareholding pattern of the Public shareholder																	
Category & Name of the Shareholders	No. of shareholder	No. of fully paid up equity shares held*	Partly paid-up equity shares held	Nos. of shares underlying Depository Receipts	Total nos. shares held	Shareholding % calculated as per SCRR, 1957 As a % of (A+B+C2)	Number of Voting Rights held in each class of securities			No. of Shares Underlying Outstanding convertible securities (including Warrants)	Shareholding, as a % assuming full conversion of convertible securities (as a percentage of diluted share capital) as a % of A+B+C2	Number of Locked in shares		Number of Shares pledged or otherwise encumbered		Number of equity shares held in dematerialized form	
							No of Voting Rights					Total as a % of Total Voting Rights	No. (a)	As a % of total Shares held (b)	No. (a)		As a % of total Shares held (b)
							Class: Equity Shares	Class: NIL	Total								
							(IX)										
(I)	(II)	(IV)	(V)	(VI)	(VII)-(VI)+(V)-(VI)	(VIII)	(IX)			(X)	(XI)-(XII)	(XIII)	(XIV)				
(1) Institutions																	
(a) Mutual Funds/	7	246698744	0	0	246698744	2.21	246698744	0	246698744	2.21	0	0.00	NA	246698744			
IDFC Hybrid Equity Fund		127296802	0	0	127296802	1.14	127296802	0	127296802	1.14	0	0.00	NA	127296802			
LAnd T Mutual Fund Trustee Ltd-LAnd T Equit		113744521	0	0	113744521	1.02	113744521	0	113744521	1.02	0	0.00	NA	113744521			
(b) Venture Capital Funds	0	0	0	0	0	0.00	0	0	0	0.00	0	0.00	NA	0			
(c) Alternate Investment Funds	8	516380757	0	0	516380757	4.63	516380757	0	516380757	4.63	0	0.00	NA	516380757			
PI Opportunities Fund I		305807144	0	0	305807144	2.74	305807144	0	305807144	2.74	0	0.00	NA	305807144			
Pioneer Investment Fund		161892971	0	0	161892971	1.45	161892971	0	161892971	1.45	0	0.00	NA	161892971			
(d) Foreign Venture Capital Investors	0	0	0	0	0	0.00	0	0	0	0.00	0	0.00	NA	0			
(e) Foreign Portfolio Investors	145	1233499654	0	0	1233499654	11.05	1233499654	0	1233499654	11.05	0	0.00	NA	1233499654			
Spectacular Investments Pte Ltd		225088801	0	0	225088801	2.02	225088801	0	225088801	2.02	0	0.00	NA	225088801			
Rise go II Pte Ltd.		135542705	0	0	135542705	1.21	135542705	0	135542705	1.21	0	0.00	NA	135542705			
Verinvest Sa		141236612	0	0	141236612	1.27	141236612	0	141236612	1.27	0	0.00	NA	141236612			
Government Pension Fund Global		121262937	0	0	121262937	1.09	121262937	0	121262937	1.09	0	0.00	NA	121262937			
(f) Financial Institutions/ Banks	7	41059826	0	0	41059826	0.37	41059826	0	41059826	0.37	0	0.00	NA	41059826			
(g) Insurance Companies	5	179779029	0	0	179779029	1.61	179779029	0	179779029	1.61	0	0.00	NA	179779029			
Life Insurance Corporation Of India		174323246	0	0	174323246	1.56	174323246	0	174323246	1.56	0	0.00	NA	174323246			
(h) Provident Funds/ Pension Funds	0	0	0	0	0	0.00	0	0	0	0.00	0	0.00	NA	0			
(i) Any Other (specify)	0	0	0	0	0	0.00	0	0	0	0.00	0	0.00	NA	0			
Sub-Total (B)(1)	172	2217418010	0	0	2217418010	19.86	2217418010	0	2217418010	19.86	0	0.00	NA	2217418010			
(2) Central Government/ State Government(s)/ President of India	0	0	0	0	0	0.00	0	0	0	0.00	0	0.00	NA	0			
Sub-Total (B)(2)	0	0	0	0	0	0.00	0	0	0	0.00	0	0.00	NA	0			
(3) Non-institutions																	
Individuals																	
(a) i. Individual shareholders holding nominal share capital up to Rs. 2 lakhs.	508915	1026221814	0	0	1026221814	9.19	1026221814	0	1026221814	9.19	0	0.00	NA	1012451535			
ii. Individual shareholders holding nominal share capital in excess of Rs. 2 lakhs.	1326	490224208	0	0	490224208	4.39	490224208	0	490224208	4.39	0	0.00	NA	489950598			
(b) NBFCs registered with RBI	9	21432529	0	0	21432529	0.19	21432529	0	21432529	0.19	0	0.00	NA	21432529			
(c) Employee Trusts	0	0	0	0	0	0.00	0	0	0	0.00	0	0.00	NA	0			
(d) Overseas Depositories (holding DRs) (Balancing figure)	0	0	0	0	0	0.00	0	0	0	0.00	0	0.00	NA	0			
(e) Any Other (specify)	14543	3190967906	0	0	3190967906	28.58	3190967906	0	3190967906	28.58	0	0.00	NA	2510881770			
1. Trusts	11	24460756	0	0	24460756	0.22	24460756	0	24460756	0.22	0	0.00	NA	24460756			
2. Hindu Undivided Family	6750	34513148	0	0	34513148	0.31	34513148	0	34513148	0.31	0	0.00	NA	34477804			
Non Resident Indians (Non Repat)	1683	17020219	0	0	17020219	0.15	17020219	0	17020219	0.15	0	0.00	NA	17020219			
4. Non Resident Indians (Repatriation)	3939	33152435	0	0	33152435	0.30	33152435	0	33152435	0.30	0	0.00	NA	33121654			
5. Office Bearers	18	4028625	0	0	4028625	0.04	4028625	0	4028625	0.04	0	0.00	NA	4028625			
6. Other Directors \ Relatives	2	1158133	0	0	1158133	0.01	1158133	0	1158133	0.01	0	0.00	NA	1158133			
7. HEPF	1	549800	0	0	549800	0.00	549800	0	549800	0.00	0	0.00	NA	549800			
8. Clearing Members	510	214777937	0	0	214777937	1.92	214777937	0	214777937	1.92	0	0.00	NA	214777937			
9. Other Bodies Corporate	1618	2492587256	0	0	2492587256	22.33	2492587256	0	2492587256	22.33	0	0.00	NA	1812567245			
Bennett, Coleman And Company Limited		538523408	0	0	538523408	4.82	538523408	0	538523408	4.82	0	0.00	NA	538523408			
idbi Trusteeship Services Limited		408198004	0	0	408198004	3.66	408198004	0	408198004	3.66	0	0.00	NA	408198004			
Heritage Foods Limited		180258942	0	0	180258942	1.61	180258942	0	180258942	1.61	0	0.00	NA	180258942			
Brand Equity Treaties Limited		160961532	0	0	160961532	1.44	160961532	0	160961532	1.44	0	0.00	NA	160961532			
Reliance Retail and Fashion Lifestyle Limited		679886685	0	0	679886685	6.09	679886685	0	679886685	6.09	0	0.00	NA	679886685			
10. Fraction Shares	1	101640	0	0	101640	0.00	101640	0	101640	0.00	0	0.00	NA	101640			
11. Foreign Nationals	1	1392	0	0	1392	0.00	1392	0	1392	0.00	0	0.00	NA	1392			
12. Foreign Companies	5	367170019	0	0	367170019	3.29	367170019	0	367170019	3.29	0	0.00	NA	367170019			
Black Over Food 2 Pte Ltd.		131654875	0	0	131654875	1.18	131654875	0	131654875	1.18	0	0.00	NA	131654875			
Nippon Express (South Asia & Oceania) Pte Ltd		126452007	0	0	126452007	1.13	126452007	0	126452007	1.13	0	0.00	NA	126452007			
HCC		45564038	0	0	45564038	0.04	45564038	0	45564038	0.04	0	0.00	NA	45564038			
13. Unclaimed Share Account	4	1446686	0	0	1446686	0.01	1446686	0	1446686	0.01	0	0.00	NA	1446686			
Sub-Total (B)(3)	524793	4728846457	0	0	4728846457	42.36	4728846457	0	4728846457	42.36	0	0.00	NA	4034716432			
Total Public Shareholding (B)= (B)(1)+(B)(2)+(B)(3)	524965	6946264467	0	0	6946264467	62.22	6946264467	0	6946264467	62.22	0	0.00	NA	6252134442			

* Subject to rounding off



Table IV - Statement showing shareholding pattern of the Non Promoter- Non Public shareholder																	
Category & Name of the Shareholders	No. of shareholder	No. of fully paid up equity shares held	Partly paid-up equity shares held	Nos. of shares underlying Depository Receipts	Total nos. shares held	Shareholding % calculated as per SCRR, 1957 As a % of (A+B+C2)	Number of Voting Rights held in each class of securities			No. of Shares Underlying & Outstanding convertible securities (including Warrants)	Shareholding, as a % assuming full conversion of convertible securities (as a percentage of diluted share capital) as a % of A+B+C2	Number of Locked in shares		Number of Shares pledged or otherwise encumbered		Number of equity shares held in dematerialized form	
							No of Voting Rights					Total as a % of Total Voting rights	No.	As a % of total Shares held (b)	No. (a)		As a % of total Shares held (b)
							Class: Equity Shares	Class: NIL	Total								
													(IX)				(X)
(i)	(iii)	(iv)	(v)	(vi)	(vii)=(iv)+(v)+(vi)	(viii)	(ix)			(x)	(xi)	(xii)	(xiii)	(xiv)			
(1) Custodian/DR Holder	0			0	0	0.00	0	0	0	0.00	0	0.00	0	0.00	0	0.00	0
(a) Name of DR Holder (if available)																	
(2) Employee Benefit Trust (under SEBI (Share based Employee Benefit) Regulations, 2014)	0	0	0	0	0	0.00	0	0	0	0.00	0	0.00	0	0.00	0	0.00	0
(a)																	
Total Non-Promoter- Non Public Shareholding (C)= (C1)+(C2)	0	0	0	0	0	0.00	0	0	0	0.00	0	0.00	0	0.00	0	0.00	0



Table V - Statement showing details of Significant Beneficial Owners (SBOs)											
Sr. No	Details of the SBO (i)		Details of the registered owner (ii)			Details of holding/ exercise of right of the SBO in the reporting company, whether direct or indirect*: (iii)					Date of creation / acquisition of significant beneficial interest# (iv)
	Name	Nationality	Name	PAN/ Passport No. in case of a foreign national	Nationality	Whether by virtue of:					
						Shares	Voting Rights	Rights on distributable dividend or any other distribution	Exercise of control	Exercise of significant influence	
1	Kishore Biyani	India	Central Departmental Stores Private Limited		India	0	0		No	Yes	31-03-2017



Introductory sub-table (I)(a) -
Shareholding Pattern under Regulation 31 of SEBI (Listing Obligations and Disclosure Requirements) Regulations, 2015

1	Name of Listed Entity :- Future Enterprises Limited - Post Amalgamation
2	Scrp Code/Name of Scrip/Class of Security: 523574 / FEL
3	Share Holding Pattern Filed under: Reg. 31(1)(a) / Reg. 31(1)(b) / Reg. 31(1)(c)
	a. If under 31(1)(b) then indicate the report for Quarter ending: August 29, 2020 Post Issue under Amalgamation
	b. If under 31(1)(c) then indicate date of allotment / extinguishment:
4	Declaration: The Listed entity is required to submit the following declaration to the extent of submission of information:-

	Particulars	Yes*	No*
1	Whether the Listed Entity has issued any partly paid up shares?		No
2	Whether the Listed Entity has issued any Convertible Securities or Warrants?		No
3	Whether the Listed Entity has any shares against which depository receipts are issued?		No
4	Whether the Listed Entity has any shares in locked-in?		No
5	Whether any shares held by promoters are pledge or otherwise encumbered?	Yes	
6	Whether company has equity shares with differential voting rights?	Yes	
7	Whether the listed entity has any significant beneficial owner?	Yes	

* If the Listed Entity selects the option 'No' for the questions above, the columns for the partly paid up shares, Outstanding Convertible Securities/Warrants, depository receipts, locked-in shares, No of shares pledged or otherwise encumbered by promoters, as applicable, shall not be displayed at the time of dissemination on the Stock Exchange website. Also wherever there is 'No' declared by Listed Entity in above table the values will be considered as 'Zero' by default on submission of the format of holding of specified securities.

Note: Note 1 - Infra Trust, having indirect shareholding in the Company, but not holding any equity shares, have been included. Infra Trust holds shares in Central Departmental Stores Pvt. Ltd.

Note 2 - Please note that the post-scheme shareholding pattern of the Company has been calculated on a fully diluted basis after assuming the following:
 (i) Conversion of CCDs and outstanding coupon thereto in FCL
 (ii) Exercise of outstanding warrants in FCL
 (iii) Issue of equity shares to Reliance Retail and Fashion Lifestyle Ltd by way of preferential allotment pursuant to the Scheme; and
 (iv) Issue and exercise of warrants to Reliance Retail and Fashion Lifestyle Ltd by way of preferential allotment pursuant to the Scheme

Note 3 - The post-scheme shareholding pattern of the Company is based on the BENPOS of the Company and the Transferor Companies as on August 28, 2020.

Kindly note that subsequent to August 28, 2020, there has been an invocation of pledge by the lenders with respect to some of the shares held by Ritvika Trading Pvt Ltd (a subsidiary of the Company) in Future Supply Chain Solutions Ltd ('FSCS') pursuant to which 1,07,50,000 shares in FSCS were transferred to the lenders. Said shares were earlier considered as cross-holding and were considered to be cancelled and no shares were to be issued against the same. However the same would now be considered for issuing shares as consideration pursuant to the Scheme. Further, subject to fluctuations in the market price of the shares in future, the possibility of further invocation of pledges in the case of FSCS cannot be ruled out and hence the number of shares considered as cross-holding may stand reduced and the number of shares to be issued as consideration pursuant to the Scheme could increase.

Further, the number of shares to be issued as consideration pursuant to the Scheme is the number based on the BENPOS of the transferor Companies as on August 28, 2020. The final consideration to be discharged by issue of equity shares may fluctuate in the circumstances mentioned above, and would be crystallised basis the shareholding pattern of the Transferor Companies on the Record Date.



Table I - Summary Statement holding of specified securities																		
Category	Category of shareholder	Nos. of shareholders	No. of fully paid up equity shares held	No. of Partly paid-up equity shares held	No. of shares underlying Depository Receipts	Total nos. shares held	Shareholding as a % of total no. of shares (calculated as per SCRR, 1957) As a % of (A+B+C2)	Number of Voting Rights held in each class of securities			No. of Shares Underlying Outstanding convertible securities (including Warrants)	Shareholding, as a % assuming full conversion of convertible securities (as a percentage of diluted share capital) As a % of (A+B+C2)	Number of Locked in shares		Number of Shares pledged or otherwise encumbered *		Number of equity shares held in dematerialized form	
								No of Voting Rights					Total as a % of (A+B+C)	No. (a)	As a % of total Shares held (b)	No. (a)		As a % of total Shares held (b)
								Class: Equity Shares	Class: NIL	Total								
(i)	(ii)	(iii)	(iv)	(v)	(vi)	(vii)=(iv)+(v)+(vi)	(viii)	(ix)			(x)	(xi)=(vii)+(x)	(xii)	(xiii)		(xiv)		
(A)	Promoter & Promoter Group	24	4217411065	0	0	4217411065	40.23	4217411065	0	4217411065	40.23	0	40.23	0	0.00	172800339	4.10	4217411065
(B)	Public	524964	6266377782	0	0	6266377782	59.77	6266377782	0	6266377782	59.77	0	59.77	0	0.00	NA	6252134442	
(C)	Non Promoter- Non Public	0	0	0	0	0	NA	0	0	0	0.00	0	NA	0	0.00	NA	0	0
(C1)	Shares underlying DRs	0	0	0	0	0	NA	0	0	0	0.00	0	NA	0	0.00	NA	0	0
(C2)	Shares held by Employee Trusts	0	0	0	0	0	0.00	0	0	0	0.00	0	0.00	0	0.00	NA	0	0
	Total	524988	10483788847	0	0	10483788847	100.00	10483788847	0	10483788847	100.00	0	100.00	0	0.00	172800339	1.65	10469545507

*represents the number of shares pledged or otherwise encumbered as per the pre-scheme shareholding of Future Enterprise Limited only

The above number does not consider shares held in abeyance in some of the transferor companies



Table II - Statement showing shareholding pattern of the Promoter and Promoter Group																	
Category & Name of the Shareholders	No. of shareholder	No. of fully paid up equity shares held	Partly paid-up equity shares held	Nos. of shares underlying Depository Receipts	Total nos. shares held	Shareholding % calculated as per SCRR, 1957 As a % of (A+B+C2)	Number of Voting Rights held in each class of securities			No. of Shares Underlying & Outstanding convertible securities (including Warrants)	Shareholding, as a % assuming full conversion of convertible securities (as a percentage of diluted share capital) as a % of A+B+C2	Number of Locked in shares		Number of Shares pledged or otherwise encumbered		Number of equity shares held in dematerialized form	
							No of Voting Rights					Total as a % of Total Voting rights	No. (a)	As a % of total Shares held (b)	No. (a)		As a % of total Shares held (b)
							Class: Equity Shares	Class: NIL	Total								
(I)	(II)	(III)	(IV)	(V)	(VI)=(IV)+(V)+(VI)	(VII)	(IX)			(X)	(XI)-(VII)-(X)	(XII)	(XIII)		(XIV)		
(1) Indian																	
(a) Individuals/Hindu undivided Family																	
ASHNI KISHORE BIYANI	11	1495278	0	0	1495278	0.01	1495278	0	1495278	0.01	0	0.01	0	0.00	0	0.00	1495278
AVNI KISHORKUMAR BIYANI		973821	0	0	973821	0.01	973821	0	973821	0.01	0	0.01	0	0.00	0	0.00	973821
KISHORE BIYANI		315845	0	0	315845	0.00	315845	0	315845	0.00	0	0.00	0	0.00	0	0.00	315845
ANIL BIYANI		26684	0	0	26684	0.00	26684	0	26684	0.00	0	0.00	0	0.00	0	0.00	26684
GOPIKSHAN BIYANI		25374	0	0	25374	0.00	25374	0	25374	0.00	0	0.00	0	0.00	0	0.00	25374
LAXMINARAYAN BANSILAL BIYANI		25374	0	0	25374	0.00	25374	0	25374	0.00	0	0.00	0	0.00	0	0.00	25374
RAKESH BIYANI		25374	0	0	25374	0.00	25374	0	25374	0.00	0	0.00	0	0.00	0	0.00	25374
SUNIL BIYANI		25374	0	0	25374	0.00	25374	0	25374	0.00	0	0.00	0	0.00	0	0.00	25374
VJAY BIYANI		25374	0	0	25374	0.00	25374	0	25374	0.00	0	0.00	0	0.00	0	0.00	25374
VIVEK BIYANI		25374	0	0	25374	0.00	25374	0	25374	0.00	0	0.00	0	0.00	0	0.00	25374
SANTOSH BIYANI		1310	0	0	1310	0.00	1310	0	1310	0.00	0	0.00	0	0.00	0	0.00	1310
Central Government/ State Government(s)	0	0	0	0	0	0.00	0	0	0	0.00	0	0.00	0	0.00	0	0.00	0
(c) Financial Institutions/ Banks	0	0	0	0	0	0.00	0	0	0	0.00	0	0.00	0	0.00	0	0.00	0
(d) Any Other (specify)	13	4215915787	0	0	4215915787	40.21	4215915787	0	4215915787	40.21	0	40.21	0	0.00	172800339	4.10	4215915787
1 Bodies Corporates	13	4215915787	0	0	4215915787	40.21	4215915787	0	4215915787	40.21	0	40.21	0	0.00	172800339	4.10	4215915787
FUTURE CORPORATE RESOURCES PRIVATE LIMITED		1673667355	0	0	1673667355	15.96	1673667355	0	1673667355	15.96	0	15.96	0	0.00	13750000	0.82	1673667355
RYKA COMMERCIAL VENTURES PRIVATE LIMITED		875121474	0	0	875121474	8.35	875121474	0	875121474	8.35	0	8.35	0	0.00	0	0.00	875121474
FUTURE CAPITAL INVESTMENT PRIVATE LIMITED		647909585	0	0	647909585	6.18	647909585	0	647909585	6.18	0	6.18	0	0.00	0	0.00	647909585
FUTURE COUPONS PRIVATE LIMITED		538029494	0	0	538029494	5.13	538029494	0	538029494	5.13	0	5.13	0	0.00	0	0.00	538029494
CENTRAL DEPARTMENTAL STORES PRIVATE LIMITED		173620299	0	0	173620299	1.66	173620299	0	173620299	1.66	0	1.66	0	0.00	159050339	91.61	173620299
RSCL TRADING PRIVATE LIMITED		168647284	0	0	168647284	1.61	168647284	0	168647284	1.61	0	1.61	0	0.00	0	0.00	168647284
FUTURE CORPORATE RESOURCES LIMITED		74171416	0	0	74171416	0.71	74171416	0	74171416	0.71	0	0.71	0	0.00	0	0.00	74171416
SRISHTI MALL MANAGEMENT COMPANY PRIVATE LIMIT		26528815	0	0	26528815	0.25	26528815	0	26528815	0.25	0	0.25	0	0.00	0	0.00	26528815
FUTURE IDEAS COMPANY LIMITED		19877481	0	0	19877481	0.19	19877481	0	19877481	0.19	0	0.19	0	0.00	0	0.00	19877481
PII INDUSTRIES LIMITED		2317568	0	0	2317568	0.02	2317568	0	2317568	0.02	0	0.02	0	0.00	0	0.00	2317568
SURPLUS FINVEST PRIVATE LIMITED		2016273	0	0	2016273	0.02	2016273	0	2016273	0.02	0	0.02	0	0.00	0	0.00	2016273
AKAR ESTATE AND FINANCE PRIVATE LIMITED		14962	0	0	14962	0.00	14962	0	14962	0.00	0	0.00	0	0.00	0	0.00	14962
Blusie Prods Private Limited		13993781			13993781	0.13	13993781		13993781	0.13		0.13					13993781
Sub-Total (A)(1)	24	4217411065	0	0	4217411065	40.23	4217411065	0	4217411065	40.23	0	40.23	0	0.00	172800339	4.10	4217411065
(2) Foreign																	
(a) Individuals (Non-Resident Individuals/ Foreign Individuals)	0	0	0	0	0	0.00	0	0	0	0.00	0	0.00	0	0.00	0	0.00	0
(b) Government	0	0	0	0	0	0.00	0	0	0	0.00	0	0.00	0	0.00	0	0.00	0
(c) Institutions	0	0	0	0	0	0.00	0	0	0	0.00	0	0.00	0	0.00	0	0.00	0
(d) Foreign Portfolio Investor	0	0	0	0	0	0.00	0	0	0	0.00	0	0.00	0	0.00	0	0.00	0
(f) Any Other (specify)	0	0	0	0	0	0.00	0	0	0	0.00	0	0.00	0	0.00	0	0.00	0
Sub-Total (A)(2)	0	0	0	0	0	0.00	0	0	0	0.00	0	0.00	0	0.00	0	0.00	0
Total Shareholding of Promoter and Promoter Group (A)= (A)(1)+(A)(2)	24	4217411065	0	0	4217411065	40.23	4217411065	0	4217411065	40.23	0	40.23	0	0.00	172800339	4.10	4217411065



Table III - Statement showing shareholding pattern of the Public shareholder																	
Category & Name of the Shareholders	No. of shareholder	No. of fully paid up equity shares held ¹	Partly paid-up equity shares held	Nos. of shares underlying Depository Receipts	Total nos. shares held	Shareholding % calculated as per SCRR, 1957 As a % of (A+B+C2)	Number of Voting Rights held in each class of securities			No. of Shares Underlying Outstanding convertible securities (including Warrants)	Shareholding, as a % assuming full conversion of convertible securities (as a percentage of diluted share capital) as a % of A+B+C2	Number of Locked in shares		Number of Shares pledged or otherwise encumbered		Number of equity shares held in dematerialized form	
							No of Voting Rights					Total as a % of Total Voting rights	No. (a)	As a % of total Shares held (b)	No. (a)		As a % of total Shares held (b)
							Class: Equity Shares	Class: NIL	Total								
(I)	(II)	(IV)	(V)	(VI)	(VII)=(IV)+(V)+(VI)	(VIII)	(IX)			(X)	(XI)=(VII)+(X)	(XII)		(XIV)			
(1) Institutions																	
(a) Mutual Funds/	7	246698744	0	0	246698744	2.35	246698744	0	246698744	2.35	0	2.35	0	0.00	NA		246698744
IDFC Hybrid Equity Fund		127296802	0	0	127296802	1.21	127296802	0	127296802	1.21	0	1.21	0	0.00	NA		127296802
L And T Mutual Fund Trustee Ltd- L And T Equit		113744521	0	0	113744521	1.08	113744521	0	113744521	1.08	0	1.08	0	0.00	NA		113744521
(b) Venture Capital Funds	0	0	0	0	0	0.00	0	0	0	0.00	0	0.00	0	0.00	NA		0
(c) Alternate Investment Funds	8	516380757	0	0	516380757	4.93	516380757	0	516380757	4.93	0	4.93	0	0.00	NA		516380757
PI Opportunities Fund I		305807144	0	0	305807144	2.92	305807144	0	305807144	2.92	0	2.92	0	0.00	NA		305807144
Pioneer Investment Fund		161892971	0	0	161892971	1.54	161892971	0	161892971	1.54	0	1.54	0	0.00	NA		161892971
(d) Foreign Venture Capital Investors	0	0	0	0	0	0.00	0	0	0	0.00	0	0.00	0	0.00	NA		0
(e) Foreign Portfolio Investors	145	1233499654	0	0	1233499654	11.77	1233499654	0	1233499654	11.77	0	11.77	0	0.00	NA		1233499654
Spectacular Investments Pte Ltd		225088801	0	0	225088801	2.15	225088801	0	225088801	2.15	0	2.15	0	0.00	NA		225088801
Bto Fpi Iii Pte.Ltd.		135542705	0	0	135542705	1.29	135542705	0	135542705	1.29	0	1.29	0	0.00	NA		135542705
Verilwest Sa		141236612	0	0	141236612	1.35	141236612	0	141236612	1.35	0	1.35	0	0.00	NA		141236612
Government Pension Fund Global		121262937	0	0	121262937	1.16	121262937	0	121262937	1.16	0	1.16	0	0.00	NA		121262937
(f) Financial Institutions/ Banks	7	41059826	0	0	41059826	0.39	41059826	0	41059826	0.39	0	0.39	0	0.00	NA		41059826
(g) Insurance Companies	5	179779029	0	0	179779029	1.71	179779029	0	179779029	1.71	0	1.71	0	0.00	NA		179779029
Life Insurance Corporation Of India		174323246	0	0	174323246	1.66	174323246	0	174323246	1.66	0	1.66	0	0.00	NA		174323246
(h) Provident Funds/ Pension Funds	0	0	0	0	0	0.00	0	0	0	0.00	0	0.00	0	0.00	NA		0
(i) Any Other (specify)	0	0	0	0	0	0.00	0	0	0	0.00	0	0.00	0	0.00	NA		0
Sub-Total (B)(1)	172	2217418010	0	0	2217418010	21.15	2217418010	0	2217418010	21.15	0	21.15	0	0.00	NA		2217418010
(2) Central Government/ State Government(s)/ President of India	0	0	0	0	0	0.00	0	0	0	0.00	0	0.00	0	0.00	NA		0
Sub-Total (B)(2)	0	0	0	0	0	0.00	0	0	0	0.00	0	0.00	0	0.00	NA		0
(3) Non-institutions																	
Individuals																	
(a) i. Individual shareholders holding nominal share capital up to Rs. 2 lakhs.	508915	1026221814	0	0	1026221814	9.79	1026221814	0	1026221814	9.79	0	9.79	0	0.00	NA		1012451531
ii. Individual shareholders holding nominal share capital in excess of Rs. 2 lakhs.	1336	490224208	0	0	490224208	4.68	490224208	0	490224208	4.68	0	4.68	0	0.00	NA		489950598
(b) NBFCs registered with RBI	9	21432529	0	0	21432529	0.20	21432529	0	21432529	0.20	0	0.20	0	0.00	NA		21432529
(c) Employee Trusts	0	0	0	0	0	0.00	0	0	0	0.00	0	0.00	0	0.00	NA		0
Overseas Depositories (holding DRs) (balancing figure)	0	0	0	0	0	0.00	0	0	0	0.00	0	0.00	0	0.00	NA		0
(e) Any Other (specify)	14542	2511081221	0	0	2511081221	23.95	2511081221	0	2511081221	23.95	0	23.95	0	0.00	NA		2510881770
1 Trusts	11	24460756	0	0	24460756	0.23	24460756	0	24460756	0.23	0	0.23	0	0.00	NA		24460756
2 Hindu Undivided Family	6790	34513148	0	0	34513148	0.33	34513148	0	34513148	0.33	0	0.33	0	0.00	NA		34477804
Non Resident Indians (Non Repat)	1683	17020219	0	0	17020219	0.16	17020219	0	17020219	0.16	0	0.16	0	0.00	NA		17020219
3 Non Resident Indians (Repatriation)	3939	33152435	0	0	33152435	0.32	33152435	0	33152435	0.32	0	0.32	0	0.00	NA		33121654
5 Office Bearers	18	4028625	0	0	4028625	0.04	4028625	0	4028625	0.04	0	0.04	0	0.00	NA		4028625
6 Other Directors / Relatives	2	1158133	0	0	1158133	0.01	1158133	0	1158133	0.01	0	0.01	0	0.00	NA		1158133
7 IEPF	1	549800	0	0	549800	0.01	549800	0	549800	0.01	0	0.01	0	0.00	NA		549800
8 Clearing Members	510	21477797	0	0	21477797	2.05	21477797	0	21477797	2.05	0	2.05	0	0.00	NA		21477797
9 Other Bodies Corporate	1617	1812700571	0	0	1812700571	17.29	1812700571	0	1812700571	17.29	0	17.29	0	0.00	NA		1812567245
Bennett, Coleman And Company Limited		538523408	0	0	538523408	5.14	538523408	0	538523408	5.14	0	5.14	0	0.00	NA		538523408
idbi Trusteeship Services Limited		408198004	0	0	408198004	3.89	408198004	0	408198004	3.89	0	3.89	0	0.00	NA		408198004
Heritage Foods Limited		180258942	0	0	180258942	1.72	180258942	0	180258942	1.72	0	1.72	0	0.00	NA		180258942
Brand Equity Treaties Limited		160961532	0	0	160961532	1.54	160961532	0	160961532	1.54	0	1.54	0	0.00	NA		160961532
10 Fraction Shares	1	101640	0	0	101640	0.00	101640	0	101640	0.00	0	0.00	0	0.00	NA		101640
11 Foreign Nationals	1	1392	0	0	1392	0.00	1392	0	1392	0.00	0	0.00	0	0.00	NA		1392
12 Foreign Companies	5	367170019	0	0	367170019	3.50	367170019	0	367170019	3.50	0	3.50	0	0.00	NA		367170019
Black River Food 2 Pte. Ltd.		131654875	0	0	131654875	1.26	131654875	0	131654875	1.26	0	1.26	0	0.00	NA		131654875
Nippon Express (South Asia & Oceania) Pte Ltd		126452007	0	0	126452007	1.21	126452007	0	126452007	1.21	0	1.21	0	0.00	NA		126452007
IFC		44564038	0	0	44564038	0.01	44564038	0	44564038	0.01	0	0.01	0	0.00	NA		44564038
13 Unclaimed Share Account	4	1446686	0	0	1446686	0.01	1446686	0	1446686	0.01	0	0.01	0	0.00	NA		1446686
Sub-Total (B)(3)	524792	4048959772	0	0	4048959772	38.62	4048959772	0	4048959772	38.62	0	38.62	0	0.00	NA		4034716432
Total Public Shareholding (B)-(B)(1)-(B)(2)-(B)(3)	524964	6266377782	0	0	6266377782	59.77	6266377782	0	6266377782	59.77	0	59.77	0	0.00	NA		6252134442

*Subject to rounding off



Table IV - Statement showing shareholding pattern of the Non Promoter- Non Public shareholder																	
Category & Name of the Shareholders	No. of shareholder	No. of fully paid up equity shares held	Partly paid-up equity shares held	Nos. of shares underlying Depository Receipts	Total nos. shares held	Shareholding % calculated as per SCRR, 1957 As a % of (A+B+C2)	Number of Voting Rights held in each class of securities			No. of Shares Underlying Outstanding convertible securities (including Warrants)	Shareholding, as a % assuming full conversion of convertible securities (as a percentage of diluted share capital) as a % of A+B+C2	Number of Locked in shares		Number of Shares pledged or otherwise encumbered		Number of equity shares held in dematerialized form	
							No of Voting Rights					Total as a % of Total Voting rights	No. (a)	As a % of total Shares held (b)	No. (a)		As a % of total Shares held (b)
							Class: Equity Shares	Class: NIL	Total								
(I)	(III)	(IV)	(V)	(VI)	(VII)=(IV)+(V)+(VI)	(VIII)	(IX)			(X)	(XI)=(VII)+(X)	(XII)		(XIV)			
(1) Custodian/DR Holder	0			0	0	0.00	0	0	0	0.00	0	0.00	0	0.00	0	0.00	0
(a) Name of DR Holder (if available)																	
(2) Employee Benefit Trust (under SEBI (Share based Employee Benefit) Regulations, 2014)	0	0	0	0	0	0.00	0	0	0	0.00	0	0.00	0	0.00	0	0.00	0
(a)																	
Total Non-Promoter- Non Public Shareholding (C= C(1)+(2))	0	0	0	0	0	0.00	0	0	0	0.00	0	0.00	0	0.00	0	0.00	0



Table V - Statement showing details of Significant Beneficial Owners (SBOs)											
Sr. No	Details of the SBO (i)		Details of the registered owner (ii)			Details of holding/ exercise of right of the SBO in the reporting company, whether direct or indirect*: (iii)				Date of creation / acquisition of significant beneficial interest# (iv)	
	Name	Nationality	Name	PAN/ Passport No. in case of a foreign national	Nationality	Shares	Voting Rights	Whether by virtue of: Rights on distributable dividend or any other distribution	Exercise of control		Exercise of significant influence
1	Kishore Biyani	India	Central Departmental Stores Private Limited		India	0	0		No	Yes	31-03-2017



Shareholding Pattern under Regulation 31 of SEBI (Listing Obligations and Disclosure Requirements) Regulations, 2015

1	Name of Listed Entity : Future Enterprises Limited - (Pre & Post Scheme)
2	Scrip Code/Name of Scrip/Class of Security: 570002 / FELDVR
3	Share Holding Pattern Filed under: Reg. 31(1)(a) / Reg. 31(1)(b) / Reg.31(1)(c)
a.	If under 31(1)(b) then indicate the report for Quarter ending: 29/08/2020
	If under 31(1)(c) then indicate date of allotment / extinguishment:
4	Declaration: The Listed entity is required to submit the following declaration to the extent of submission of information:-

	Particulars	Yes*	No*
1	Whether the Listed Entity has issued any partly paid up shares?		No
2	Whether the Listed Entity has issued any Convertible Securities or Warrants?		No
3	Whether the Listed Entity has any shares against which depository receipts are issued?		No
4	Whether the Listed Entity has any shares in locked-in?		No
5	Whether any shares held by promoters are pledge or otherwise encumbered?		No
6	Whether company has equity shares with differential voting rights?	Yes	
7	Whether the listed entity has any significant beneficial owner?	Yes	

* If the Listed Entity selects the option 'No' for the questions above, the columns for the partly paid up shares, Outstanding Convertible Securities/Warrants, depository receipts, locked-in shares, No of shares pledged or otherwise encumbered by promoters, as applicable, shall not be displayed at the time of dissemination on the Stock Exchange website. Also wherever there is 'No' declared by Listed Entity in above table the values will be considered as 'Zero' by default on submission of the format of holding of specified securities.

Note:	<p>Note 1 - The number of shareholders under the category 'Promoter / Promoter Group' as mentioned herein shareholders, is different from the number of shareholders reflected under the said category in the beneficiary position received from the R & T Agent, since (1) the shareholders under 'Promoter and Promoter Group' holding Equity shares and Class B (Series 1) Shares in multiple folios have been clubbed in this Report. (2) Infra Trust, having indirect shareholding in the Company, but not holding any Class B (Series 1) shares, have been included. Infra Trust hold shares in Central Departmental Stores Pvt. Ltd.</p> <p>Note 2 - There will be no change in the shareholding pattern of Class B shares of Future Enterprises Limited pursuant to the Scheme, since no Class B shares are being issued by Future Enterprises Limited under the Composite Scheme of Arrangement. Hence, the pre and post Scheme shareholding pattern of Future Enterprises Limited will remain the same</p> <p>Note 3 - The shareholding pattern is based on BENPOS of the Company as on August 28, 2020</p>
--------------	---



Table I - Summary Statement holding of specified securities

Category	Category of shareholder	Number of shareholders	No. of fully paid up equity shares held	No. of Partly paid-up equity shares held	No. of shares underlying Depository Receipts	Total nos. shares held	Shareholding as a % of total no. of shares (calculated as per SCRR, 1957)	Number of Voting Rights held in each class of securities				No. of Shares Underlying Outstanding convertible securities (including Warrants)	Shareholding, as a % assuming full conversion of convertible securities (as a percentage of diluted share capital)	Number of Locked in shares		Number of Shares pledged or otherwise encumbered		Number of equity shares held in dematerialised form
								No of Voting Rights			Total as a % of (A+B+C)			No. (a)	As a % of total Shares held(b)	No. (a)	As a % of total Shares held(b)	
								Equity	Class B (Series 1)	Total								
(I)	(II)	(III)	(IV)	(V)	(VI)	(VII) = (IV)+(V)+ (VI)	(VIII)As a % of (A+B+C2)	(IX)				(X)	(XI)= (VII)+(X) As a % of (A+B+C2)	(XII)		(XIII)		(XIV)
(A)	Promoter & Promoter Group	15	28,436,580	0	0	28,436,580	72.22	201,518,191	21,327,435	222,845,626	46.00	0	72.22	0	0.00	0	0.00	28,436,580
(B)	Public	16,129	10,938,099	0	0	10,938,099	27.78	253,412,210	8,203,574	261,615,784	54.00	0	27.78	0	0.00	0	0.00	10,881,945
(C)	Non Promoter - Non Public	0	0	0	0	0	0.00	0	0	0	0.00	0	0	0	0.00	0	0.00	0
(C1)	Shares Underlying DRs	0	0	0	0	0	0.00	0	0	0	0.00	0	0	0	0.00	0	0.00	0
(C2)	Shares Held By Employee Trust	0	0	0	0	0	0.00	0	0	0	0.00	0	0	0	0.00	0	0.00	0
	Total	16,144	39,374,679	0	0	39,374,679	100.00	454,930,401	29,531,009	484,461,410	100.00	0	100.00	0	0.00	0	0.00	39,318,525



Table II (I)(a)- Statement showing shareholding pattern of the Promoter and Promoter Group

Category	Category & Name of shareholders	Nos. of shareholders	No. of fully paid up equity shares held	No. of Partly paid-up equity shares held	No. of shares underlying Depository Receipts	Total nos. shares held	Shareholding as a % of total no. of shares (calculated as per SCRR, 1957)	Number of Voting Rights held in each class of securities			No. of Shares Underlying Outstanding convertible securities (including Warrants)	Shareholding, as a % assuming full conversion of convertible securities (as a percentage of diluted share capital)	Number of Locked in shares		Number of Shares pledged or otherwise encumbered		Number of equity shares held in dematerialised form	
								No of Voting Rights					Total as a % of (A+B+C)	No. (a)	As a % of total Shares held (b)	No. (a)		As a % of total Shares held (b)
								Equity	Class B (Series I)	Total								
	(I)	(III)	(IV)	(V)	(VI)	(VII) = (IV)+(V)+ (VI)	(VIII) As a % of (A+B+C2)	(IX)			(X)	(XI)= (VII)+(X) As a % of (A+B+C2)	(XII)		(XIII)	(XIV)		
1	Indian																	
(a)	Individuals / Hindu Undivided Family	9	88,115	0	0	88,115	0.22	0	66,086	66,086	0.01	0	0.22	0	0.00	0	0.00	88,115
	Anil Biyani	1	2,121	0	0	2,121	0.01	0	1,591	1,591	0.00	0	0.01	0	0.00	0	0.00	2,121
	Ashni Kishore Biyani	1	71,147	0	0	71,147	0.18	0	53,360	53,360	0.01	0	0.18	0	0.00	0	0.00	71,147
	Gopikishan Biyani	1	2,121	0	0	2,121	0.01	0	1,591	1,591	0.00	0	0.01	0	0.00	0	0.00	2,121
	Kishore Biyani	1	2,121	0	0	2,121	0.01	0	1,591	1,591	0.00	0	0.01	0	0.00	0	0.00	2,121
	Laxminarayan Biyani	1	2,121	0	0	2,121	0.01	0	1,591	1,591	0.00	0	0.01	0	0.00	0	0.00	2,121
	Rakesh Biyani	1	2,121	0	0	2,121	0.01	0	1,591	1,591	0.00	0	0.01	0	0.00	0	0.00	2,121
	Sunil Biyani	1	2,121	0	0	2,121	0.01	0	1,590	1,590	0.00	0	0.01	0	0.00	0	0.00	2,121
	Vijay Biyani	1	2,121	0	0	2,121	0.01	0	1,591	1,591	0.00	0	0.01	0	0.00	0	0.00	2,121
	Vivek Biyani	1	2,121	0	0	2,121	0.01	0	1,590	1,590	0.00	0	0.01	0	0.00	0	0.00	2,121
(b)	Central Government / State Government(s)	0	0	0	0	0	0.00	0	0	0	0.00	0	0.00	0	0.00	0	0.00	0
(c)	Financial Institutions / Banks	0	0	0	0	0	0.00	0	0	0	0.00	0	0.00	0	0.00	0	0.00	0
(d)	Any Other (Specify)	6	28,348,465	0	0	28,348,465	72.00	201,518,191	21,261,349	222,779,540	45.98	0	72.00	0	0.00	0	0.00	28,348,465
	Bodies Corporate	6	28,348,465	0	0	28,348,465	72.00	201,518,191	21,261,349	222,779,540	45.98	0	72.00	0	0.00	0	0.00	28,348,465
	Central Departmental Stores Private Limited	1	25,441,753	0	0	25,441,753	64.61	173,619,049	19,081,315	192,700,364	39.78	0	64.61	0	0.00	0	0.00	25,441,753
	Future Corporate Resources Private Limited (*)	1	2,879,503	0	0	2,879,503	7.31	27,820,408	2,159,627	29,980,035	6.19	0	7.31	0	0.00	0	0.00	2,879,503
	Surplus Finvest Private Limited	1	27,009	0	0	27,009	0.07	77,534	20,257	97,791	0.02	0	0.07	0	0.00	0	0.00	27,009
	Future Capital Investment Private Limited	1	100	0	0	100	0.00	100	75	175	0.00	0	0.00	0	0.00	0	0.00	100
	Ryka Commercial Ventures Private Limited	1	100	0	0	100	0.00	100	75	175	0.00	0	0.00	0	0.00	0	0.00	100
	Akar Estate And Finance Private Limited	1	0	0	0	0	0.00	1,000	0	1,000	0.00	0	0.00	0	0.00	0	0.00	0
	Trust	0	0	0	0	0	0.00	0	0	0	0.00	0	0.00	0	0.00	0	0.00	0
	Infra Trust (^)	0	0	0	0	0	0.00	0	0	0	0.00	0	0.00	0	0.00	0	0.00	0
	Retail Trust (^)	0	0	0	0	0	0.00	0	0	0	0.00	0	0.00	0	0.00	0	0.00	0
	Lifestyle Trust (^)	0	0	0	0	0	0.00	0	0	0	0.00	0	0.00	0	0.00	0	0.00	0
	Consumer Goods Trust (^)	0	0	0	0	0	0.00	0	0	0	0.00	0	0.00	0	0.00	0	0.00	0
	Sub Total (A)(1)	15	28,436,580	0	0	28,436,580	72.22	201,518,191	21,327,435	222,845,626	46.00	0	72.22	0	0.00	0	0.00	28,436,580
2	Foreign										0.00							
(a)	Individuals (Non-Resident Individuals / Foreign Individuals)	0	0	0	0	0	0.00	0	0	0	0.00	0	0.00	0	0.00	0	0.00	0
(b)	Government	0	0	0	0	0	0.00	0	0	0	0.00	0	0.00	0	0.00	0	0.00	0
(c)	Institutions	0	0	0	0	0	0.00	0	0	0	0.00	0	0.00	0	0.00	0	0.00	0
(d)	Foreign Portfolio Investor	0	0	0	0	0	0.00	0	0	0	0.00	0	0.00	0	0.00	0	0.00	0
(e)	Any Other (Specify)	0	0	0	0	0	0.00	0	0	0	0.00	0	0.00	0	0.00	0	0.00	0
	Sub Total (A)(2)	0	0	0	0	0	0.00	0	0	0	0.00	0	0.00	0	0.00	0	0.00	0
	Total Shareholding Of Promoter And Promoter Group (A)= (A)(1)+(A)(2)	15	28,436,580	0	0	28,436,580	72.22	201,518,191	21,327,435	222,845,626	46.00	0	72.22	0	0.00	0	0.00	28,436,580

(*) In pursuance of Scheme of Amalgamation under Sections 230 to 232 of the Companies Act, 2013 read with Rules made thereunder, M/s. Future Corporate Resources Limited, M/s. PII Industries Limited, M/s. Manz Retail Private Limited, M/s. Weavette Business Ventures Limited, M/s. ESSES Commercial Private Limited, M/s. Gargi Business Ventures Private Limited were amalgamated with M/s. Suhani Trading and Investment Consultants Private Limited ("the Transferee Company" / "Suhani") which was approved by the Hon'ble National Company Law Tribunal at Mumbai Bench and was made effective on 14th November, 2017. Further "Suhani" change the name from 'Suhani Trading and Investment Consultants Private Limited' to 'Future Corporate Resources Private Limited' w.e.f. 11th

(^) As per disclosures under the SEBI (Substantial Acquisition of Shares and Takeovers) Regulations, 2011, furnished by the Promoters / PACs

Details of Shares which remain unclaimed may be given hear along with details such as number of shareholders, outstanding shares held in demat/unclaimed suspense account, voting rights which are frozen etc.

Note:

(1) PAN would not be displayed on website of Stock Exchanges)

(2) The term 'Encumbrance' has the same meaning as assigned under regulation 28(3) of SEBI (Substantial Acquisition of Shares and Takeovers) Regulations, 2011.



Table III - Statement showing shareholding pattern of the Public shareholder

Category	Category & Name of shareholders	Nos. of shareholders	No. of fully paid up equity shares held	No. of Partly paid-up equity shares held	No. of shares underlying Depository Receipts	Total nos. shares held	Shareholding as a % of total no. of shares (calculated as per SCRR, 1957)	Number of Voting Rights held in each class of securities			No. of Shares Underlying Outstanding convertible securities (including Warrants)	Shareholding, as a % assuming full conversion of convertible securities (as a percentage of diluted share capital)	Number of Locked in shares		Number of Shares pledged or otherwise encumbered		Number of equity shares held in dematerialised form	
								No of Voting Rights					Total as a % of (A+B+C)	No. (a)	As a % of total Shares held (b)	No. (a)		As a % of total Shares held (b)
								Equity	Class B (Series 1)	Total								
	(I)	(III)	(IV)	(V)	(VI)	(VII) = (IV)+(V)+ (VI)	(VIII) As a % of (A+B+C2)	(IX)			(X)	(XI)= (VII)+(X) As a % of (A+B+C2)	(XII)		(XIII)	(XIV)		
1	Institutions																	
	(a) Mutual Fund	2	75,050	0	0	75,050	0.19	4,797,812	56,288	4,854,100	1.00	0	0	0.00	0	0.00	75,050	
	(b) Venture Capital Funds	0	0	0	0	0	0.00	0	0	0	0.00	0	0	0.00	0	0.00	0	
	(c) Alternate Investment Funds	0	0	0	0	0	0.00	0	0	0	0.00	0	0	0.00	0	0.00	0	
	(d) Foreign Venture Capital Investors	0	0	0	0	0	0.00	0	0	0	0.00	0	0	0.00	0	0.00	0	
	(e) Foreign Portfolio Investor	0	0	0	0	0	0.00	2,985,826	0	2,985,826	0.62	0	0	0.00	0	0.00	0	
	(f) Financial Institutions / Banks	0	0	0	0	0	0.00	19,323,259	0	19,323,259	3.99	0	0	0.00	0	0.00	0	
	(g) Insurance Companies	2	97,391	0	0	97,391	0.25	7,297,294	73,043	7,370,337	1.52	0	0	0.00	0	0.00	97,391	
	(h) Provident Funds/ Pension Funds	0	0	0	0	0	0.00	0	0	0	0.00	0	0	0.00	0	0.00	0	
	(i) Any Other (Specify)	0	0	0	0	0	0.00	0	0	0	0.00	0	0	0.00	0	0.00	0	
	Sub Total (B)(1)	4	172,441	0	0	172,441	0.44	34,404,191	129,331	34,533,522	7.13	0	0	0.00	0	0.00	172,441	
2	Central Government/ State Government(s)/ President of India	0	0	0	0	0	0.00	0	0	0	0.00	0	0	0.00	0	0.00	0	
	Sub Total (B)(2)	0	0	0	0	0	0.00	0	0	0	0.00	0	0	0.00	0	0.00	0	
3	Non-Institutions											0						
	(a) Individuals																	
	i. Individual shareholders holding nominal share capital up to Rs. 2 lakhs.	15,426	5,295,907	0	0	5,295,907	13.45	55,122,550	3,971,930	59,094,480	12.20	0	0	0.00	0	0.00	5,240,063	
	ii. Individual shareholders holding nominal share capital in excess of Rs. 2 lakhs.	12	2,947,732	0	0	2,947,732	7.49	33,701,634	2,210,799	35,912,433	7.41	0	0	0.00	0	0.00	2,947,732	
				0	0	0	0.00			0	0.00	0	0	0.00	0	0.00	0	
				0	0	0	0.00			0	0.00	0	0	0.00	0	0.00	0	
	(b) NBFCs registered with RBI	0	0	0	0	0	0.00	450,718	0	450,718	0.09	0	0	0.00	0	0.00	0	
	(c) Employee Trusts	0	0	0	0	0	0.00	0	0	0	0.00	0	0	0.00	0	0.00	0	
	(d) Overseas Depositories (holding DRs) (balancing figure)	0	0	0	0	0	0.00	0	0	0	0.00	0	0	0.00	0	0.00	0	



Category	Category & Name of shareholders	Nos. of shareholders	No. of fully paid up equity shares held	No. of Partly paid-up equity shares held	No. of shares underlying Depository Receipts	Total nos. shares held	Shareholding as a % of total no. of shares (calculated as per SCRR, 1957)	Number of Voting Rights held in each class of securities			No. of Shares Underlying Outstanding convertible securities (including Warrants)	Shareholding, as a % assuming full conversion of convertible securities (as a percentage of diluted share capital)	Number of Locked in shares		Number of Shares pledged or otherwise encumbered		Number of equity shares held in dematerialised form	
								No of Voting Rights					Total as a % of (A+B+C)	No. (a)	As a % of total Shares held (b)	No. (a)		As a % of total Shares held (b)
								Equity	Class B (Series I)	Total								
(I)	(II)	(III)	(IV)	(V)	(VI)	(VII) = (IV)+(V)+ (VI)	(VIII) As a % of (A+B+C2)	(IX)			(X)	(XI)= (VII)+(X) As a % of (A+B+C2)	(XII)		(XIII)	(XIV)		
(c)	Any Other (Specify)	687	2,522,019	0	0	2,522,019	6.41	129,733,117	1,891,514	127,127,338	26.24	0	6.41	0	0.00	0	0.00	2,521,709
	IEPF	1	54,776	0	0	54,776	0.14	549,800	41,082	590,882	0.12	0	0.14	0	0.00	0	0.00	54,776
	Trusts	1	127	0	0	127	0.00	555	95	650	0.00	0	0.00	0	0.00	0	0.00	127
	Hindu Undivided Family	229	147,550	0	0	147,550	0.37	4,497,292	110,663	110,662	0.02	0	0.37	0	0.00	0	0.00	147,550
	Non Resident Indians (Non Repat)	115	36,074	0	0	36,074	0.09	777,330	27,055	804,385	0.17	0	0.09	0	0.00	0	0.00	36,074
	Non Resident Indians (Repat)	98	45,907	0	0	45,907	0.12	1,600,552	34,430	1,634,982	0.34	0	0.12	0	0.00	0	0.00	45,907
	Director or Director's Relatives	0	0	0	0	0	0.00	978,133	0	978,133	0.20	0	0.00	0	0.00	0	0.00	0
	Clearing Member	61	279,869	0	0	279,869	0.71	7,382,756	209,902	7,592,658	1.57	0	0.71	0	0.00	0	0.00	279,869
	Bodies Corporate	182	1,957,716	0	0	1,957,716	4.97	113,946,699	1,468,287	115,414,986	23.82	0	4.97	0	0.00	0	0.00	1,957,406
	United Credit Securities Limited		1,381,597	0	0	1,381,597	3.51	3,999,941	27,055	4,026,996	0.83	0	3.51	0	0.00	0	0.00	1,381,597
	Sub Total (B)(3)	16,125	10,765,658	0	0	10,765,658	27.34	219,008,019	8,074,243	222,584,969	45.94	0	27.34	0	0.00	0	0.00	10,709,504
	Total Public Shareholding (B)= (B)(1)+(B)(2)+(B)(3)	16,129	10,938,099	0	0	10,938,099	27.78	253,412,210	8,203,574	257,118,491	53.07	0	27.78	0	0.00	0	0.00	10,881,945

Details of the shareholders acting as persons in Concert including their Shareholding (No. and %):

Details of Shares which remain unclaimed may be given hear along with details such as number of shareholders, outstanding shares held in demat/unclaimed suspense account, voting rights which are frozen etc.

No. of shareholders	No. of Shares held
0	0

Note:

(1) PAN would not be displayed on website of Stock Exchange(s).

(2) The above format needs to be disclosed along with the name of following persons: Institutions/Non Institutions holding more than 1% of total number of shares

(3) W.r.t. the information pertaining to Depository Receipts, the same may be disclosed in the respective columns to the extent information available and the balance to be disclosed as held by custodian.



Table IV - Statement showing shareholding pattern of the Non Promoter- Non Public shareholder

Category	Category & Name of shareholders	Nos. of shareholders	No. of fully paid up equity shares held	No. of Partly paid-up equity shares held	No. of shares underlying Depository Receipts	Total nos. shares held	Shareholding as a % of total no. of shares (calculated as per SCRR, 1957)	Number of Voting Rights held in each class of securities				No. of Shares Underlying Outstanding convertible securities (including Warrants)	Shareholding, as a % assuming full conversion of convertible securities (as a percentage of diluted share capital)	Number of Locked in shares		Number of Shares pledged or otherwise encumbered		Number of equity shares held in dematerialised form
								No of Voting Rights			Total as a % of (A+B+C)			No. (a)	As a % of total Shares held (b)	No. (a)	As a % of total Shares held (b)	
								Equity	Class B (Series 1)	Total								
	(I)	(III)	(IV)	(V)	(VI)	(VII) = (IV)+(V)+(VI)	(VIII) As a % of (A+B+C2)	(IX)				(X)	(XI)= (VII)+(X) As a % of (A+B+C2)	(XII)		(XIII)		(XIV)
1	Custodian/DR Holder	0	0	0	0	0	0.00	0	0	0	0	0	0.00	0	0.00	0	0.00	0
2	Employee Benefit Trust (under SEBI (Share based Employee Benefit) Regulations, 2014)	0	0	0	0	0	0.00	0	0	0	0.00	0	0.00	0	0.00	0	0.00	0
	Total Non-Promoter- Non Public Shareholding (C)= (C)(1)+(C)(2)	0	0	0	0	0	0.00	0	0	0	0.00	0	0.00	0	0.00	0	0.00	0

Note:

- (1) PAN would not be displayed on website of Stock Exchange(s).
- (2) The above format needs to disclose name of all holders holding more than 1% of total number of shares
- (3) W.r.t. the information pertaining to Depository Receipts, the same may be disclosed in the respective columns to the extent information available



Table V - Statement showing details of significant beneficial owners (SBOs)														
Sr. No.	Details of the SBO				Details of the registered owner				Details of holding/ exercise of right of the SBO in the reporting company, whether direct or indirect*:					Date of creation / acquisition of significant beneficial interest
	Name	Passport No. in case of a foreign national	Nationality	Nationality (Applicable in case of Any other is selected)	Name	Passport No. in case of a foreign national	Nationality	Nationality (Applicable in case of Any other is selected)	Whether by virtue of:					
									Shares	Voting rights	Rights on distributable dividend or any other distribution	Exercise of control	Exercise of significant influence	
significant beneficial owners														
1	Kishore Biyani	N.A.	India		Central Departmental Stores Private Limited	N.A.	India		0	0		No	Yes	31/03/2017



RELIANCE RETAIL VENTURES LIMITED (PRE-SCHEME - WITHOUT PAN)

(There will be no change in the shareholding pattern of Reliance Retail Ventures Limited pursuant to the Scheme, since no shares are being issued by Reliance Retail Ventures Limited under the Composite Scheme of Arrangement. Hence, the pre and post Scheme shareholding pattern of Reliance Retail Ventures Limited will remain the same)

Format of holding of specified securities

Name of Listed Entity:		Reliance Retail Ventures Limited (Unlisted company)
1	Scrip Code/Name of Scrip/Class of Security	EQUITY SHARES (Unlisted)
2	Share Holding Pattern Filed under : Reg 31(1)(a) / Reg 31(1)(b) / Reg 31(1)(c)	This is pre-scheme shareholding pattern filed as per the requirements of Stock Exchanges prescribed in accordance with SEBI Circular dated March 10, 2017 relating to Schemes of Arrangement by Listed entities. This shareholding pattern is based on the shareholding data as on September 7, 2020
3	a. If under 31(1)(b) then indicate the report for the quarter ending	
	b. If under 31(1)(c) then indicate the date of allotment / extinguishment	

Particulars	Yes	No
1 Whether the Listed Entity has issued any partly paid up shares?		✓
2 Whether the Listed Entity has issued any Convertible Securities or Warrants?		✓
3 Whether the Listed Entity has any shares against which depository receipts are issued?		✓
4 Whether the Listed Entity has any shares in locked-in?		✓
5 Whether any shares held by promoters are pledge or otherwise encumbered?		✓
6 Whether the Listed Entity has issued any Differential Voting Rights?		✓
7 Whether the listed entity has any significant beneficial owner?	✓	



For Reliance Retail Ventures Limited

[Handwritten Signature]

K Sridhar
Company Secretary (FCS: 4316)

RELIANCE RETAIL VENTURES LIMITED
Table 1 - Summary Statement holding of specified securities

Category (I)	Category of Shareholder (II)	Nos. of shareholders (III)	No. of fully paid up equity shares held (IV)	No. of Partly paid-up equity shares held (V)	No. of shares underlying Depository Receipts (VI)	Total nos. shares held (VII) = (IV) + (V) + (VI)	Shareholding as a % of total no. of shares (calculated as per SCRR, 1957) (VIII) As a % of (A+B+C2)	Number of Voting Rights in each class of securities (IX)			No. of Shares Underlying Outstanding convertible securities (including Warrants) (X)	Shareholding, as a % assuming full conversion of convertible securities as a percentage of diluted share capital (XI) = (VIII) + (X) As a % of (A+B+C2)	Number of Locked in shares (XII)		Number of Shares pledged or otherwise encumbered (XIII)	Number of equity shares held in dematerialized form (XIV)		
								Number of Voting		Total as a % of (A+B+C)			No.	As a % of total Shares held (b)			No.	As a % of total Shares held (a)
								Class X (Equality)	Class Y									
(A)	Primate & Promoter Group	5	583 77 58 520	0	0	583 77 58 520	94.604	0	583 77 58 520	0	94.604	0	0	0	583 77 58 520			
(B)	Public	2	33 30 00 000	0	0	33 30 00 000	5.396	0	33 30 00 000	0	5.396	0	0	0	33 30 00 000			
(C)	Non Promoter-Non Public	0	0	0	0	0	0	0	0	0	0	0	0	0	0			
(C1)	Shares underlying DRS	0	0	0	0	0	0	0	0	0	0	0	0	0	0			
(C2)	Shares held by Employee Trusts	0	0	0	0	0	0	0	0	0	0	0	0	0	0			
	Total	7	617 07 58 520	0	0	617 07 58 520	100.000	0	617 07 58 520	0	100.000	0	0	0	617 07 58 520			

* - Includes 4 nominee shareholders holding 1 equity share each on behalf of Reliance Industries Limited

For Reliance Retail Ventures Limited

M. Bhatnagar
Company Secretary (FCS-4316)



RELIANCE RETAIL VENTURES LIMITED

Table II - Statement showing shareholding pattern of the Promoter and Promoter Group

(A)	Category & Name of the shareholders (B)	Nos. of shares held (C)	Nos. of fully paid up equity shares held (D)	Nos. of Partly paid-up equity shares held (E)	Nos. of shares underlying Depository Receipt (F)	Total nos. shares held (G) (D+E+F)	Shareholding % calculated as per SEBI (A-B-C-D-E-F) (H)	Number of Voting Rights		Shareholding, as a % assuming full conversion of convertible securities (I)	Shareholding, as a % (as a percentage of diluted share capital) (J) (VI+VII) as a % of (A+B+C+I+J)	No. of Shares Underlying Outstanding securities (including Warrants) (K)	Number of Shares Locked in		Number of Shares pledged or encumbered (L)	Number of equity shares held in dematerialized form (M)
								Total as a % of rights					As a % of Shares held (N)	As a % of Total Shares held (O)		
								Class Y	Total							
(C)	Indian	4	4	0	0	4	0.00	0	0	0	0	0	0	0	0	0
(D)	(i) Individuals (Other than Family*)	0	0	0	0	0	0.00	0	0	0	0	0	0	0	0	0
(E)	(ii) Central Government/State Government(s)	0	0	0	0	0	0.00	0	0	0	0	0	0	0	0	0
(F)	(iii) Foreign Institutional Investors (FII)/Foreign Venture Capital Investors (FVCI)	0	0	0	0	0	0.00	0	0	0	0	0	0	0	0	0
(G)	(iv) All Other Investors	0	0	0	0	0	0.00	0	0	0	0	0	0	0	0	0
(H)	(I) Bodies Corporate	5	583,77,58,516	0	0	583,77,58,516	94.604	583,77,58,520	94.604	94.604	0	0	0	0	0	583,77,58,516
(I)	Subs (of A)(I)	5	583,77,58,516	0	0	583,77,58,516	94.604	583,77,58,520	94.604	94.604	0	0	0	0	0	583,77,58,516
(J)	Foreign	0	0	0	0	0	0.00	0	0	0	0	0	0	0	0	0
(K)	(i) Individuals (Name, Resident/Non-Resident Individual)	0	0	0	0	0	0.00	0	0	0	0	0	0	0	0	0
(L)	(ii) Bodies Corporate	0	0	0	0	0	0.00	0	0	0	0	0	0	0	0	0
(M)	(iii) Foreign Portfolio Investor	0	0	0	0	0	0.00	0	0	0	0	0	0	0	0	0
(N)	(iv) All Other Investors (V)	0	0	0	0	0	0.00	0	0	0	0	0	0	0	0	0
(O)	Sub-Total (A)(I)	5	583,77,58,516	0	0	583,77,58,516	94.604	583,77,58,520	94.604	94.604	0	0	0	0	0	583,77,58,516
(P)	Partly Shareholding of Promoter and Promoter Group (A)(I)+(A)(II)	5	583,77,58,526	0	0	583,77,58,526	94.604	583,77,58,526	94.604	94.604	0	0	0	0	0	583,77,58,526

* They are nominee shareholders holding 7 equity shares each, on behalf of Reliance Industries Limited

Details of Shares which remain unclaimed may be given along with details such as number of shareholders, outstanding shares held in dematerialized form, account, voting rights which are frozen etc. - Nil

Note: (1) The weight not be disclosed on website of Stock Exchanges.

(2) The term "Investment" has its own meaning as assigned under regulation 30(3) of SEBI (Substantial Acquisition of Shares and Takeovers) Regulations, 2011.



For Reliance Retail Ventures Limited

K. Sidhar
Company Secretary (FCS-4316)

RELANCE RETAIL VENTURES LIMITED
Table III - Statement showing shareholding pattern of the Public shareholder

(B)	Category & Name of the shareholder (A)	No. of shares held (V)	No. of fully paid up equity shares held (VI)	No. of Partly paid-up equity shares held (VII)	No. of shares underlying Depository Receipts (VIII)	Total nos. shares held (VII)+(VIII) (IX)	Shareholding % calculated as per SCRR, 1957 As a % of (A+B+C2) (X)	Number of Voting Rights		Shareholding, as a % assuming full conversion of convertible securities as a percentage of diluted share capital (Z)=(Y)+(X) as a % of (A+B+C2)	Number of Locked in shares (III)	Number of Shares pledged or otherwise encumbered (IV)	Number of Shares held (Not applicable) (B)	Number of equity shares held in dematerialized form (XIV)
								Class (Equity) (X)	Total % of Total Voting rights (XI)					
(1)	Institutions													
	(a) Mutual Funds/UTI	0	0	0	0	0	0.00	0	0.00	0	0	0	0	0
	(b) Venture Capital Funds	0	0	0	0	0	0.00	0	0.00	0	0	0	0	0
	(c) Alternate Investment Funds	0	0	0	0	0	0.00	0	0.00	0	0	0	0	0
	(d) Foreign Venture Capital Investors	0	0	0	0	0	0.00	0	0.00	0	0	0	0	0
	(e) Foreign Portfolio Investors	0	0	0	0	0	0.00	0	0.00	0	0	0	0	0
	(f) Financial Institutions/Banks	0	0	0	0	0	0.00	0	0.00	0	0	0	0	0
	(g) Insurance Companies	0	0	0	0	0	0.00	0	0.00	0	0	0	0	0
	(h) Credit Institutions/ Pension Funds	0	0	0	0	0	0.00	0	0.00	0	0	0	0	0
	(i) Any Other (Specify)	0	0	0	0	0	0.00	0	0.00	0	0	0	0	0
	Sub-Total (B)(1)													
(2)	Central Government/State Government/(A) President of India	0	0	0	0	0	0.00	0	0.00	0	0	0	0	0
	Sub-Total (B)(2)													
(3)	Non-Institutions													
	(a) Individuals - (i) Individual shareholders holding financial shares equal to Rs. 2 lakhs.	0	0	0	0	0	0.00	0	0.00	0	0	0	0	0
	(ii) Individual shareholders holding shares equal to more than Rs. 2 lakhs.	0	0	0	0	0	0.00	0	0.00	0	0	0	0	0
	(b) Partners registered with RBI	0	0	0	0	0	0.00	0	0.00	0	0	0	0	0
	(c) Employee Trusts	0	0	0	0	0	0.00	0	0.00	0	0	0	0	0
	(d) Overseas Depositories (holding DHS) (backing figure)	0	0	0	0	0	0.00	0	0.00	0	0	0	0	0
	(e) Any Other (Specify)	0	0	0	0	0	0.00	0	0.00	0	0	0	0	0
	(i) Bodies Corporate													
	(ii) Venture Capital/Private Equity Limited	1	29 70 00 000	0	0	29 70 00 000	4.813	29 70 00 000	4.813	0	0	0	0	29 70 00 000
	(iii) Infocomm Enterprises Private Limited	1	3 60 00 000	0	0	3 60 00 000	0.563	3 60 00 000	0.563	0	0	0	0	3 60 00 000
	Sub-Total (B)(3)		33 30 00 000	0	0	33 30 00 000	5.356	33 30 00 000	5.356	0	0	0	0	33 30 00 000
	Total Public Shareholding (B)(1)+(B)(2)+(B)(3)		33 30 00 000	0	0	33 30 00 000	5.346	33 30 00 000	5.346	0	0	0	0	33 30 00 000

Details of the shareholders acting as persons in Concert including their Shareholding (No. and %): Nil
 Details of Shares which remain unclaimed may be given here along with details such as number of shareholders, outstanding shares held in dematerialized suspense account, voting rights which are frozen etc.: Nil

Note:
 (1) PAN would not be displayed on website of Stock Exchange(s).
 (2) The above figures would be disclosed along with the name of following persons: Institutions/Non Institutions holding more than 1% of total number of shares.
 (3) W.F.F. the information pertaining to Depository Receipts, the same may be disclosed in the respective columns to the extent information available and the balance to be disclosed as held by custodian.



For Reliance Retail Ventures Limited

K. Siddhar
 Company Secretary (CIS: 4516)

RELANCE RETAIL VENTURES LIMITED

Table IV - Statement showing shareholding pattern of the Non Promoter- Non Public shareholder

(C)	Category & Name of the Shareholders (A)	No. of shareholder (B)	No. of fully paid up equity shares held (D)	No. of Partly paid-up equity shares held (E)	No. of underlying Depository Receipts (V)	Total nos. shares held (D)+(E)+(V)	Shareholding % calculated as per SCRR, 1957 As a % of (A+B+C2)(VI)	Number of Voting Rights held in each class of securities (X)			No. of Shares Underlying Outstanding convertible securities (including Warrants) (X)	Shareholding, as a % assuming full conversion of convertible securities after a percentage of 10% (X)/(A+B+C2) (A-B-C2)	Number of Locked in shares (Z)	Number of Shares pledged or otherwise restricted (Z)	Number of equity shares held in dematerialised form (Z)
								Class X	Class Y	Total					
(1)	Outsider/DR holder	0	0	0	0	0	0	0	0	0	0	0	0	0	0
(2)	Name of DR holder (if available) Employee Benefit Trust (under SEBI (Share based Employee Benefit) Regulations, 2014)	0	0	0	0	0	0	0	0	0	0	0	0	0	0
(3)	Name (if any)	0	0	0	0	0	0	0	0	0	0	0	0	0	0
	Total Non-Promoter- Non Public Shareholding (C)+(E)+(Z)	0	0	0	0	0	0	0	0	0	0	0	0	0	0

Notes:

- (1) PAN would not be displayed on website of Stock Exchanges.
- (2) The above format needs to disclose name of all bodies holding more than 1% of total number of shares.
- (3) W.r.t. the information pertaining to Depository Receipts, the same may be disclosed in the respective columns to the extent information available.

For Relance Retail Ventures Limited



K. Bishar
Company Secretary (FCS-4316)

RELIANCE RETAIL VENTURES LIMITED

Table V- Statement showing details of significant beneficial owners (SBOs)

Sr. No	Details of the Significant Beneficial Owner(SBO) (I)		Details of the registered owner (II)			Details of holding/ exercise of right of the SBO in the reporting company, whether direct or indirect: (III)				Date of creation / acquisition of significant beneficial interest# (IV)		
	Name	PAN / Passport No. in case of a foreign national	Nationality	Name	PAN /Passport No.in case of a foreign national	Nationality	Shares (%)	Voting rights (%)	Rights on distributable (%) Dividend or any other Distribution		Exercise of control	Exercise of significant Influence
1	Reliance Industries Limited		Indian	Reliance Industries Limited \$		Indian	94.604	94.604	94.604	N.A.	N.A.	24-04-2007

\$ - Includes 4 nominee shareholders holding 1 equity share each on behalf of Reliance Industries Limited

* In case the nature of the holding/ exercise of the right of a SBO falls under multiple categories specified under (a) to (e) under Column III, multiple rows for the same SBO shall be inserted accordingly for each of the categories.

This column shall have the details as specified by the listed entity under Form No. BEN-2 as submitted to the Registrar.

N.A. - Not applicable

Note: Reliance Retail Ventures Limited has reported name of its holding company, i.e Reliance Industries Limited, in Form BEN - 2 as per the provisions of Section 90 of the Companies Act, 2013 read with the Companies Significant Beneficial Owners Rules, 2018. Accordingly, name of Reliance Industries Limited is disclosed above in the column "Details of Significant Beneficial Owner"

For Reliance Retail Ventures Limited



K. Sridhar
Company Secretary (FCS: 4316)

RELIANCE RETAIL AND FASHION LIFESTYLE LIMITED (PRE-SCHEME - WITHOUT PAN)

(There will be no change in the shareholding pattern of Reliance Retail and Fashion Lifestyle Limited pursuant to the Scheme, since no shares are being issued by Reliance Retail and Fashion Lifestyle Limited under the Composite Scheme of Arrangement. Hence, the pre and post Scheme shareholding pattern of Reliance Retail and Fashion Lifestyle Limited will remain the same)

Format of holding of specified securities

Name of Listed Entity:		Reliance Retail and Fashion Lifestyle Limited (Unlisted company)
1	Name of Listed Entity:	
2	Scrip Code/Name of Scrip/Class of Security	EQUITY SHARES (Unlisted)
3	Share Holding Pattern Filed under : Reg 31(1)(a) / Reg 31(1)(b) / Reg 31(1)(c)	This is pre-scheme shareholding pattern filed as per the requirements of Stock Exchanges prescribed in accordance with SEBI Circular dated March 10, 2017 relating to Schemes of Arrangement by Listed entities. This shareholding pattern is based on the shareholding data as on September 7, 2020
	a. If under 31(1)(b) then indicate the report for the quarter ending	
	b. If under 31(1)(c) then indicate the date of allotment / extinguishment	

Particulars	Yes	No
1 Whether the Listed Entity has issued any partly paid up shares?		✓
2 Whether the Listed Entity has issued any Convertible Securities or Warrants?		✓
3 Whether the Listed Entity has any shares against which depository receipts are		✓
4 Whether the Listed Entity has any shares in locked-in?		✓
5 Whether any shares held by promoters are pledge or otherwise encumbered?		✓
6 Whether the Listed Entity has issued any Differential Voting Rights?		✓
7 Whether the listed entity has any significant beneficial owner?	✓	

For Reliance Retail and Fashion Lifestyle Limited

Dinesh Thapar

Dinesh Thapar
Director (DIN: 05289401)



RELIANCE RETAIL AND FASHION LIFESTYLE LIMITED
Table I - Summary Statement holding of specified securities

Category (I)	Category of shareholder (II)	Nos. of shareholders (III)	No. of fully paid up equity shares held (IV)	No. of Partly paid-up equity shares held (V)	No. of shares underlying Depository Receipts (VI)	Total nos. shares held (VII) = (IV)+(V)+(VI)	Shareholding as a % of total no. of shares (calculated as per SCRR, 1957) (VIII) As a % of (A+B+C2)	Number of Voting Rights held in each class of securities (IX)			Shareholding, as a % assuming full conversion of convertible securities (as a percentage of diluted share capital) (X) As a % of (A1+B+C2)	Number of Locked in shares (XII)		Number of Shares pledged or otherwise encumbered (XIII)	Number of equity shares held in dematerialized form (XIV)		
								Number of Voting		Total		No. (a)	As a % of total Shares held (b)			No. (c)	As a % of total Shares held (d)
								Class X (Equity)	Class Y								
(A)	Promoter & Promoter Group	7*	10,000	0	0	10,000	100.00	10,000	0	10,000	100.00	0	0	0	0		
(B)	Public	0	0	0	0	0	0.00	0	0	0	0.00	0	0	0	0		
(C)	Non Promoter-Non Public	0	0	0	0	0	0.00	0	0	0	0.00	0	0	0	0		
(C1)	Shares underlying DFIs	0	0	0	0	0	0.00	0	0	0	0.00	0	0	0	0		
(C2)	Shares held by Employee Trusts	0	0	0	0	0	0.00	0	0	0	0.00	0	0	0	0		
	Total	7*	10,000	0	0	10,000	100.00	10,000	0	10,000	100.00	0	0	0	0		

* - Includes 6 nominee shareholder's holding 1 equity share each on behalf of Reliance Retail Ventures Limited

For Reliance Retail and Fashion Lifestyle Limited

[Signature]

Director (DIN: 02265411)



RELANCE RETAIL AND FASHION LIFESTYLE LIMITED
Table III - Statement showing shareholding pattern of the Public shareholder

(B)	Category & Name of the shareholder (A)	Nos. of shareholder (B)	No. of fully paid up equity shares held (V)	No. of equity shares held (VI)	No. of shares underlying Depository Receipts (VII)	Total nos. shares held (VIII) = (V)+(VI)+(VII)	Sharehold- ing % calculated as % of (A+B+C2) (VIII)	Number of Voting Rights in each class of securities (IX)			No. of Shares Underlying convertible securities (excluding Warrants) (X)	Shareholding as a % convertible securities (as a percentage of (X)+(Y)+(Z) as a % of (A+B+C2)	Number of Locked in shares (XI)	No. (Not applicable) (a)	Number of Shares pledged for offshore borrowings (XII)	Number of Shares held in dematerialized form (XIII)
								Class (X)	Class Y (X)	Total (X)						
1)	Institutions															
	(a) Mutual Funds/UTI	0	0	0	0	0	0	0	0	0	0	0	0	0	0	0
	(b) Venture Capital Funds	0	0	0	0	0	0	0	0	0	0	0	0	0	0	0
	(c) Alternate Investment Funds	0	0	0	0	0	0	0	0	0	0	0	0	0	0	0
	(d) Foreign Venture Capital Investors	0	0	0	0	0	0	0	0	0	0	0	0	0	0	0
	(e) Foreign Portfolio Investors	0	0	0	0	0	0	0	0	0	0	0	0	0	0	0
	(f) Financial Institutions/Banks	0	0	0	0	0	0	0	0	0	0	0	0	0	0	0
	(g) Insurance Companies	0	0	0	0	0	0	0	0	0	0	0	0	0	0	0
	(h) Provident Funds/Pension Funds	0	0	0	0	0	0	0	0	0	0	0	0	0	0	0
	(i) Any Other Institution	0	0	0	0	0	0	0	0	0	0	0	0	0	0	0
	Sub-Total (B)(1)	0	0	0	0	0	0	0	0	0	0	0	0	0	0	0
2)	Central Government/ State Government(s)/ President of India	0	0	0	0	0	0.00	0	0	0.00	0	0	0	0	0	0
	Sub-Total (B)(2)	0	0	0	0	0	0.00	0	0	0.00	0	0	0	0	0	0
3)	Non-institutions															
	(a) Individuals - i) Individual shareholders holding nominal share capital up to Rs. 2 lakhs. ii) Individual shareholders holding nominal share capital in excess of Rs. 2 lakhs.	0	0	0	0	0	0	0	0	0	0	0	0	0	0	0
	(b) NRFCs registered with RBI	0	0	0	0	0	0	0	0	0	0	0	0	0	0	0
	(c) Employee Trusts	0	0	0	0	0	0	0	0	0	0	0	0	0	0	0
	(d) Overseas Depositories (holding DRs) (including Spres)	0	0	0	0	0	0	0	0	0	0	0	0	0	0	0
	(e) Any Other (specify)	0	0	0	0	0	0	0	0	0	0	0	0	0	0	0
	Sub-Total (B)(3)	0	0	0	0	0	0	0	0	0	0	0	0	0	0	0
	Total Public Shareholding (B) = (B)(1)+(B)(2)+(B)(3)	0	0	0	0	0	0	0	0	0	0	0	0	0	0	0

Details of the shareholders acting as persons in Concert including their Shareholding (No. and %): Nil
 Details of Shares which remain unclaimed may be given here along with details such as number of shareholders, outstanding shares held in demat/unclaimed suspense account, voting rights which are frozen etc.: Nil

Note:
 (1) PAN would not be disclosed on website of Stock Exchange(s).
 (2) The above format needs to be disclosed along with the name of following persons: Institutions/Non Institutions holding more than 1% of total number of shares.
 (3) W.r.t. the information pertaining to Depository Receipts, the same may be disclosed in the respective columns to the extent information available and the balance to be disclosed as held by custodian.



For & For Reliance Retail and Fashion Lifestyle Limited
 Direct Director (DIN: 02356401)

RELANCE RETAIL AND FASHION LIFESTYLE LIMITED

Table IV - Statement showing shareholding pattern of the Non Promoter- Non Public shareholder

(C)	Category & Name of the shareholders (B)	Nos. of shareholders (A)	No. of fully paid up equity shares held (1)	No. of Partly paid-up equity shares held (2)	No. of unissued Depository Receipts (3)	Total nos. shares held (1)+(2)+(3)	Shareholding % calculated as per SCRR, 1957 (A+B+C)/(A+B+C+D)	Number of Voting Rights held in each class of securities (D)		Shareholding, as a % of voting rights (E)/(A+B+C+D)	Number of Locked in Shares (%) (F)	Number of Shares pledged or otherwise encumbered (G)	Number of shares held in dematerialized form (H)
								Class X	Class Y				
(1)	Guarantor/Holder Name of DR Holder (if available)	0	0	0	0	0	0	0	0	0	0	0	0
(2)	Employee Benefit Trust (under SEBI (Employees Benefit) Regulations, 2014)	0	0	0	0	0	0	0	0	0	0	0	0
(4)	Name (etc...)	0	0	0	0	0	0	0	0	0	0	0	0
	Total Non-Promoter-Non Public Shareholding (C)-(1)-(2)-(4)	0	0	0	0	0	0	0	0	0	0	0	0

Note

- (1) PAN would not be disclosed on website of Stock Exchange(s).
- (2) The above format needs to disclose names of all holders holding more than 1% of total number of shares.
- (3) W.E.T. the information pertaining to Depository Receipts, the same may be disclosed in the relevant column to the extent information available.

For Relance Retail and Fashion Lifestyle Limited



Director (DR) (02284/01)

RELIANCE RETAIL AND FASHION LIFESTYLE LIMITED

Table V- Statement showing details of significant beneficial owners (SBOs)

Sr. No	Details of the Significant Beneficial Owner(SBO) (I)		Details of the registered owner (II)		Details of holding/ exercise of right of the SBO in the reporting company, whether direct or indirect: (III)					Date of creation / acquisition of significant beneficial interest# (IV)		
	Name	PAN / Passport No. in case of a foreign national	Nationality	Name	PAN /Passport No.in case of a foreign national	Nationality	Shares (%)	Voting rights (%)	Rights on distributable (%) Dividend or any other Distribution		Exercise of control	Exercise of significant Influence
1	Reliance Retail Ventures Limited		Indian	Reliance Retail Ventures Limited \$		Indian	100.00	100.00	100.00	N.A.	N.A.	11-08-2020

\$ - Includes 5 nominee shareholders holding 1 equity share each on behalf of Reliance Retail Ventures Limited

* In case the nature of the holding/ exercise of the right of a SBO falls under multiple categories specified under (a) to (e) under Column III, multiple rows for the same SBO shall be inserted accordingly for each of the categories.

This column shall have the details as specified by the listed entity under Form No. BEN-2 as submitted to the Registrar.

N.A. - Not applicable

Note: Reliance Retail and Fashion Lifestyle Limited has reported name of its holding company, i.e. Reliance Retail Ventures Limited, in Form BEN - 2 as per the provisions of Section 90 of the Companies Act, 2013 read with the Companies Significant Beneficial Owners Rules, 2018. Accordingly, name of Reliance Retail Ventures Limited is disclosed above in the column "Details of Significant Beneficial Owner"

For Reliance Retail and Fashion Lifestyle Limited

Dinesh Thapar

Dinesh Thapar
Director (DIN: 05288401)

